

COURSE OVERVIEW HE1148(NA3) Certificate in Process Safety Management

Course Title

Certificate in Process Safety Management

Course Date/Venue

Session 1: August 25-29, 2024/TBA Meeting Room, Crowne Plaza Kuwait Al Thuraya City, Kuwait

Session 2: January 19-23, 2025/TBA Meeting Room, Crowne Plaza Kuwait Al Thuraya City, Kuwait



<u>Course Duration/Credits</u> Five days/3.0 CEUs/30 PDHs

Course Reference

HE1148(NA3)

Course Description







This practical and highly-interactive course includes various practical sessions and exercises. Theory learnt will be applied using our state-of-the-art simulators.

Are you staying up to speed with your Process Safety Management (PSM) program? The Occupational Safety and Health Administration (OSHA) created the first PSM requirements in 1992 in response to a series of catastrophic incidents related to highly hazardous chemicals (HHC). These requirements have been updated and expanded several times in the last two decades, and all HHC-related companies should keep a lookout as they operate and expand. To make sure your company is compliant, keep in mind the following 14 elements that OSHA inspectors will look for when they review your PSM program.

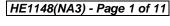
This course is designed to provide participant with a fundamental overview of process safety management. It covers the various analysis and techniques used in process safety management; the pre-startup safety review procedures, PSSR procedures and mechanical integrity; the process safety information, technical data regarding the HHC-related risks, process hazard analysis and consequences of safety failures; and the operating procedures and the potential chemical hazards.



















Further, the course will also discuss the technical data regarding the HHC-related risks, process hazard analysis and consequences of safety failures; the operating procedures and the potential chemical hazards; the proper training and using training management software; the hazards, potential fire, explosion or toxic release hazards; the safety procedures, pre-startup safety reviews and mechanical integrity; and the periodic, documented inspections for pressure vessels, storage tanks, piping systems and ventilation systems.

During this highly interactive course, participants will learn the testing procedures must follow "recognized and generally accepted good engineering practices," according to OSHA; the hot work permit and issue permits to employees and contractors; the standard procedures for managing changes to process chemicals, technology, equipment and procedures; the proper incident investigation, emergency planning and response and emergency plans for handling smaller HHC releases; and the compliance audit, enhancing worker safety and managing PSM in a professional manner.

Course Objectives

Upon the successful completion of this course, each participant will be able to:-

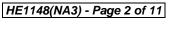
- Apply and gain a fundamental knowledge in process safety management (PSM)
- Discuss the overview of the various analysis and techniques used in process safety management
- Carryout pre-startup safety review safety procedures every time a worksite starts back up and planning and implementation of PSSR procedures
- Discuss mechanical integrity including periodic and documented inspections required for several systems
- Discuss process safety information as well as complete a compilation of written process safety information before conducting any process safety hazard analysis required by the standard
- Access the technical data regarding the HHC-related risks they face on the job
- Carryout process hazard analysis and analyze the consequences of safety failures
- Employ operating procedures and identify the potential chemical hazards following turnarounds and emergency shutdowns
- Apply hot work permit and issue permits to employees and contractors who weld or perform other high-temperature work near covered processes
- Train personnel to post and file permits when necessary
- Perform proper incident investigation, apply emergency planning and response and create emergency plans for handling smaller HHC releases
- Perform employee participation and training especially for those who are carrying out processes involving highly hazardous chemicals and their training shall have been accomplished through a competent source, first-party or otherwise
- Inform employees and contractors regarding hazards in the workplace including the known potential fire, explosion or toxic release hazards related to the contractor's work and the process



















- Carryout standard procedures for managing changes to process chemicals, technology, equipment and procedures
- Consider the technical basis for the change, the impact of the change on worker safety and health, necessary modifications to operating procedures, necessary time period for the change and authorization requirements for the proposed change
- Implement compliance audits, evaluate compliance with the provisions at least every three years to verify that the procedures and practices developed under the standard are adequate and are being followed and retain at least two most recent audit reports
- Enhance worker safety by giving employees the right to know processes that may affect their health and safety
- Manage PSM in a professional manner

Exclusive Smart Training Kit - H-STK®



Participants of this course will receive the exclusive "Haward Smart Training Kit" (H-STK®). The H-STK® consists of a comprehensive set of technical content which includes **electronic version** of the course materials conveniently saved in a Tablet PC.

Who Should Attend

This course provides an overview of all significant aspects and considerations of the fundamentals of process safety management (PSM) for corporate executives, directors, process and operation managers, shift controllers and assistant shift controllers, maintenance and engineering managers, all section heads, HSE managers, supervisors, engineers and officers.

Training Methodology

All our Courses are including Hands-on Practical Sessions using equipment, Stateof-the-Art Simulators, Drawings, Case Studies, Videos and Exercises. The courses include the following training methodologies as a percentage of the total tuition hours:-

30% Lectures

20% Practical Workshops & Work Presentations

30% Hands-on Practical Exercises & Case Studies

20% Simulators (Hardware & Software) & Videos

In an unlikely event, the course instructor may modify the above training methodology before or during the course for technical reasons.

Course Fee

US\$ 5,500 per Delegate + VAT. This rate includes H-STK® (Haward Smart Training Kit), buffet lunch, coffee/tea on arrival, morning & afternoon of each day.

Accommodation

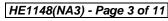
Accommodation is not included in the course fees. However, any accommodation required can be arranged at the time of booking.

















Course Certificate(s)

(1) Internationally recognized Competency Certificates and Plastic Wallet Cards will be issued to participants who completed a minimum of 80% of the total tuition hours and successfully passed the exam at the end of the course. Certificates are valid for 5 years.

Recertification is FOC for a Lifetime.

Sample of Certificates

The following are samples of the certificates that will be awarded to course participants:-





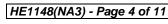






















(2) Official Transcript of Records will be provided to the successful delegates with the equivalent number of ANSI/IACET accredited Continuing Education Units (CEUs) earned during the course.

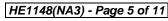






















Course Instructor(s)

This course will be conducted by the following instructor(s). However, we have the right to change the course instructor(s) prior to the course date and inform participants accordingly:



Mr. Raymond Tegman is a Senior HSE Consultant with extensive experience within the Oil & Gas, Petrochemical and Refinery industries. His broad expertise widely covers in the areas of Process Safety Management (PSM), Rigging Safety Rules, Pre-Start-up Safety Reviews, , Safety Precaution & Response Action Plan, Job Safety Analysis (JSA), Behavioural Based Safety (BBS), Machinery & Hydraulic Lifting Equipment,

Handling Hazardous Chemicals, Spill Containment, Fire Protection, Fire Precautions, Incidents & Accidents Reporting, HSEQ Audits & Inspection, HSEQ Environmental Awareness, Waste Management Emergency Planning, Emergency Management, Working at Heights, Root Cause Analysis, HSE Rules & Regulations, Process Hazard Analysis (PHA), Techniques, HAZOP, HSE Risk, HSE Risk Identification, Assessments & Audit, HSE Risk Assessment & Management Concepts, HSE Management Policy & Standards, HSSE Emergency Response & Crisis Management Operations, Confined Space Entry, Quantitative Risk Assessment (QRA), Hazardous Materials & Chemicals Handling Hazard & Risk Assessment, Task Risk Assessment (TRA), Incident Command, Accident & Incident Investigation, Emergency Response Procedures, Fall Protection, Work Permit & First Aid, Lock-out/Tag-out (LOTO), Emergency Response, Construction Supervision, Scaffolding Inspection, HAZCHEM, Manual Material Handling, Road Traffic Supervision, ISO 9001 and OHSAS 18001.

During his career life, Mr. Tegman has gained his practical and field experience through his various significant positions and dedication as the **Operations Manager**, **Safety & Maintenance Manager**, **Safety Manager**, **Road/Traffic Supervisor**, **Assessor/Moderator**, **Safety Consultant**, **Safety Advisor**, **Safety Officer** and **Liaison Officer** from Zero Harm, SHRA Training & Services (Health & Safety), Road Crete, Balwin Property Development, DEME International, Gladstone Australia, Godavari Gas Pipeline and New Castle NCIG.

Course Program

The following program is planned for this course. However, the course instructor(s) may modify this program before or during the course for technical reasons with no prior notice to participants. Nevertheless, the course objectives will always be met:

Day 1

0730 - 0800	Registration & Coffee
0800 - 0815	Welcome & Introduction
0815 - 0830	PRE-TEST
0830 - 1000	Introduction to PSM What is PSM ● OSHA PSM Requirements ● Highly Hazardous Chemicals (HHC) ● The 14 Elements of PSM
1000 – 1015	Break



















1015 - 1130	Pre-startup Safety Review (PSSR)
	Reviewing Safety Procedures Every Time a Worksite Starts Back Up • Pre-Startup
	Safety Reviews for Both New & Modified Facilities
1130 – 1230	Pre-startup Safety Review (PSSR) (cont'd)
	Identify the Planning & Implementation of PSSR Procedures • Determine the
	PSSR Requirements & Tools Used for Hazardous Sites, Plants & Other Facilities
	within the O&G Industry
1230 - 1245	Break
1245 – 1420	Pre-startup Safety Review (PSSR) (cont'd)
	Analyze Incident/Change Scenarios, Linkages of PSSR Elements, PSSR
	Requirements, Checklists, Measures/KPIs & Diagnose Problems or Results Using
	Case Studies
1420 - 1430	Recap
1430	Lunch & End of Day One

Day 2

Day Z	
0730 – 1000	Mechanical Integrity
	Periodic, Documented Inspections are Required for Several Systems, including
	Pressure Vessels, Storage Tanks, Piping Systems, Ventilation Systems
1000 - 1015	Break
1015 – 1130	Process Safety Information
	Completing a Compilation of Written Process Safety Information before
	Conducting Any Process Safety Hazard Analysis Required by the Standard
1130 – 1230	Process Safety Information (cont'd)
	Accessing & Understanding the Technical Data Regarding the HHC-related Risks
1230 - 1245	Break
1245 – 1420	Process Hazard Analysis
	Analyzing the Consequences of Safety Failures
1420 - 1430	Recap
1430	Lunch & End of Day Two

Day 3

0730 – 1000	Operating Procedures
	Potential Chemical Hazards Following Turnarounds & Emergency Shutdowns
1000 - 1015	Break
1015 - 1130	Hot Work Permit
	Issuing Permits to Employees & Contractors Who Weld or Perform Other High-
	Temperature Work Near Covered Processes
1130 – 1230	Hot Work Permit (cont'd)
	Train Personnel to Post & File these Permits When Necessary
1230 – 1245	Break
1245 – 1420	Incident Investigation
	Investigations for All Incidents that Result in – or could have Resulted in – a
	Catastrophic Highly Hazardous Chemical Release • Potential HHC-Related
	Scenario
1420 - 1430	Recap
1430	Lunch & End of Day Three

















Day 4

	Emergency Planning & Response
0730 – 1000	Minor Chemical Releases can Lead to Major Incidents • Create Emergency Plans
	for Handling Smaller HHC Releases
1000 - 1015	Break
	Employee Participation & Training
1015 - 1130	Involvement of Employees in Every Aspect of the PSM Programs at their
	Respective Worksites • PSM-related Issues
1130 – 1230	Employee Participation & Training (cont'd)
	Creating Formal Plans • Workers Who Carry Out Processes Involving Highly
	Hazardous Chemicals Need to be Well-Trained, and their Training should have
	been Accomplished Through a Competent Source, First-Party or Otherwise
1230 - 1245	Break
	Contractors
1245 - 1420	Hazards in the Workplace • Potential Fire, Explosion or Toxic Release Hazards
	Related to the Contractor's Work and the Process
1420 – 1430	Recap
1430	Lunch & End of Day Four

Day 5

Day 5	
0730 – 1000	Management of Change Standard Procedures for Managing Changes to Process Chemicals, Technology, Equipment & Procedures
1000 - 1015	Break
1015 – 1200	Management of Change (cont'd) Each Change Requires the Following Considerations: The Technical Basis for the Change, The Impact of the Change on Worker Safety and Health, Necessary Modifications to Operating Procedures, The Necessary Time Period for the Change, Authorization Requirements for the Proposed Change
1200 - 1215	Break
1215 – 1230	Compliance Audits Employers Shall Certify that they have Evaluated Compliance with the Provisions of this Section at least Every Three Years to Verify that the Procedures and Practices Developed Under the Standard are Adequate & are being Followed • Retain at least Two Most Recent Audit Reports
1230 - 1300	Trade Secrets The Right to Know Processes that may Affect Employees Health and Safety Manage PSM
1300 - 1315	Course Conclusion
1315 – 1415	COMPETENCY EXAM
1415 – 1430	Presentation of Course Certificates
1430	Lunch & End of Course




















Simulators (Hands-on Practical Sessions)

Practical sessions will be organized during the course for delegates to practice the theory learnt. Delegates will be provided with an opportunity to carryout various exercises using one of our state-of-the-art "BlackBox Simulator"; "Chemical Compatibility 1.1 Simulator", "Chemical Safety Database Simulator", and "CAMEO Chemicals Suite Simulator".

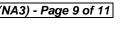








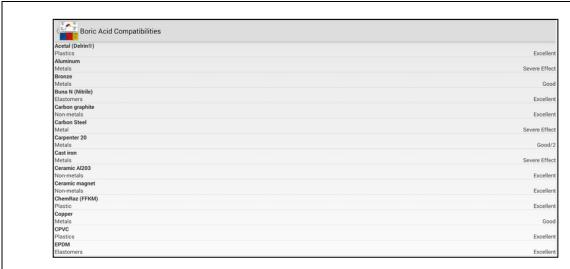

















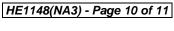
Chemical Safety Database Simulator




















CAMEO Chemicals Suite Simulator

Course Coordinator

Mari Nakintu, Tel: +971 2 30 91 714, Email: mari1@haward.org















