

COURSE OVERVIEW ME0600-4D

ASME B31.1 Power Piping Design, Analysis and Fabrication

Course Title

ASME B31.1 Power Piping Design, Analysis and Fabrication

Course Date/Venue

October 07-10, 2024/Boardroom, Warwick Hotel Doha, Doha, Qatar

Course Reference

ME0600-4D

Course Duration/Credits

Four days/2.4 CEUs/24 PDHs

Course Description



This practical and highly-interactive course includes various practical sessions and exercises. Theory learnt will be applied using our state-of-theart simulators.



Worldwide competitiveness is forcing the need to construct more effective piping systems, possible only if existing piping codes and standards are understood and the intentions realized. This course brings you up to the minute on current Power Piping Code requirements and provides insight into how these requirements have evolved and what future changes in the Code may be expected.



The course explores the background, rules and trends in piping design, analysis, and fabrication, and the vital elements of power, industrial and institutional plant construction and maintenance – within the context of meeting the requirements and intent of ASME B31.1 and its appendices.

During this interactive course, participants will learn the principal failure modes of piping components and where to look for such failures; the differences between pressure component design and structural design; the layout and simplified analysis techniques; how to qualify nonstandard fittings and joints; the stress intensification factors; the common and less common welding processes, advantages and disadvantages; the fabrication and examination rules and their bases; and the various code for operation and maintenance.





















Course Objectives

Upon the successful completion of this course, each participant will be able to:-

- Apply and gain an in-depth knowledge on ASME B31.1 power piping design, analysis and fabrication
- Identify code intentionally simplified and how to deal with special and complex piping problems
- Discuss the principal failure modes of piping components and where to look for such failures
- Describe the differences between pressure component design and structural design
- Layout and simplified analysis techniques
- Determine how to qualify nonstandard fittings and joints
- Develop stress intensification factors
- Recognize common and less common welding processes, advantages and disadvantages
- Distinguish fabrication and examination rules and their bases
- Employ various code for operation and maintenance

Exclusive Smart Training Kit - H-STK®



Participants of this course will receive the exclusive "Haward Smart Training Kit" (H-STK®). The H-STK® consists of a comprehensive set of technical content which includes electronic version of the course materials conveniently saved in a Tablet PC.

Who Should Attend

This course provides an overview of all significant aspects and considerations of ASME B31.1 power piping design, analysis and fabrication for engineering entering the piping design and analysis field, practicing piping engineers requiring background on Code compliance and trends in piping design, analysis and fabrication, piping fabricators and suppliers wishing to understand the relationship of fabrication and manufacture to the design and construction of piping systems and QA/QC personnel

Course Fee

US\$ 5,000 per Delegate. This rate includes H-STK® (Haward Smart Training Kit), buffet lunch, coffee/tea on arrival, morning & afternoon of each day.

Accommodation

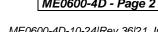
Accommodation is not included in the course fees. However, any accommodation required can be arranged at the time of booking.

















Course Certificate(s)

Internationally recognized certificates will be issued to all participants of the course who completed a minimum of 80% of the total tuition hours.

Certificate Accreditations

Certificates are accredited by the following international accreditation organizations: -

The International Accreditors for Continuing Education and Training (IACET - USA)

Haward Technology is an Authorized Training Provider by the International Accreditors for Continuing Education and Training (IACET), 2201 Cooperative Way, Suite 600, Herndon, VA 20171, USA. In obtaining this authority, Haward Technology has demonstrated that it complies with the ANSI/IACET 2018-1 Standard which is widely recognized as the standard of good practice internationally. As a result of our Authorized Provider membership status, Haward Technology is authorized to offer IACET CEUs for its programs that qualify under the ANSI/IACET 2018-1 Standard.

Haward Technology's courses meet the professional certification and continuing education requirements for participants seeking Continuing Education Units (CEUs) in accordance with the rules & regulations of the International Accreditors for Continuing Education & Training (IACET). IACET is an international authority that evaluates programs according to strict, research-based criteria and guidelines. The CEU is an internationally accepted uniform unit of measurement in qualified courses of continuing education.

Haward Technology Middle East will award 2.4 CEUs (Continuing Education Units) or 24 PDHs (Professional Development Hours) for participants who completed the total tuition hours of this program. One CEU is equivalent to ten Professional Development Hours (PDHs) or ten contact hours of the participation in and completion of Haward Technology programs. A permanent record of a participant's involvement and awarding of CEU will be maintained by Haward Technology. Haward Technology will provide a copy of the participant's CEU and PDH Transcript of Records upon request.



British Accreditation Council (BAC)

Haward Technology is accredited by the British Accreditation Council for Independent Further and Higher Education as an International Centre. BAC is the British accrediting body responsible for setting standards within independent further and higher education sector in the UK and overseas. As a BAC-accredited international centre, Haward Technology meets all of the international higher education criteria and standards set by BAC.

Training Methodology

All our Courses are including Hands-on Practical Sessions using equipment, State-ofthe-Art Simulators, Drawings, Case Studies, Videos and Exercises. The courses include the following training methodologies as a percentage of the total tuition hours:-

30% Lectures

20% **Practical Workshops & Work Presentations**

30% Hands-on Practical Exercises & Case Studies

Simulators (Hardware & Software) & Videos 20%

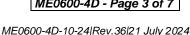
In an unlikely event, the course instructor may modify the above training methodology before or during the course for technical reasons.

















Course Instructor(s)

This course will be conducted by the following instructor(s). However, we have the right to change the course instructor(s) prior to the course date and inform participants accordingly:



Mr. Steve Magalios, CEng, PGDip (on-going), MSc, BSc, is a Welding & Pipeline Engineer with almost 40 years of extensive On-shore/Offshore experience in the Oil & Gas, Construction, Refinery and Petrochemical industries. His expertise widely covers in the areas of Pipeline Hot Tapping, Hot Tapping Equipment, Hot Tapping Operation, Welding Engineering, Fabrication & Inspection, Welding Techniques, Practical Welding Technology, Welding Inspection, Welding & Machine Shop, Welding & Machineg, Welding Types & Applications, Welding Safety, Welding Defects Analysis, TIG & Arc Welding, Shielded Metal Arc Welding, Gas Tungsten & Gas Metal

Arc Welding, Welding Procedure Specifications & Qualifications (WPS & WPQ), Aluminium Welding, Safe Welding, International Welding Codes, Welding Procedure Specifications, Welding & Brazing, Welder Performance Qualification, Pipeline Operation & Maintenance, Pipeline Systems, Pipeline Design & Construction, Pipeline Repair Methods, Pipeline Engineering, Pipeline Integrity Management System (PIMS), Pipeline Pigging, Piping & Pipe Support Systems, Piping Systems & Process Equipment, Piping System Repair & Maintenance and Piping Integrity Management. Further, he is also well-versed in Computer Aided Design (CAD), Building & Road Design Skills, Civil Engineering Design, Structural Reliability Engineering, Road Construction & Maintenance, Concrete Structures & Building Rehabilitation, Reinforced Concrete Structures Protection, Geosynthetics & Ground Improvement Methods, Blueprint Reading & Interpretation, Blue Print Documentation, Mechanical Drawings, P&ID, Flow Diagram Symbols, Land Surveying & Property Evaluation, Cartographic Representation, Soil Classification, Cadastral Surveying & Boundary Definition, Project Engineering & Design, Construction Management, Project Planning & Execution, Site Management, Site Supervision, Effective Resource Management, Project Evaluation, FEED Management, EPC Projects Design, Project Completion & Workover, AutoCAD, STAAD-PRO, GIS, ArcInfo, ArcView, Autodesk Map and various programming languages such as FORTRAN, BASIC and AUTOLISP. Currently, he is the Chartered Professional Surveyor Engineer & Urban-Regional Planner wherein he is deeply involved in providing exact data, measurements and determining properly boundaries. He is also responsible in preparing and maintaining sketches, maps, reports and legal description of surveys.

During his career, Mr. Magalios has gained his expertise and thorough practical experience through challenging positions such as a **Project Site Construction Manager**, **Supervision Head/Construction Manager**, **Construction Site Manager**, **Project Manager**, **Deputy PMS Manager**, **Head of the Public Project Inspection Field Team**, **Technical Consultant**, **Senior Consultant**, **Consultant/Lecturer**, **Construction Team Leader**, **Lead Pipeline Engineer**, **Project Construction Lead Supervising Engineer**, **Lead Site Engineer**, **Senior Site Engineer Lead Engineer**, **Senior Site Engineer**, **R.O.W. Coordinator**, **Site Representative**, **Supervision Head**, **Contractor**, Client Site Representative and Acting Client Site Representative for international Companies such as the Public Gas Corporation, Penspen International Limited, Eptista Servicios de Ingeneria S.I., J/V ILF Pantec TH. Papaioannou & Co. – Emenergy Engineering, J/V Karaylannis S.A. – Intracom Constructions S.A., Ergaz Ltd., Alkyonis 7, Palaeo Faliro, Piraeus, Elpet Valkaniki S.A., Asprofos S.A., J/V Depa S.A. just to name a few.

Mr. Magalios is a Registered Chartered Engineer and has Master and Bachelor degrees in Surveying Engineering from the University of New Brunswick, Canada and the National Technical University of Athens, Greece, respectively. Further, he is currently enrolled for Postgraduate in Quality Assurance from the Hellenic Open University, Greece. He has further obtained a Level 4B Certificates in Project Management from the National & Kapodistrian University of Athens, Greece and Environmental Auditing from the Environmental Auditors Registration Association (EARA). Moreover, he is a Certified Instructor/Trainer, a Chartered Engineer of Technical Chamber of Greece and has delivered numerous trainings, workshops, seminars, courses and conferences internationally.

















Course Program

The following program is planned for this seminar. However, the seminar director(s) may modify this program before or during the seminar for technical reasons with no prior notice to participants. Nevertheless, the seminar objectives will be always met:

Day 1. Monday, 07th of October 2024

Day 1:	Monday, U7" of October 2024
0730 - 0800	Registration & Coffee
0800 - 0815	Welcome & Introduction
0815 - 0830	PRE-TEST
0830 - 0900	Introduction
0900 - 0930	Section I Piping History • Code Philosophy • General Requirements • Organization
0930 - 0945	Break
0945 – 1100	Section II ASME B31.1 Operations and Scope • Scope Philosophy • Piping Design Criteria
1100 - 1230	Section III Failure Modes • Stress Categories-Sustained (Primary) Stresses • Cyclic (Secondary) Stress Ranges • Basis of Allowable Stresses Acceptance Criteria
1230 - 1245	Break
1245 – 1330	Section IV Piping Design Conditions • Normal Design Loads • Consideration for Unusual Loads • Load Categorization
1330 – 1420	Workshop (1) Problem Set
1420 – 1430	Recap Using this Course Overview, the Instructor(s) will Brief Participants about the Topics that were Discussed Today and Advise Them of the Topics to be Discussed Tomorrow
1430	Lunch & End of Day One

Day 2: Tuesday, 08th of October 2024

Duy L.	racoday, oo or ootober zoz+
0730 - 0830	Workshop (1)
	Review
0830 - 0930	Section V
	Piping Design Criteria • Allowable Stresses • Stress Ranges • Cyclic Stress
	Ranges • Variations from Normal Operation System (External Load) Design:
	Weight • Occasional Load Stress
0930 -0945	Break
0945 – 1100	Section VI
	Pressure Design of Straight Pipe • Determining Wall Thickness • Joint
	Efficiency Factors and Manufacturing Quality Factors
1100 – 1230	Section VII
	Component (Pressure) Design: Pressure-Temperature Ratings and Schedule or
	Weight Designations Determining Wall Thickness • Joint Efficiency Factors
	and Manufacturing Quality Factors
1230 - 1245	Break



















1230 - 1245	Break
1245 – 1330	Workshop (2)
	Problem Set
1330 - 1420	Workshop (2)
	Review
1420 - 1430	Recap
1430	Lunch & End of Day Two

Dav 3: Wednesday, 09th of October 2024

Day 3:	Wednesday, 09" of October 2024
0730 - 0830	Section VII (cont'd) Bends and Elbows • Area Replacement Rules for Branch Connections • Qualification of Standard and Non-Standard Components • Expansion Joints
0830 - 0930	Section VIII Guarding Against Piping Collapse • System (External Load) Design: Weight • Occasional Loads (Earthquake and Wind) • Consideration of Dynamic Loads • Special Piping Systems: Boiler External Piping • Pressure Relief Piping • Instrument Piping
0930 -0945	Break
0945 – 1045	Section IX Flexibility Analysis • Fatigue Considerations • Stress Intensification Factors and Stress Indices • Combinations of Loads • Flexibility Analysis
1045 - 1230	Workshop (3) Problem Set
1230 - 1245	Break
1245 - 1330	Workshop (3) Review
1330 – 1420	Section X Cold Spring
1420 – 1430	Recap Using this Course Overview, the Instructor(s) will Brief Participants about the Topics that were Discussed Today and Advise Them of the Topics to be Discussed Tomorrow
1430	Lunch & End of Day Three

Dav 4: Wednesday, 10th of October 2024

Day 7.	Wednesday, 10 of October 2024
0730 - 0830	Section XI
	Stress Intensification Factors and Stress Indices
0830 - 0930	Workshop (4)
	Problem Set
0930 - 0945	Break
0945 - 1130	Workshop (4)
	Review
1130 – 1230	Section XII
	Simplified Analysis Methods • Layout Techniques • Equipment and Piping
	Layouts
1230 - 1245	Break















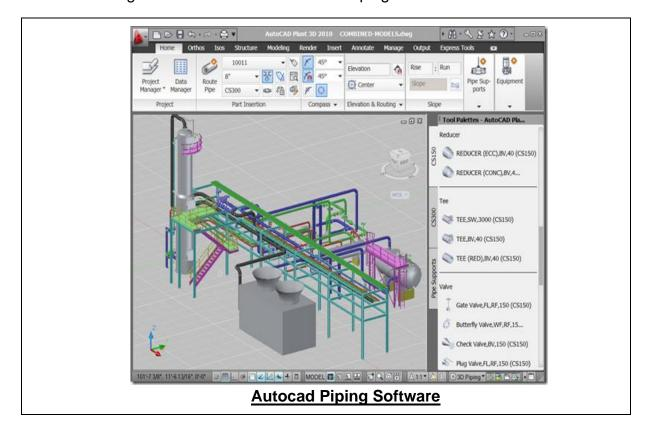




1245 - 1330	Section XIII
	Pipe Support Design ● Allowable Stresses ● Hanger Design
1330 – 1400	Section XIV
	Requirements for Specific Piping Systems • Boiler External Piping (BEP) •
	Non Boiler External Piping • Instrument • Control and Sample Piping
1400 - 1420	Workshop (5)
	Problem Set
1345 – 1400	Course Conclusion
	Using this Course Overview, the Instructor(s) will Brief Participants about the
	Course Topics that were Covered During the Course
1400 - 1415	POST-TEST
1415 - 1430	Presentation of Certificates
1430	Lunch & End of Seminar

Simulator (Hands-on Practical Sessions)

Practical sessions will be organized during the course for delegates to practice the theory learnt. Delegates will be provided with an opportunity to carryout various exercises using our state-of-the-art "Autocad Piping Software" Simulator.



Course Coordinator

Jaryl Castillo, Tel: +974 4423 1327, Email: jaryl@haward.org















