

COURSE OVERVIEW PM0422 Value Engineering Value Methodology Fundamentals 1 (VMF 1) Value Methodology Associate (VMA)

(SAVE-VMA Exam Preparation Training)

Course Title

Value Engineering: Value Methodology Fundamentals 1 (VMF 1): Value Methodology Associate (VMA) (SAVE-VMA Exam Preparation Training)

CEUS

Course Reference

PM0422

Course Duration/Credits Five days/3.2 CEUs/32 PDHs

Course Date/Venue



Session(s)	Date	Venue
1	July 14-18, 2024	Club B Meeting Room, Ramada Plaza by Wyndham Istanbul City Center, Istanbul, Turkey
2	October 14-18, 2024	Fujairah Meeting Room, Grand Millennium Al Wahda Hotel, Abu Dhabi, UAE
3	December 15 -19, 2024	Boardroom 1, Elite Byblos Hotel Al Barsha, Sheikh Zayed Road, Dubai, UAE

Course Description







This practical and highly-interactive course includes various practical sessions and exercises. Theory learnt will be applied using "MS-Excel" applications.

Value Methodology Associate (VMA) is a recognition designed for individuals who are new to the Value Methodology field and have received basic Value Methodology training. This entry level certification is encouraged for those desiring to have on-going involvement in Value Management.

This course is designed to provide participants with a detailed and up-to-date overview of Value Methodology Fundamentals 1 (VMF 1). It covers the value analysis, value engineering or value management; the value methodology and historical milestones; how value analysis methods spread globally and evolved; the certification within SAVE International and what constitutes a value study; the value index, sources and possible reasons for poor value; the SAVE International standards of conduct and key data required (cost, process, risk); the potential value improvement opportunities based on available information; and the function analysis, random list of functions, random function identification worksheet and fast diagram.




















During this interactive course, participants will learn the common terms in the use of a financial analysis and life cycle costing; the time value of money and the purpose and procedures of each phase of the VM job plan; the different information gathering techniques, function analysis techniques, creative techniques and evaluation techniques; the different development techniques, recommendations, key features to sell value opportunities and path forward for implementation; and the key value recommendations, organizing information for effective delivery and visual aids and technologies to deliver a presentation.

Course Objectives

Upon the successful completion of the course, each participant will be able to:-

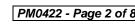
- Prepare for the next SAVE-VMA exam and have enough knowledge and skills to pass such exam in order to get certified as a "Value Methodology Associate (VMA)" from the Society of American Value Engineers (SAVE)
- Explain value analysis, value engineering or value management as well as define the value methodology and historical milestones
- Discuss how value analysis methods spread globally and evolved
- Recognize the certification within SAVE International and what constitutes a value study
- Define value as a basic concept and identify who determines value including the various types of value
- Interpret the value index, establish, understand sources and determine worth and possible reasons for poor value
- Explain the SAVE International standards of conduct and define key data required (cost, process, risk)
- Identify potential value improvement opportunities based on available information
- Transform data and organize/diagram key resources
- Define function analysis, explain the purpose of using function analysis and classify functions
- Discuss the random list of functions, construct a random function identification worksheet and illustrate fast diagram
- Recognize the common terms in the use of a financial analysis including the common terms on life cycle costing as well as interpret the time value of money
- Describe the purpose and procedures of each phase of the VM job plan including how each phase builds on its previous phases
- Carryout different information gathering techniques, function analysis techniques, creative techniques and evaluation techniques
- Employ different development techniques, develop recommendations, identify key features to sell value opportunities and suggest path forward for implementation
- Illustrate key value recommendations, organize information for effective delivery and apply leverage visual aids and technologies to deliver a presentation
- Anticipate and respond to questions, identify key features to sell value opportunities and illustrate path forward for implementation

















PM0422-07-24|Rev.93|23 May 2024



Exclusive Smart Training Kit - H-STK®



Participants of this course will receive the exclusive "Haward Smart Training Kit" (H-STK®). The H-STK® consists of a comprehensive set of technical content which includes electronic version of the course materials, sample video clips of the instructor's actual lectures & practical sessions during the course conveniently saved in a Tablet PC.

Who Should Attend

This course provides an overview of all significant aspects and considerations of value engineering for project managers, project engineers, project coordinators, estimation engineers, cost engineers, project accountants as well as those who are responsible for decision-making in projects, engineering, maintenance and contracts departments.

Exam Eligibility & Structure

Exam Candidates shall have the following minimum prerequisites:-

- Complete an approved Value Methodology Fundamentals 1 (VMF 1) course
- Submit and pay the required application and fee
- Successfully pass the VMA exam

Training Methodology

All our Courses are including **Hands-on Practical Sessions** using equipment, State-of-the-Art Simulators, Drawings, Case Studies, Videos and Exercises. The courses include the following training methodologies as a percentage of the total tuition hours:-

30% Lectures

20% Practical Workshops & Work Presentations

30% Hands-on Practical Exercises & Case Studies

20% Simulators (Hardware & Software) & Videos

In an unlikely event, the course instructor may modify the above training methodology before or during the course for technical reasons.

Training Fee

US\$ 7,500 per Delegate + **VAT**. This rate includes H-STK[®] (Haward Smart Training Kit), buffet lunch, coffee/tea on arrival, morning & afternoon of each day.

Exam Fee

US\$ 250 per Delegate + VAT.

Accommodation

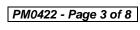
Accommodation is not included in the course fees. However, any accommodation required can be arranged at the time of booking.



















Course Certificate(s)

Internationally recognized certificates will be issued to all participants of the course.

Certificate Accreditations

Certificates are accredited by the following international accreditation organizations: -

International Accreditors for Continuing Education and Training (IACET - USA)

Haward Technology is an Authorized Training Provider by the International Accreditors for Continuing Education and Training (IACET), 2201 Cooperative Way, Suite 600, Herndon, VA 20171, USA. In obtaining this authority, Haward Technology has demonstrated that it complies with the ANSI/IACET 2018-1 Standard which is widely recognized as the standard of good practice internationally. As a result of our Authorized Provider membership status, Haward Technology is authorized to offer IACET CEUs for its programs that qualify under the ANSI/IACET 2018-1 Standard.

Haward Technology's courses meet the professional certification and continuing education requirements for participants seeking Continuing Education Units (CEUs) in accordance with the rules & regulations of the International Accreditors for Continuing Education & Training (IACET). IACET is an international authority that evaluates programs according to strict, research-based criteria and guidelines. The CEU is an internationally accepted uniform unit of measurement in qualified courses of continuing education.

Haward Technology Middle East will award 3.2 CEUs (Continuing Education Units) or 32 PDHs (Professional Development Hours) for participants who completed the total tuition hours of this program. One CEU is equivalent to ten Professional Development Hours (PDHs) or ten contact hours of the participation in and completion of Haward Technology programs. A permanent record of a participant's involvement and awarding of CEU will be maintained by Haward Technology. Haward Technology will provide a copy of the participant's CEU and PDH Transcript of Records upon request.



Haward Technology is accredited by the British Accreditation Council for Independent Further and Higher Education as an International Centre. BAC is the British accrediting body responsible for setting standards within independent further and higher education sector in the UK and overseas. As a BAC-accredited international centre, Haward Technology meets all of the international higher education criteria and standards set by BAC.

Society of American Value Engineers (SAVE)


This Value Engineering – Value Methodology Fundamentals 1 course complies with the SAVE (Society of American Value Engineers) regulation and is designed to certify successful participant as an "Value Methodology Associate (VMA)".



















Course Instructor(s)

This course will be conducted by the following instructor(s). However, we have the right to change the course instructor(s) prior to the course date and inform participants accordingly:



Dr. Marc Pauwels, CVS, TVM, PVM, PhD, MSc, BSc, is the **President** of **Krehl & Partner** in **Germany**, a **Value Management Consultant** company that was founded in 1969 by Hermann Krehl, who is called the "German Father of Value Engineering". Dr. Pauwels got in contact with VA/VE during his studies of **Mechanical Engineering** at the **University of Siegen**. After his studies, he continued his work as PhD student and did research on

"Intercultural Product Development", a combination of intercultural aspects with the methods of VA/VE. In 1999, he joined Krehl & Partner and since 2003 he is one of its Presidents. In parallel to his work, Dr. Pauwels is also engaged honorary as President of the German Value Management Society, where he is responsible for the development of technical guidelines and the annual conference of VA/VE.

Dr. Pauwels is a Certified Value Specialist (CVS), Certified Module 1 Workshop Instructor, a Certified Instructor/Trainer and holds the European Certificates of Professional for Value Management and Trainer for Value Management.

Course Program

The following program is planned for this course. However, the course instructor(s) may modify this program before or during the course for technical reasons with no prior notice to participants. Nevertheless, the course objectives will always be met:

Day 1


Day I	
0730 - 0745	Registration & Coffee
0745 - 0800	Welcome, Introduction & Ice Breaking
0800 - 0815	PRE-TEST
	Value Methodology
	Explain Value Analysis, Value Engineering or Value Management • Define the
0830 - 0930	Value Methodology • Define Historical Milestones • Know How Value Analysis
	Methods Spread Globally and Evolved • Certification within SAVE International
	Understand What Constitutes a Value Study
0930 - 0945	Break
	Value Methodology: The Concept of Value
0945 - 1200	Define Value as a Basic Concept (Functions Divided by Resources) • Who
	Determines Value • Types of Value
1200 - 1300	Lunch
	Value Methodology: The Concept of Value (cont'd)
1300 - 1430	Define the Value Index (Function Cost Divided by Function Worth) • Establish,
	Understand Sources, and Determine Worth • Possible Reasons for Poor Value
1430 – 1445	Break
1445 – 1520	Value Methodology: The Code of Conduct
	Explain the SAVE International Standards of Conduct
1520 - 1530	Recap
1530	End of Day One

















Day 2

0730 - 0930	Transform Information: Express Information	
	Define Key Data Required (Cost, Process, Risk) • Identify Potential Value	
	Improvement Opportunities Based on Available Information	
0930 - 0945	Break	
0945 – 1200	Transform Information: Apply Value Modeling in a Value Study	
	Transform Data (Pareto Diagram, etc.) • Organize/Diagram Key Resources	
	(Space, Time, Energy, Labor or Staffing, Cost, Materials, etc.)	
1200 - 1300	Lunch	
1300 – 1430	Function Analysis	
	Define Function Analysis • Explain Purpose of Using Function Analysis	
1430 - 1445	Break	
1445 – 1520	Function Analysis: Differentiate Functions	
	Define What is a Function • Classify Functions	
1520 – 1530	Recap	
1530	End of Day Two	

Day 3

Day 3		
	Function Analysis: Organize Functions	
0730 - 0930	Explain What is a Random List of Functions • Construct a Random Function	
	Identification Worksheet • Explain What is a Fast Diagram	
0930 - 0945	Break	
	Cost Analysis: Compute Financial Assessment	
0945 - 1200	Know the Common Terms in the Use of a Financial Analysis (Net Present Value,	
	Present Worth, ROI, Simple Payback)	
1200 - 1300	Lunch	
	Cost Analysis: Apply Life Cycle Costing	
1300 - 1430	Know the Common Terms on Life Cycle Costing • Interpret the Time Value of	
	Money	
1430 - 1445	Break	
	Workshop Stage (Six-Phase VM Job Plan): Manage the Six Phases of the	
1445 1520	VM Job Plan	
1445 – 1520	Express the Purpose and Procedures of Each Phase of the VM Job Plan • Express	
	How Each Phase Builds on Its Previous Phases	
1520 - 1530	Recap	
1530	End of Day Three	

Day 4

Duy T		
0730 - 0930	Workshop Stage (Six-Phase VM Job Plan): Complete Information Phase Express Different Information Gathering Techniques	
0930 - 0945	Break	
0945 – 1200	Workshop Stage (Six-Phase VM Job Plan): Complete Function Analysis Phase Express Different Function Analysis Techniques	
1200 - 1300	Lunch	
1300 - 1430	Workshop Stage (Six-Phase VM Job Plan): Complete Creative Phase Express Different Creative Techniques	
1430 – 1445	Break	



















1445 – 1520	Workshop Stage (Six-Phase VM Job Plan): Complete Evaluation Phase Express Different Evaluation Techniques	
1520 - 1530	Recap	
1530	End of Day Four	

Day 5

Day 5		
0730 - 0930	Workshop Stage (Six-Phase VM Job Plan): Complete Development Phase	
	Express Different Development Techniques • Develop Recommendations	
0930 - 0945	Break	
	Workshop Stage (Six-Phase VM Job Plan): Complete Development Phase	
0945 – 1200	(cont'd)	
0943 - 1200	Identify Key Features to Sell Value Opportunities • Suggest Path Forward for	
	Implementation	
1200 - 1300	Lunch	
	Workshop Stage (Six-Phase VM Job Plan): Complete Presentation Phase	
1300 - 1400	Illustrate Key Value Recommendations • Organize Information for Effective	
	Delivery • Leverage Visual Aids and Technologies to Deliver a Presentation	
1400 - 1415	Break	
	Workshop Stage (Six-Phase VM Job Plan): Complete Presentation Phase	
1415 – 1445	(cont'd)	
1413 - 1443	Anticipate and Respond to Questions • Express Key Features to Sell Value	
	Opportunities • Illustrate Path Forward for Implementation	
1445 - 1500	Course Conclusion	
1500 - 1515	POST TEST	
1515 - 1530	Presentation of Course Certificates	
1530	End of Course	

MOCK Exam

Upon the completion of the course, participants have to sit for a MOCK Examination similar to the exam of the Certification Body through Haward's Portal. Each participant will be given a username and password to log in Haward's Portal for the MOCK Exam during the 7 days following the course completion. Each participant has only one trial for the MOCK exam within this 7-day examination window. Hence, you have to prepare yourself very well before starting your MOCK exam as this exam is a simulation to the one of the Certification Body.











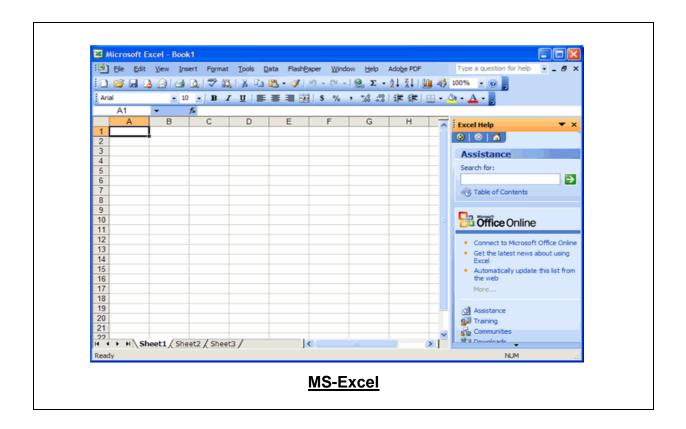






<u>Simulator (Hands-on Practical Sessions)</u>

Practical sessions will be organized during the course for delegates to practice the theory learnt. Delegates will be provided with an opportunity to carryout various exercises using "MS-Excel" application.



Course Coordinator

Mari Nakintu, Tel: +971 2 30 91 714, Email: mari1@haward.org



