

COURSE OVERVIEW RE0801 ISO 18436 Category II

Intermediate Vibration Analyst Training & Certification

Course Title

ISO 18436 Category II: Intermediate Vibration Analyst Training & Certification

Course Reference

RE0801

Course Duration/Credits

Five days/3.8 CEUs/38 PDHs

Course Date/Venue

Session(s)	Date	Venue
1	September 15-19, 2024	Boardroom 1, Elite Byblos Hotel Al Barsha, Sheikh Zayed Road, Dubai, UAE
2	December 16-20, 2024	Fujairah Meeting Room, Grand Millennium Al Wahda Hotel, Abu Dhabi, UAE

Course Description







This practical and highly-interactive course includes various practical sessions and exercises. Theory learnt will be applied using our state-of-the art simulators.

This course is designed to provide participants with a detailed and up-to-date overview of vibration analysis in accordance with ISO 18436 standards. It covers the maintenance practices and condition monitoring technologies; the principles of vibration covering complete review of basics, waveform, spectrum (FFT), phase, orbits, modulation, beating and sum/differences signals; the data acquisition, transducer types, transducer selection, transducer mounting and natural frequency; and the transducer mounting, natural frequency, measurement point selection, following route and test planning.

Further, the course will also discuss the common measurement errors; the signal processing, filters, sampling, aliasing, dynamic range, resolution, Fmax and data collection time; the linear, overlap, peak time synchronous, windowing and leakage averaging; windowing and leakage; the vibration analysis, spectrum analysis, time waveform analysis, orbit analysis, phase analysis and enveloping (demodulation); and the fault analysis for natural frequencies, resonances, imbalance, eccentricity, bent shaft, misalignment and cocked bearing.



















During this interactive course, participants will learn the soft foot and mechanical looseness; the rolling element bearing analysis including analysis of induction motors, gears, belt driven machines, pumps, compressors and fans; the equipment testing and diagnostics covering impact testing (bump tests) and phase analysis; the corrective action, general maintenance repair activities and review of balancing process and shaft alignment procedures; running a successful condition monitoring program by setting baselines, alarms, setting goals, expectations, report generation and reporting success stories; and the acceptance testing and ISO standards.

Course Objectives

Upon the successful completion of this course, each participant will be able to:-

- Get prepared for the next Vibration Analyst exam and have enough knowledge and skills to pass such exam in order to get certified as a Vibration Analyst: Category II" in accordance with ISO 18436 standards from Mobius Institute
- Review maintenance practices and condition monitoring technologies
- Identify the principles of vibration covering complete review of basics, waveform, spectrum (FFT), phase, orbits, modulation, beating and sum/differences signals
- Carryout data acquisition and identify transducer types, transducer selection, transducer mounting and natural frequency
- Apply transducer mounting, natural frequency, measurement point selection, following route and test planning
- Identify the common measurement errors and illustrate signal processing, filters, sampling, aliasing, dynamic range, resolution, Fmax and data collection time
- Recognize linear, overlap, peak hold, time synchronous, windowing and leakage averaging as well as windowing and leakage
- Employ vibration analysis, spectrum analysis, time waveform analysis, orbit analysis, phase analysis and enveloping (demodulation)
- Apply fault analysis for natural frequencies, resonances, imbalance, eccentricity, bent shaft, misalignment, cocked bearing, soft foot and mechanical looseness
- Illustrate rolling element bearing analysis including analysis of induction motors, gears, belt driven machines, pumps, compressors and fans
- Carryout equipment testing and diagnostics covering impact testing (bump tests) and phase analysis
- Perform corrective action, general maintenance repair activities and review of balancing process and shaft alignment procedures
- Run a successful condition monitoring program by setting baselines, alarms, setting goals, expectations, report generation and reporting success stories
- Apply acceptance testing and review of ISO standards

Exclusive Smart Training Kit - H-STK®



Participants of this course will receive the exclusive "Haward Smart Training Kit" (H-STK®). The H-STK® consists of a comprehensive set of technical content which includes electronic version of the course materials, sample video clips of the instructor's actual lectures & practical sessions during the course conveniently saved in a **Tablet PC**.
























Who Should Attend

This course provides an overview of all significant aspects and considerations of vibration analysis in accordance with ISO 18436 standards for maintenance, reliability, rotating equipment, process, control and instrumentation personnel who are willing to gain, improve and/or update their knowledge and skills of practical aspects of machinery vibration monitoring, analysis and predictive maintenance. Engineers, maintenance supervisors, mechanical foremen, specialists and other technical staff will also benefit from this course.


Exam Eligibility & Structure

Exam candidates shall have the following minimum prerequisites: -

- Training course completed
- 18 months of vibration analysis experience, verified by an independent person
- Pass the exam

Course Certificate(s)

- Internationally recognized certificates will be issued to all participants of the course.
- (2) Mobius Institute will certify the participants who will pass the examination for Vibration Analyst: Category II.























Official Transcript of Records will be provided to the successful delegates with the (3)equivalent number of ANSI/IACET accredited Continuing Education Units (CEUs) earned during the course.


























Certificate Accreditations

Certificates are accredited by the following international accreditation organizations: -

The International Accreditors for Continuing Education and Training (IACET - USA)

Haward Technology is an Authorized Training Provider by the International Accreditors for Continuing Education and Training (IACET), 2201 Cooperative Way, Suite 600, Herndon, VA 20171, USA. In obtaining this authority, Haward Technology has demonstrated that it complies with the ANSI/IACET 2018-1 Standard which is widely recognized as the standard of good practice internationally. As a result of our Authorized Provider membership status, Haward Technology is authorized to offer IACET CEUs for its programs that qualify under the ANSI/IACET 2018-1 Standard.

Haward Technology's courses meet the professional certification and continuing education requirements for participants seeking Continuing Education Units (CEUs) in accordance with the rules & regulations of the International Accreditors for Continuing Education & Training (IACET). IACET is an international authority that evaluates programs according to strict, research-based criteria and guidelines. The CEU is an internationally accepted uniform unit of measurement in qualified courses of continuing education.

Haward Technology Middle East will award 3.8 CEUs (Continuing Education Units) or 38 PDHs (Professional Development Hours) for participants who completed the total tuition hours of this program. One CEU is equivalent to ten Professional Development Hours (PDHs) or ten contact hours of the participation in and completion of Haward Technology programs. A permanent record of a participant's involvement and awarding of CEU will be maintained by Haward Technology. Haward Technology will provide a copy of the participant's CEU and PDH Transcript of Records upon request.



Haward Technology is accredited by the British Accreditation Council for Independent Further and Higher Education as an International Centre. BAC is the British accrediting body responsible for setting standards within independent further and higher education sector in the UK and overseas. As a BAC-accredited international centre, Haward Technology meets all of the international higher education criteria and standards set by BAC.

Training Methodology

All our Courses are including Hands-on Practical Sessions using equipment, State-ofthe-Art Simulators, Drawings, Case Studies, Videos and Exercises. The courses include the following training methodologies as a percentage of the total tuition hours:-

30% Lectures

20% Practical Workshops & Work Presentations

30% Hands-on Practical Exercises & Case Studies

20% Simulators (Hardware & Software) & Videos

In an unlikely event, the course instructor may modify the above training methodology before or during the course for technical reasons.

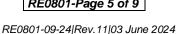




















Course Instructor(s)

This course will be conducted by the following instructor(s). However, we have the right to change the course instructor(s) prior to the course date and inform participants accordingly:



Mr. Riyadh Bsiso, MBA, BSc, ISO-VA, ARP-I, ADNT-NDT, LEEA, is a Senior Mechanical Engineer with extensive years of industrial experience within the Oil & Gas, Refinery and Petrochemical industries. His expertise widely covers in the areas Rotating Equipment Machine Reliability, Malfunctions Troubleshooting, Diagnostic Techniques, Vibration Analysis, Oil Analysis, Boroscopy & Corrective Actions, Machinery Balancing, Machinery Alignment, Vibration Isolation,

Resonance Control, Structural Analysis, Modal Testing Techniques, ODS Testing, Torsional Vibration Measurements, Condition Monitoring Systems, Machinery Fault Diagnostics, Bearing Technology, Mounting & Dismounting of Roller Element Bearings and Machine Diagnostic. He is also well versed in MS Office (Word, Excel, Power Point), AutoCAD, Mechanical Desktop & AutoDesk, Matlab, Ansys, Simulink, Vibration Analysis & Machinery Diagnostics Software - SPM Instruments, GE Scouts, SPM Intellinova, FAG Bearing Analyzer III, Detector III, FAG DetectX1s, FAG ProCheck, FAG Pro Torg, Bearinx - Bearing Calculation Software, ADRETM software (GE Bentley Nevada PL), VB8 - Commtest, and ERP (CRM, Salesforce, Service & Sales Management Modules).

During his career life, Mr. Riyadh has gained his practical and field experience through his various significant positions and dedication as the Asset Management Specialist, Sales Services Manager, **Technical** Manager, & Managing Technical/Business Development Manager, Mechanical Engineer - Condition Monitoring & Machine Diagnostic, Condition Monitoring Engineer and Certified Trainer/Instructor for UPDS, Samir Odeh Engineering Solutions and Schaeffler, just to name a few.

Mr. Riyadh has a **Master's** degree in **Business Administration** (Quality & Innovation Management) from the University of Leicester, UK, a Bachelor's degree in Mechanical Engineering (Mechatronics) and a Diploma in IAM Engineering Services, Roller Bearing Maintenance & Application Engineering. Further, he is a Certified Mobius ISO Category I-IV Instructor/Examiner, Certified Asset Reliability Practitioner (ARP-I) and has delivered numerous trainings, courses, seminars, conferences and workshops internationally.

Course Fee

US\$ 8,000 per Delegate + **VAT**. This rate includes H-STK® (Haward Smart Training Kit), buffet lunch, coffee/tea on arrival, morning & afternoon of each day.

Accommodation

Accommodation is not included in the course fees. However, any accommodation required can be arranged at the time of booking.



















Course Program

The following program is planned for this course. However, the course instructor(s) may modify this program before or during the course for technical reasons with no prior notice to participants. Nevertheless, the course objectives will always be met:

Day 1

	
0730 - 0800	Registration & Coffee
0800 - 0815	Introduction & Welcome
0815 - 0830	PRE-TEST
0830 - 0945	Review of Maintenance Practices
0945 - 1000	Break
1000 - 1200	Review of Condition Monitoring Techniques
1200 - 1300	Lunch
1300 – 1500	Principles of Vibration
1500 - 1500	Complete Review of Basics ● Waveform, Spectrum (FFT), Phase & Orbits
1500 - 1215	Break
1515 - 1720	Principles of Vibration (cont'd)
	Understanding Signals: Modulation, Beating, Sum/Differences
1720 - 1730	Recap
1730	End of Day One

Day 2

Day Z		
0730 - 0945	Data Acquisition	
	Transducer Types: Non-Contact Displacement	
0945 - 1000	Break	
1000 – 1200	Proximity Probes, Velocity Sensors & Accelerometers	
1000 - 1200	Transducer Selection ● Transducer Mounting & Natural Frequency	
1200 - 1300	Lunch	
1300 – 1500	Proximity Probes, Velocity Sensors & Accelerometers (cont'd)	
1500 - 1500	Measurement Point Selection ● Following Routes & Test Planning	
1500 - 1215	Break	
1515 - 1720	Proximity Probes, Velocity Sensors & Accelerometers (cont'd)	
	Common Measurement Errors	
1720 - 1730	Recap	
1730	End of Day Two	

Day 3

0730 - 0945	Signal Processing Filters: Low Pass, Band Pass, High Pass, Band Stop ● Sampling, Aliasing, Dynamic
	Range ● Resolution, Fmax, Data Collection Time
0945 - 1000	Break
1000 - 1200	Signal Processing (cont'd)
1000 - 1200	Averaging: Linear, Overlap, Peak Hold, Time Synchronous • Windowing & Leakage
1200 - 1300	Lunch
	Vibration Analysis
1300 - 1500	Spectrum Analysis • Time Waveform Analysis (Introduction) • Orbit Analysis
	(Introduction)
1500 - 1215	Break
	Vibration Analysis (cont'd)
1515 - 1720	Phase Analysis: Bubble Diagrams & ODS • Enveloping (Demodulation), Shock
	Pulse, Spike Energy, PeakVue
1720 - 1730	Recap
1730	End of Day Three

















Day 4

Day 4	
0730 – 0945	Fault Analysis Natural Frequencies & Resonances ● Imbalance, Eccentricity & Bent Shaft ● Misalignment, Cocked Bearing & Soft Foot ● Mechanical Looseness ● Rolling Element Bearing Analysis
0945 - 1000	Break
1000 – 1200	Fault Analysis (cont'd) Analysis of Induction Motors • Analysis of Gears • Analysis of Belt Driven Machines • Analysis of Pumps, Compressors & Fans
1200 - 1300	Lunch
1300 – 1500	Equipment Testing & Diagnostics Impact Testing & Bump Tests ● Phase Analysis
1500 - 1215	Break
1515 - 1720	Corrective Action General Maintenance Repair Activities • Review of the Balancing Process • Review of Shaft Alignment Procedures
1720 - 1730	Recap
1730	End of Day Four

Day 5

Day 5		
0730 - 0930	Running a Successful Condition Monitoring Program Setting Baselines ● Setting Alarms: Band, Envelop/Mask, Statistical ● Setting Goals & Expectations (Avoiding Common Problems) ● Report Generation ● Reporting Success Stories	
0930 - 0945	Break	
0945 - 1045	Acceptance Testing	
1045 - 1145	Review of ISO Standards	
1145 - 1245	Lunch	
1245 - 1345	Review & MOCK EXAM	
1345 - 1400	Break	
1400 - 1700	Mobius COMPETENCY EXAM	
1700 – 1715	Course Conclusion	
1715 - 1730	Presentation of Course Certificates	
1730	End of Course	







Simulator (Hands-on Practical Sessions)

Practical sessions will be organized during the course for delegates to practice the theory learnt. Delegates will be provided with an opportunity to carryout various exercises using the state-of-the-art simulator "iLearnVibration".



iLearnVibration Simulator

Course Coordinator

Mari Nakintu, Tel: +971 2 30 91 714, Email: mari1@haward.org

