

# COURSE OVERVIEW RE0956 Static Equipment: Maintenance & Troubleshooting

#### **Course Title**

Static Equipment: Maintenance & Troubleshooting

#### **Course Date/Venue**

Session 1: August 05-09, 2024/Fujairah Meeting Room, Grand Millennium Al Wahda Hotel, Abu Dhabi, UAE

Session 2: December 09-13, 2024/Fujairah Meeting Room, Grand Millennium Al Wahda Hotel, Abu Dhabi, UAE



# Course Reference

**RE0956** 

# **Course Duration/Credits**

Five days/3.0 CEUs/30 PDHs

#### **Course Description**



This practical and highly-interactive course includes real-life case studies and exercises where participants will be engaged in a series of interactive small groups and class workshops.



This course is designed to provide participants with a detailed and up-to-date overview of static equipment or pipe and fitting. It covers the static equipment basics; the types of equipment, materials, welding, painting and protective coating; the flow diagrams of static equipment and operation of static equipment; the pressure vessels and piping system; the pipe supports and pressure and leak testing of piping systems; the various types and functions of valves; and the operation, maintenance and troubleshooting of control valves and actuators.



During this interactive course, participants will learn the static and stationary equipment failure modes; the discontinuity origination; the pressure vessel maintenance, standards and good practices; and the proper inspection, basic NDT methods, specialty testing methods and stationary predictive maintenance.



















#### **Course Objectives**

Upon the successful completion of this course, each participant will be able to: -

- Apply systematic techniques on the maintenance of static mechanical equipment
- Discuss static equipment basics covering the types of equipment, materials, welding, painting and protective coating, flow diagrams of static equipment and operation of static equipment
- Identify pressure vessels that include drums, columns and reactors as well as heat exchangers, non pressure components, storage tanks, boilers and burners
- Describe piping system covering piping components, piping materials, fabrication and installation of piping, bolted joints and piping layout
- Carryout pipe supports and pressure and leak testing of piping systems
- Identify the various types and functions of valves as well as operate, maintain and troubleshoot control valves and actuators
- Determine static and stationary equipment failure modes
- Discuss discontinuity origination that include flaw types, inherent flaws, manufacturing flaws and in service flaws
- Employ pressure vessel maintenance and review standards and good practices as per API 510, API 653 and API 570 standards
- Implement proper inspection including the basic NDT methods, specialty testing methods and stationary predictive maintenance

## Exclusive Smart Training Kit - H-STK®



Participants of this course will receive the exclusive "Haward Smart Training Kit" (H-STK®). The H-STK® consists of a comprehensive set of technical content which includes electronic version of the course materials, sample video clips of the instructor's actual lectures & practical sessions during the course conveniently saved in a Tablet PC.

#### Who Should Attend

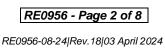
This course covers systematic techniques and methodologies of static mechanical equipment maintenance for managers, operation managers, section heads, planners, maintenance and reliability engineers, plant superintendents and supervisors, and senior process engineers.



















# **Training Methodology**

All our Courses are including **Hands-on Practical Sessions** using equipment, State-of-the-Art Simulators, Drawings, Case Studies, Videos and Exercises. The courses include the following training methodologies as a percentage of the total tuition hours:-

30% Lectures

20% Practical Workshops & Work Presentations
 30% Hands-on Practical Exercises & Case Studies
 20% Simulators (Hardware & Software) & Videos

In an unlikely event, the course instructor may modify the above training methodology before or during the course for technical reasons.

#### **Accommodation**

Accommodation is not included in the course fees. However, any accommodation required can be arranged at the time of booking.

## **Course Fee**

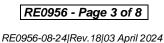
**US\$ 5,500** per Delegate + **VAT**. This rate includes H-STK<sup>®</sup> (Haward Smart Training Kit), buffet lunch, coffee/tea on arrival, morning & afternoon of each day.

















# Course Certificate(s)

Internationally recognized certificates will be issued to all participants of the course who completed a minimum of 80% of the total tuition hours.

#### **Certificate Accreditations**

Certificates are accredited by the following international accreditation organizations: -



The International Accreditors for Continuing Education and Training (IACET - USA)

Haward Technology is an Authorized Training Provider by the International Accreditors for Continuing Education and Training (IACET), 2201 Cooperative Way, Suite 600, Herndon, VA 20171, USA. In obtaining this authority, Haward Technology has demonstrated that it complies with the ANSI/IACET 2018-1 Standard which is widely recognized as the standard of good practice internationally. As a result of our Authorized Provider membership status, Haward Technology is authorized to offer IACET CEUs for its programs that qualify under the ANSI/IACET 2018-1 Standard.

Haward Technology's courses meet the professional certification and continuing education requirements for participants seeking Continuing Education Units (CEUs) in accordance with the rules & regulations of the International Accreditors for Continuing Education & Training (IACET). IACET is an international authority that evaluates programs according to strict, research-based criteria and guidelines. The CEU is an internationally accepted uniform unit of measurement in qualified courses of continuing education.

Haward Technology Middle East will award 3.0 CEUs (Continuing Education Units) or 30 PDHs (Professional Development Hours) for participants who completed the total tuition hours of this program. One CEU is equivalent to ten Professional Development Hours (PDHs) or ten contact hours of the participation in and completion of Haward Technology programs. A permanent record of a participant's involvement and awarding of CEU will be maintained by Haward Technology. Haward Technology will provide a copy of the participant's CEU and PDH Transcript of Records upon request.



# **British Accreditation Council (BAC)**

Haward Technology is accredited by the British Accreditation Council for Independent Further and Higher Education as an International Centre. BAC is the British accrediting body responsible for setting standards within independent further and higher education sector in the UK and overseas. As a BAC-accredited international centre, Haward Technology meets all of the international higher education criteria and standards set by BAC.

















#### **Course Instructor**

This course will be conducted by the following instructor. However, we have the right to change the course instructor prior to the course date and inform participants accordingly:



Mr. Den Bazley, PE, BSc, is a Senior Pipeline & Mechanical Maintenance Engineer with 40 years of industrial experience in Oil, Gas, Refinery, Petrochemical, Power and Utilities industries. His wide expertise includes Pipeline & Piping Design, Process Piping Design & Mechanical Integrity, Piping & Pipeline Maintenance & Repair, Pipeline Operation & Maintenance, Pigging, Integrity Assessment, Layout of Piping Systems & Process Equipment, Pipe Work Design & Fabrication, Mechanical Piping Systems Design & Specification, Piping & Storage Facilities, Fitness for Service for Petrochemical Plants,

Pipeline Equipment Operation, Pipeline Rules of Thumb, Welding Technology, Welding & Fabrication, Welding & Brazing, Mechanical Integrity & Reliability, Advanced Integrity Management, Root Cause Analysis on Technical Failure Investigation Pertaining to Asset Integrity/Engineering, Pressure Vessel Fabrication & Testing, Vacuum Systems, Rotating Equipment & Turbomachinery, Centrifugal Mechanical Compressors, Pump Maintenance, Propylene Compressor & Turbine, Safety Relief Valve (PRV-PSV) Inspection & Testing, Process Control Valves, Valve Troubleshooting & Repair Procedure, Advanced Valve Technology, Pressure Vessels & Heat Exchangers Design, Strainers & Steam Traps, Advanced Boiler Operation & Maintenance, Gas & Steam Turbine Operation, Process Design Parameters for Gas Compressor/Turbines, Boilers & Steam System Management, Dry Gas Seal & Installation & Commissioning. Tank Installation Maintenance. Bearing Mounting/Dismounting, Mechanical Seals & Systems, Gear Boxes Selection & Inspection, Machinery Troubleshooting, Machinery Failure Analysis & Troubleshooting, Rotating Machinery Best Practices, Predictive Maintenance, Maintenance Planning Scheduling & Work Control, Maintenance Strategy Development & Cost-Effective Implementation, Alignment & Troubleshooting of Rotating Machinery, Planning Managing Shutdowns & Turnarounds, Reliability Centered Maintenance & Total Productivity Maintenance, Analytical Prevention of Mechanical Failure, Maintenance Planning and Scheduling & Cost Estimation.

During his career life, Mr. Bazley has gained his practical and field experience through his various significant positions and dedication as the General Manager, Branch Manager, Refinery Chairman, Engineering Manager, Maintenance Engineer, Construction Engineer, Project Engineer, Mechanical Engineer, Piping Engineer, Pipeline Engineer, Associate Engineer, Oil Process Engineer, Mechanical Services Superintendent, Quality Coordinator, Planning Coordinator, Consultant/Instructor, Lecturer/Trainer and Public Relations Officer for numerous international companies like ESSO, FFS Refinery, Dorbyl Heavy Engineering (VECOR), Vandenbergh Foods (Unilever), Engen Petroleum, Royle Trust and Pepsi-Cola.

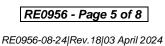
Mr. Bazley is a Registered Professional Engineer and has a Bachelor's degree in Mechanical Engineering. Further, he is a Certified Engineer (Government Certificate of Competency GCC Mechanical Pretoria SA), Certified Instructor/Trainer, a Certified Internal Verifier/Trainer/ Assessor, an active member of the Institute of Mechanical Engineers (IMechE) and has delivered numerous trainings, courses, seminars and workshops internationally.



















# **Course Program**

The following program is planned for this course. However, the course instructor(s) may modify this program before or during the course for technical reasons with no prior notice to participants. Nevertheless, the course objectives will always be met:

Dav 1

Day 1	
0730 - 0800	Registration & Coffee
0800 - 0815	Welcome & Introduction
0815 - 0830	PRE-TEST
0830 – 0930	Static Equipment Basics  Types of Equipment ● Materials, Welding ● Non Destructive Examination ● Painting & Protective Coating ● Flow Diagrams of Static Equipment ● Operation of Static Equipment: Drums, Columns, Reactors, Storage Tanks, Heat Exchangers, Boilers, Pressure Vessels & Piping System ● Understanding Static Equipment Drawings: Drafting Exercises
0930 - 0945	Break
0945 – 1100	Pressure Vessels (Drums, Columns, Reactors) Introduction ● Internal Pressure, External Pressure ● Nozzle: WRC 107 & 297 for Local Loads ● Pressure Vessels Internals (Most Typical) ● Fabrication & Erection of Pressure Vessels ● Fitness for Purpose of Pressure Vessels (ASME FFS/API 579) ● Repairs of Pressure Vessels with ASME PCC2 ● Heat Exchangers
1100 – 1215	Heat Exchangers Introduction & Definition of Heat Transfer Coefficients ● Types of Heat Exchangers ● Workshop Practical Session ● Industrial Features & Additional Information ● Heat Exchanger Analysis is Detail
1215 - 1230	Break
1230 – 1420	Heat Exchangers (cont'd)  Counter Flow, Cross Flow & Multipass Heat Exchangers ● Shell & Tube Heat Exchangers ● Heat Exchanger Maintenance (Planning, Precaution Required, Plugging, Ferruling) ● Heat Exchanger Maintenance (Sleeving, Shell Side Repairs) ● Heat Exchanger Maintenance (Re-Tubing)
1420 – 1430	Recap Using this Course Overview, the Instructor(s) will Brief Participants about the Topics that were Discussed Today and Advise Them of the Topics to be Discussed Tomorrow
1430	Lunch & End of Day One

## Day 2

	Non Pressure Components
0730 - 0930	Introduction • Loads (Wind & Seismic) • Skirt Calculations • Base Ring &
	Anchor Bolts ● Tall Towers Maintenance
0930 - 0945	Break
0945 – 1100	Storage Tanks
	Introduction • Roof Types • API 650 & API 620 • Fabrication of Storage
	Tanks ● Fitness for Service of Storage Tanks
1100 – 1215	Boilers & Burners
	<i>Types of Boilers</i> • <i>Configurations &amp; Characteristics of Each Type</i> • <i>Circulation</i>
	of Boiler Water ● Boiler Fluid Flow Paths
1215 – 1230	Break

















1230 – 1420	Boilers & Burners (cont'd) Feedwater • Steam or Hot Water • Gas Burners • Oil Burners • Combination Gas/Oil Burners • Boiler Maintenance & Protection
1420 – 1430	Recap Using this Course Overview, the Instructor(s) will Brief Participants about the Topics that were Discussed Today and Advise Them of the Topics to be Discussed Tomorrow
1430	Lunch & End of Day Two

#### Day 3

Day 3	
0730 - 0930	Piping System
	Introduction to Piping ● Piping Components ● Piping Materials ● Fabrication
	& Installation of Piping
0930 - 0945	Break
	Piping System (cont'd)
0945 - 1100	Bolted Joints • Piping Layout • Piping Supports • Pressure & Leak Testing
	of Piping Systems
1100 – 1215	Valves
	Valve Theory • Valve Types • Applications • Functions • Operations •
	Maintenance ● Troubleshooting ● Control Valves & Actuators
1215 - 1230	Break
	Static Equipment Failure Modes
1220 1420	How to Determine What Failure Modes Each Technology can Detect • How to
1230 – 1420	Identify the Common Traps of Each Technology • How to Build a Stationary
	Asset Health Matrix
1420 – 1430	Recap
	Using this Course Overview, the Instructor(s) will Brief Participants about the
	Topics that were Discussed Today and Advise Them of the Topics to be
	Discussed Tomorrow
1430	Lunch & End of Day Three

# Day 4

Day 4	
0730 - 0930	Static Equipment Failure Modes (cont'd)
	How to Balance Workflow Maturity with Coverage • How to Apply
	Benchmark Data & Asset Criticality to "Design the Coverage" Model
0930 - 0945	Break
0945 - 1100	Discontinuity Origination
	Flaw Types • Inherent Flaws • Manufacturing Flaws • In Service Flaws
1100 – 1215	Pressure Vessel Maintenance
	Failure Modes ● Inspections & Tests ● Maintenance ● Case Studies of Actual
	Failures
1215 - 1230	Break
	Standards & Good Practices
1230 – 1420	Corrosion Mechanisms • Vocabulary & Definitions • API 510 • API 653
	Tanks • API 570 Piping
1420 – 1430	Recap
	Using this Course Overview, the Instructor(s) will Brief Participants about the
	Topics that were Discussed Today and Advise Them of the Topics to be
	Discussed Tomorrow
1430	Lunch & End of Day Four















#### Day 5

	It': D
0730 - 0930	Inspection Programs
	MIP Implementation by Phase ● Risk-Based Inspection
0930 - 0945	Break
0945 – 1100	Basic NDT Methods
	Visual Inspection ● Liquid Penetrant Testing ● Magnetic Particle Testing ●
	Radiographic Testing • Ultrasonic Testing, RFET, IRIS • Spark Testing •
	Eddy Current Testing
1100 – 1215	Specialty Testing Methods
	Leak Detection ● Positive Materials Identification ● Magnetic Flux ● Leakage
	Testing • Coupons • Scopes • TI Paints
1215 – 1230	Break
1230 – 1345	Static Equipment Predictive Maintenance
	Infrared Thermography ● LIDAR ● Airborne/Structure-Borne Ultrasound
1345 – 1400	Course Conclusion
	Using this Course Overview, the Instructor(s) will Brief Participants about the
	Course Topics that were Covered During the Course
1400 - 1415	POST-TEST
1415 - 1430	Presentation of Course Certificates
1430	Lunch & End of Course

# **Practical Sessions**

This practical and highly-interactive course includes real-life case studies and exercises:-



# **Course Coordinator**

Mari Nakintu, Tel: +971 2 30 91 714, Email: mari1@haward.org















