

COURSE OVERVIEW EE0625 Certified High Voltage Electrical Safety

(IEC, OSHA, NFPA & EN Standards)

Course Title

Certified High Voltage Electrical Safety (IEC, OSHA, NFPA & EN Standards)

Course Date/Venue

May 05-09, 2024/Boardroom 1, Elite Byblos Hotel Al Barsha, Sheikh Zayed Road, Dubai, UAE

Course Reference

EE0625

Course Duration/Credits

Five days/3.0 CEUs/30 PDHs



Course Description



This practical and highly-interactive course includes various practical sessions and exercises. Theory learnt will be applied using our state-of-the-art simulators.

High voltage electrical systems require the special application of maintenance, repair, test, and safetv procedures. Personnel must be trained in special precautions to ensure both personnel and workplace safety. OSHA requires training for all qualified employees performing operations or maintenance work, or who have access to electrical power generation, transmission and distribution installations as well as HSE personnel who are in charge of the safety and health of the employees, public and facilities.



This course covers the knowledge and skills needed to safely work with energized high-voltage high-energy electric power systems. Principles and procedures for the safe operation and maintenance of high voltage systems are covered. Insulated hand tools, "hot-sticks", proper grounding procedures, proper protective clothing, and thorough jobplanning procedures are stressed throughout the course. Properties of electric charge, energy, electric potential, dielectric stress, capacitive and inductive coupling, and material behavior in electromagnetic fields are covered. The effects of electrical energy on humans and various protection concepts are addressed, as are basic first aid Differential protection schemes. materials, Faraday cages, equi-potential grounding, live-line tools, and isolation techniques are covered from both the technical and practical perspectives.



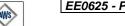


















Various OSHA, IEEE, IEC, European and NFPA safety procedures are reviewed. In this interactive course, group exercises include the development of safe-work protocols, use of lockout/tagout (LOTO), maintenance task rehearsal, and equipment preparation. Calculations of fault current, arc-flash hazards, and proper PPE selection are studied. Other technical topics covered include insulation testing (IR/PI/DAR/DD), four-wire Kelvin low-resistance testing, corona detection by ultrasonic and RF detectors, and signature analysis using an infrared imager.

Successful course participants who attend the course and pass competency exam, will be certified to work on high voltage electrical power systems. Course participants are introduced to the hazards of electrical work and the philosophies of preventing accident and minimizing outage time due to improper safety or work practices. Also included as part of the curriculum are study materials participants may use at their own pace to continue their learning experience. This course addresses OSHA training requirements established in OSHA 29 CFR 1910.269.

Course Objectives

Upon the successful completion of this course, each participant will be able to:-

- Get certified on high voltage electrical safety in accordance with OSHA, NFPA, IEC, IEEE and EN standards
- Apply proper techniques and procedures on High Voltage (HV) electrical safety in accordance with the international standards OSHA, NFPA, IEEE and EN
- Explain the electrical safety standards and regulations including voltages
- Discuss basic electricity and HV installations
- Describe HV equipment including power transformers, switches, isolators and fuses, circuit breakers, instrument transformers, surge arrestors, capacitor banks as well as earth and shunt reactors
- Recognized the characteristics and applications of gas insulted substations (GIS) and review metal-enclosed and metal clad switchgears
- Analyze motor controllers, protection relays and carryout testing and commissioning
- Illustrate test equipment and discuss electrical switching as well as electrical and special hazards
- Apply hazardous area classification, classify hazardous materials, identify and control ignition sources, discuss HAC standards, identify and reduce/eliminate the risk and select electrical and equipment in hazardous areas
- Employ safety management and review de-energized and energized work
- Identify confined space as well as apply permit to work procedures and implementation
- Carryout personnel protection and emergency planning as well as identify portable cables




















Exclusive Smart Training Kit - H-STK®



Participants of this course will receive the exclusive "Haward Smart Training Kit" (H-STK®). The H-STK® consists of a comprehensive set of technical content which includes electronic version of the course materials, sample video clips of the instructor's actual lectures & practical sessions during the course conveniently saved in a Tablet

Who Should Attend

This course is designed for electrical engineers, industrial & utility engineers, HSE personnel and other staff exposed to high voltages. Supervisors or managers concerned with the safety of electrical workers will find this course especially useful in providing an insight into electrical safety. Course participants are introduced to the hazards of electrical work and the philosophies of preventing accident and minimizing outage time due to improper safety or work practices. Also included as part of the curriculum are study materials participants may use at their own pace to continue their learning experience. This course addresses OSHA training requirements established in OSHA 29 CFR 1910,269 and other international standards.

Training Methodology

All our Courses are including Hands-on Practical Sessions using equipment, State-ofthe-Art Simulators, Drawings, Case Studies, Videos and Exercises. The courses include the following training methodologies as a percentage of the total tuition hours:-

30% Lectures

20% Practical Workshops & Work Presentations

30% Hands-on Practical Exercises & Case Studies

Simulators (Hardware & Software) & Videos

In an unlikely event, the course instructor may modify the above training methodology before or during the course for technical reasons.

Course Fee

US\$ 5,500 per Delegate + VAT. This rate includes H-STK® (Haward Smart Training Kit), buffet lunch, coffee/tea on arrival, morning & afternoon of each day.

Accommodation

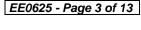
Accommodation is not included in the course fees. However, any accommodation required can be arranged at the time of booking.



















Course Certificate(s)

(1) Internationally recognized Competency Certificates and Plastic Wallet Cards will be issued to participants who completed a minimum of 80% of the total tuition hours and successfully passed the exam at the end of the course. Successful candidate will be certified to work on high voltage electrical power systems. Certificates are valid for 3 years.

Recertification is FOC for a Lifetime.

Sample of Certificates

The following are samples of the certificates that will be awarded to course participants:-




























(2) Official Transcript of Records will be provided to the successful delegates with the equivalent number of ANSI/IACET accredited Continuing Education Units (CEUs) earned during the course.




























Certificate Accreditations

Certificates are accredited by the following international accreditation organizations: -



The International Accreditors for Continuing Education and Training (IACET - USA)

Haward Technology is an Authorized Training Provider by the International Accreditors for Continuing Education and Training (IACET), 2201 Cooperative Way, Suite 600, Herndon, VA 20171, USA. In obtaining this authority, Haward Technology has demonstrated that it complies with the **ANSI/IACET 2018-1 Standard** which is widely recognized as the standard of good practice internationally. As a result of our Authorized Provider membership status, Haward Technology is authorized to offer IACET CEUs for its programs that qualify under the **ANSI/IACET 2018-1 Standard**.

Haward Technology's courses meet the professional certification and continuing education requirements for participants seeking **Continuing Education Units** (CEUs) in accordance with the rules & regulations of the International Accreditors for Continuing Education & Training (IACET). IACET is an international authority that evaluates programs according to strict, research-based criteria and guidelines. The CEU is an internationally accepted uniform unit of measurement in qualified courses of continuing education.

Haward Technology Middle East will award **3.0 CEUs** (Continuing Education Units) or **30 PDHs** (Professional Development Hours) for participants who completed the total tuition hours of this program. One CEU is equivalent to ten Professional Development Hours (PDHs) or ten contact hours of the participation in and completion of Haward Technology programs. A permanent record of a participant's involvement and awarding of CEU will be maintained by Haward Technology. Haward Technology will provide a copy of the participant's CEU and PDH Transcript of Records upon request.



British Accreditation Council (BAC)


Haward Technology is accredited by the **British Accreditation Council** for **Independent Further and Higher Education** as an **International Centre**. BAC is the British accrediting body responsible for setting standards within independent further and higher education sector in the UK and overseas. As a BAC-accredited international centre, Haward Technology meets all of the international higher education criteria and standards set by BAC.













Course Instructor(s)

This course will be conducted by the following instructor(s). However, we have the right to change the course instructor(s) prior to the course date and inform participants accordingly:



Mr. William Kruger, is a Senior Electrical & Instrumentation Engineer with over 30 years of extensive experience with the Oil & Gas and Power industries. His specialization widely covers the areas of HV/MV Cable Splicing, Jointing, Inspection & Termination, Power Cable Standard & Testing, Cable Laying, Insulated Power Cables, HV Cable Design, Safety Integrity Level (SIL) Determination and Verification, Layers of Protection

Analysis (LOPA), Safety Instrumentation, Hazardous Area Classification, Electrical Reticulation System, Programmable Logic Controller (PLC), Distributed Control System (DCS), HV/LV Equipment, High Voltage Electrical Safety, LV & HV Electrical System, HV Equipments Inspection & Maintenance, HV Switchgear Operation & Maintenance, LV Distribution Switchgear & Equipment, Circuit Breakers & Switchgears, Portable Cables, Transformers, Gas Insulated Substations (GIS), HV Substation Inspection & Reporting, HV Cable Design, HV Electrical System Commissioning, HV Equipments Inspection & Maintenance, Safety Integrity Level (SIL) Determination and Verification, Layers of Protection Analysis (LOPA), Safety Instrumentation, Hazardous Area Classification, Electrical Reticulation System, Programmable Logic Controller (PLC), Electrical Safety, HV/LV/MV Switchgear, Petroleum Tanks Measurement & Meter Proving, Area Classification & Selection of Equipment, General Instrumentation, Process Control for Industrial Applications, Power System Protection, SEPAM 80 Protection Relay, LTMR Relay, Electrical Hazards Assessment, Electrical Safety, Electrical Hazards Assessment, Electrical Equipment, Personal Protective Equipment, Lock-Out & Tag-Out (LOTO), Confined Workspaces, Power Quality, Power Network, Power Distribution, Distribution Systems, Power Systems Control, Power Systems Security, Power Electronics, Electrical Substations, UPS & Battery System, Earthing & Grounding, Power Generation, Protective Systems, Electrical Generators, Power & Distribution Transformers, Electrical Motors, Switchgears, Transformers, AC & DC Drives, Variable Speed Drives & Generators and Generator Protection, Saftronic Precipitator Control Unit Optimization, Power Generation, Electrical Engineering, Electrical Machines, Electronic Design, Industrial Electronics, Uninterruptable Power Systems, Switchgear, Swing Arm Radius Detection System, GPS Technology, Electrical Equipment Circuits, Wiring & Testing, Electronic Circuits, Electrostatic Discharge (ESD), Electrical Safety, Electrical Drawing, Power Generation & Transmission, Power Distribution & Network, Protection Relays and Electrical Troubleshooting. Further, he is also well-versed in MS Office, AutoCAD, Pastel, Home Design Pro and SARS E-Filing.

During his career life, Mr. Kruger has gained his expertise and thorough practical experience through handling challenging positions such as being the Managing Director, Coal Mine General Manager, Electrical Engineer, Commissioning Engineer, Test Field Engineer, Instrumentation & Control Systems Engineer, Process Control Engineer, Automation Engineer, Field Instrument Engineer, Electrical Engineering Head, Electrical Commissioning Head, Electrical Maintenance Superintendent, Engineering Supervisor and Senior Technician for various companies such as the Iscor Ltd, Sappi (Ngodwana) Ltd, Dart Mining and Electronics CC, Mine Radio Systems (Pty) Ltd, Kunye Mining Solutions (Pty) Ltd, Bakela Technical Services and Old Mutual.

Mr. Kruger has a National Higher Diploma in Electrical Engineering. Further, he is a Certified Instructor/Trainer, a Certified Internal Verifier/ Assessor/Trainer by the Institute of Leadership and Management (ILM) and has delivered numerous trainings, courses, workshops, seminars and conferences internationally.

















Course Program

The following program is planned for this course. However, the course instructor(s) may modify this program before or during the course for technical reasons with no prior notice to participants. Nevertheless, the course objectives will always be met:

Day 1: Sunday, 05th of May 2024

Day 2: Monday, 06th of May 2024

	menaly, ee en may zez :
	HV Equipment - Power Transformers
0730 - 0930	Types ● Connections ● Hazards & Testing ● Troubleshooting ● High Pot
	Testing • Step Regulators
0930 - 0945	Break
0945 - 1045	HV Equipment - Switches, Isolators & Fuses
	Characteristics and Functions ● Types & Ratings ● Testing & Hazards
1045 1145	HV Equipment - Circuit Breakers
1045 – 1145	Characteristics and Functions • Types & Ratings • Testing & Hazards
1145 - 1230	HV Equipment - Instrument Transformers
	Characteristics and Functions • Types & Ratings • Connections • Grounding•
	Testing
1230 - 1245	Break
1245 - 1330	HV Equipment - Surge Arrestors
	Characteristics and Functions • Types & Ratings • Testing & Hazards
1330 - 1420	HV Equipment - Capacitor Banks
	<i>Theory of Operation</i> ● <i>Application</i> & <i>Hazards</i>
1420 – 1430	Recap
	<i>Using this Course Overview, the Instructor(s) will Brief Participants about the Topics</i>
	that were Discussed Today and Advise Them of the Topics to be Discussed Tomorrow
1430	Lunch & End of Day Two

Day 3: Tuesday, 07th of May 2024

0730 - 0830	HV Equipment - Earth & Shunt Reactors
	Characteristics and Functions ● Types
0830 - 0900	Gas Insulated Substations (GIS)
	Characteristics • Applications

















0900 - 0930	Metal-Enclosed & Metal Clad Switchgears
	Characteristics • Cubicles and Equipments
0930 - 0945	Break
0945 - 1045	Motor Controllers
1045 - 1145	Protection Relays
1145 – 1230	Testing & Commissioning
1230 – 1300	Test Equipment Ammeters, Ohmmeters, Voltmeters • Phase Angle Meters • Phasing Sticks/Devices • Oscilloscopes • Voltage Testers-Wiggy, etc. • Thumpers • Relay & Meter Test Equipment • Insulation Testers
1300 - 1315	Break
1315 – 1420	Electrical Switching Switching Programmes • Loads • Transformers • Capacitors • Switches and Isolators
1420 – 1430	Recap Using this Course Overview, the Instructor(s) will Brief Participants about the Topics that were Discussed Today and Advise Them of the Topics to be Discussed Tomorrow
1430	Lunch & End of Day Three

Day 4: Wednesday, 08th of May 2024

Day 4:	wednesday, 08" of May 2024
0730 - 0830	Electrical Hazards
	Electrical Shock and Effects • Electrical Arc • Safety Distances • Arc Blast •
	Accident Discussions
0830 - 0930	Special Hazards
0030 - 0930	Unique Designs ● Special Operating Requirements
0930 - 0945	Break
0945 – 1100	Hazardous Area Classification (HAC)
	Defining Hazardous Areas (Zoning) • Why Area Classification? • Classifying
	Hazardous Materials • Ignition Sources - Identification and Control • Hazardous
	Area Classification (HAC) Standards ● Identify & Reduce/Eliminate the Risk ●
	Selection of Electrical Equipment in Hazardous Areas
	Safety Management
1100 – 1215	Quality Management System • Work Health and Safety System • Forms and Records
	● Audits ● Policies ● Costs
1215 – 1230	Break
	De-Energized Work
1230– 1420	Policies and Procedures • Voltage Detection Equipment • Lock and Tag Out • Permit
	to Work (PTW) • Grounds Grounds/Grounding • Personal Protective Grounds
1420 – 1430	Recap
	Using this Course Overview, the Instructor(s) will Brief Participants about the Topics
	that were Discussed Today and Advise Them of the Topics to be Discussed Tomorrow
1430	Lunch & End of Day Four

Day 5: Thursday, 09th of May 2024

Day o.	That saay, so of may 2024
0730 – 0830	Energized Work
	Policies and Procedures ● Recognition ● Work Zones (Controlled Areas) ● Work
	Clearances • Planning A Job • Proper Tools
0830 – 0900	Confined Space
	Scope and Application • Training Requirements • Duties of Employers and Employees


















	Permit to Work (PTW) Procedure & Implementation
	Guidance Notes on Permit to Work (Site Specific if Requested) • Legal Responsibilities
0900 - 0930	• Permit to Work (PTW) Key Players • Relationship between those Issuing Permits
	and those Working under PTW • When Should a Permit be Used • Who Issues Them
	▶ PTW Documentation ▶ PTW Implementation
0930 - 0945	Break
	Personnel Protection
0945 - 1045	Personal Protective Equipment (PPE) ● Rubber Gloves/Blanket ● Flash Suits ● Eye
	Protection ● Hard Hats ● Explosion Protection
1045 – 1145	Emergency Planning
	Communications • Electrical Fires and Fire Fighting • Phone Numbers • Panic
	Button ● Tools/Equipment
1145 – 1200	Break
1200 – 1300	Portable Cables
	Application ● Hazards
1300 – 1315	Course Conclusion
	Using this Course Overview, the Instructor(s) will Brief Participants about the Course
	Topics that were Covered During the Course
1315 – 1415	COMPETENCY EXAM
1415 – 1430	Presentation of Course Certificates
1430	Lunch & End of Course











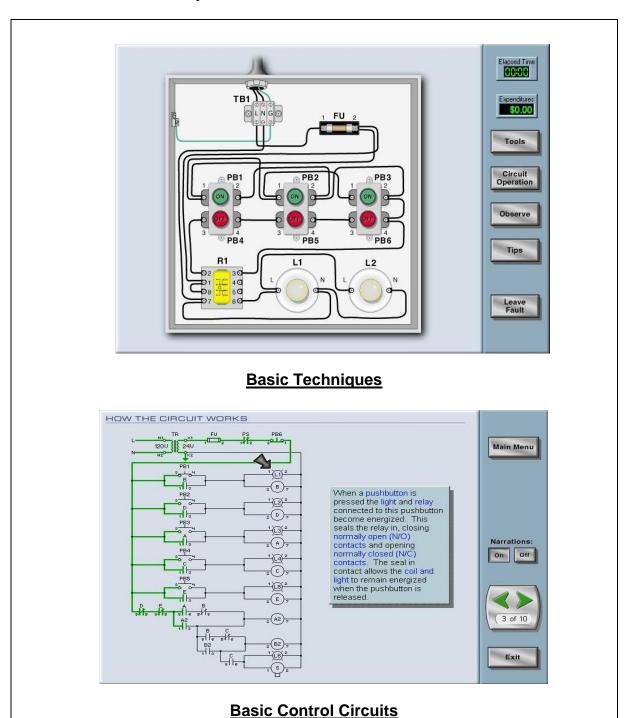




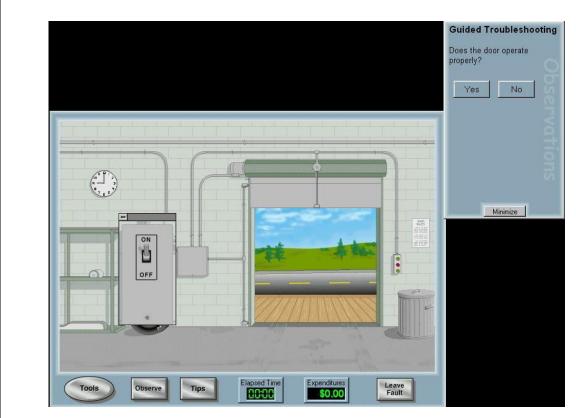


Simulators (Hands-on Practical Sessions)

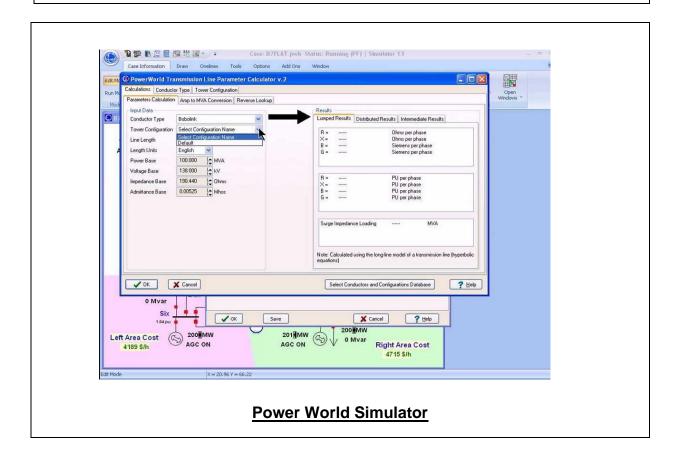
Practical sessions will be organized during the course for delegates to practice the theory learnt. Delegates will be provided with an opportunity to carryout various exercises using our state-of-the-art simulators "Haward Troubleshooting", "Power World", "GE Multilin Relay 469" and "GE Multilin Relay 750.




































GE Multilin Relay 469 Simulator





GE Multilin Relay 750 Simulator

Course Coordinator

Mari Nakintu, Tel: +971 2 30 91 714, Email: mari1@haward.org









