

# **COURSE OVERVIEW HE0002**

# <u>HAZOP/PHA Leader: Advanced Process Hazard Analysis (PHA)</u> <u>Methods & Leadership (HAZOP, What-if, FMEA)</u>

## **Course Title**

HAZOP/PHA Leader: Advanced Process Hazard Analysis (PHA) Methods & Leadership (HAZOP, What-if, FMEA)

#### Course Reference

HE0002

# Course Duration/Credits

Five days/3.0 CEUs/30 PDHs

#### **Course Date/Venue**

Session(s)	Date	Venue
1		Oryx Meeting Room, Doubletree By Hilton Doha-Al Sadd, Doha, Qatar
2	March 03-07, 2024	The Mouna Meeting Room, The H Dubai Hotel, Sheikh Zayed Rd - Trade Centre, Dubai, UAE

#### **Course Description**



This practical and highly-interactive course includes various practical sessions and exercises. Theory learnt will be applied using our state-of-the-art simulators.



Old approaches to safe design in the process industry relied on the application of codes of practice and the design was usually based upon experience from specialists and operators in the industry. Such methods were able only to take into account problems and accidents that had already happened. With introduction of new technologies, unconventional design, complex plants and short operating experience, a proper PHA study is now a mandatory tool to identify potential hazards and operability problems.

PHA is a systematic multidisciplinary team study intended to identify and analyze the significance of potential process hazards and make initial recommendations for eliminating hazards, for reducing the consequences of potential accidents and for improving general facility safety.



PHA methods are used for new plants as well as for modifications to existing design. The methods have been developed primarily for the process industry and have been applied in great scale in the Oil and Gas sector. However, the PHA techniques are now applied with success for other industries such as offshore construction, power and water projects, space and military industries, and environment studies.



















This course is designed to provide the participants with the knowledge and group leadership skills to lead teams in effective Process Hazards Analysis (PHA) studies. The course is based on OSHA 29CFR Part 1910 Process Safety Management (PSM) regulations and was developed using instruction techniques and audio-visual materials specifically designed for engineers and supervisors. There is a focus on developing a practical understanding of what it takes to plan and lead a successful study and on practicing new skills. Participants will be provided with comprehensive training and resource materials.

#### **Course Objectives**

Upon successful completion of this course, each participant will be:-

- Get certified as a "Certified HAZOP Leader"
- Apply the methodology of the PHA review techniques in general and the HAZOP technique in particular based on the International Standard IEC 61882 and identify the role of the independent chairman and the HAZOP team
- Determine the minimum Engineering Documents and drawings required to complete a satisfactory HAZOP report and illustrate the structure and content of such report
- Apply the HAZOP tool to process design of existing or new facilities including interface, start up and commissioning of a plant
- Assess the risk level/criticality associated with control loop/equipment failure and practice the major techniques for hazard identification
- List the responsibilities involved in the PHA leadership and the skills necessary for leading PHA studies
- Practice the various PHA techniques including What-If, HAZOP and FMEA using real life cases and use commercial software as useful tools in the facilitation of Process Hazards Analysis

#### Exclusive Smart Training Kit - H-STK®



Participants of this course will receive the exclusive "Haward Smart Training Kit" (**H-STK**®). The **H-STK**® consists of a comprehensive set of technical content which includes **electronic version** of the course materials conveniently saved in a **Tablet PC**.

#### Who Should Attend

This course provides an overview of all significant aspects and considerations of PHA for those who are involved in the management, engineering (design, process, chemical, facilities, instrumentation and control), operations and safety of process operations. Engineers, safety/environment personnel, plant operators, area managers, projects and maintenance personnel will benefit from the practical approach presented in this course.

#### **Accommodation**


Accommodation is not included in the course fees. However, any accommodation required can be arranged at the time of booking.













# **Course Certificate(s)**

(1) Internationally recognized Competency Certificates and Plastic Wallet Cards will be issued to participants who completed a minimum of 80% of the total tuition hours and successfully passed the exam at the end of the course. Successful candidate will be certified as a "Certified HAZOP Leader". Certificates are valid for 5 years.

#### Recertification is FOC for a Lifetime.

# **Sample of Certificates**

The following are samples of the certificates that will be awarded to course participants:-




























(2) Official Transcript of Records will be provided to the successful delegates with the equivalent number of ANSI/IACET accredited Continuing Education Units (CEUs) earned during the course























#### **Certificate Accreditations**

Certificates are accredited by the following international accreditation organizations:-

• ACCREDITED PROVIDER

The International Accreditors for Continuing Education and Training (IACET - USA)

Haward Technology is an Authorized Training Provider by the International Accreditors for Continuing Education and Training (IACET), 2201 Cooperative Way, Suite 600, Herndon, VA 20171, USA. In obtaining this authority, Haward Technology has demonstrated that it complies with the **ANSI/IACET 2018-1 Standard** which is widely recognized as the standard of good practice internationally. As a result of our Authorized Provider membership status, Haward Technology is authorized to offer IACET CEUs for its programs that qualify under the **ANSI/IACET 2018-1 Standard**.

Haward Technology's courses meet the professional certification and continuing education requirements for participants seeking **Continuing Education Units** (CEUs) in accordance with the rules & regulations of the International Accreditors for Continuing Education & Training (IACET). IACET is an international authority that evaluates programs according to strict, research-based criteria and guidelines. The CEU is an internationally accepted uniform unit of measurement in qualified courses of continuing education.

Haward Technology Middle East will award **3.0 CEUs** (Continuing Education Units) or **30 PDHs** (Professional Development Hours) for participants who completed the total tuition hours of this program. One CEU is equivalent to ten Professional Development Hours (PDHs) or ten contact hours of the participation in and completion of Haward Technology programs. A permanent record of a participant's involvement and awarding of CEU will be maintained by Haward Technology. Haward Technology will provide a copy of the participant's CEU and PDH Transcript of Records upon request.



#### British Accreditation Council (BAC)

Haward Technology is accredited by the **British Accreditation Council** for **Independent Further and Higher Education** as an **International Centre**. BAC is the British accrediting body responsible for setting standards within independent further and higher education sector in the UK and overseas. As a BAC-accredited international centre, Haward Technology meets all of the international higher education criteria and standards set by BAC.

### Training Methodology

All our Courses are including **Hands-on Practical Sessions** using equipment, State-of-the-Art Simulators, Drawings, Case Studies, Videos and Exercises. The courses include the following training methodologies as a percentage of the total tuition hours:-

30% Lectures

20% Practical Workshops & Work Presentations

30% Hands-on Practical Exercises & Case Studies

20% Simulators (Hardware & Software) & Videos


In an unlikely event, the course instructor may modify the above training methodology before or during the course for technical reasons.

















### **Course Instructor(s)**

This course will be conducted by the following instructor(s). However, we have the right to change the course instructor(s) prior to the course date and inform participants accordingly:



Mr. John Burnip, CSA, SMT, PSS, EHS, SAC, STS, IOSH, OSHA, NEBOSH-ENV, NEBOSH-IGC, NEBOSH-IFC, NEBOSH-PSM, NEBOSH-IOG, TechIOSH, is a NEBOSH Approved Instructor and a Senior HSE Consultant with over 45 years of practical Offshore & Onshore experience within Oil, Gas, Refinery, Petrochemical and Nuclear industries. His wide experience covers NEBOSH International General Certificate in Occupational Health & Safety, NEBOSH National Certificate in Construction Health & Safety, NEBOSH Environmental Management, Hazardous Materials & Chemicals Handling, PHA, HAZOP, HAZCOM, HAZMAT, HAZID, Hazard & Risk Assessment, Emergency Response Procedures Behavioural

Based Safety (BBS), Confined Space Entry, Fall Protection, Emergency Response, H2S, Safety Management System (ISO 45001), Accident/Incident Investigation System and Report PSM, Risk Assessment, SCE FMEA Failure Investigations, Site Management Safety Training (SMSTS), Occupational Health & Safety and Industrial Hygiene, Crisis Management & Damage Control in Oil & Gas Industry, Enhancing HSSE Safety Performance & Effectiveness, Overhead & Gantry Crane Safety, HSSE Principles & Practices Advanced, Quantitative and Qualitative Risk Assessment, IADC/API Mobile Drilling Rig Inspections, Maintenance and Audits, H2s Training and Rescue with Respiratory Equipment, Job Safety Analysis (JSA), Work Permit & First Aid, Project HSE Management System, Spill Prevention & Control, Scaffolding Labelling, Heavy Lifting operations, Cantilevered Hoists, Offshore Operations, Offshore Construction, Basic Offshore Safety Induction & Emergency Training (BOSIET), Onshore Fabrication & Offshore Pipelaying & Hook-Up, Crane Inspection, Crane Operations. Oilfield Startup & Operation, Steel Fabrication, OSHA, ISO 9001, ISO 14001, OHSAS 18001 and IMO (SOLAS) Regulations. Mr. Burnip has greatly contributed in upholding the highest possible levels of safety for numerous International Oil & Gas projects, Generation Systems & Platform Revamp, LPG & Gas Compression, Marine, Offshore and Power Plant Construction. Currently, he is the HSE Advisor of Solvay wherein he is responsible in planning and implementation of the corporate safety program (OSHA codes).

During Mr. Burnip's long career life, he had successfully carried out numerous projects in **Europe**, **North America**, **South America**, **Southeast Asia**, **Middle East** and the **North Sea**. He had worked for Delta Offshore Group, Solvay Asia Pacific, Likpin Dubai, SADRA/DOT, **ZADCO**, **McDermott** International (USA, Qatar, Egypt, India, Oman, Dubai and Abu Dhabi), **PDO**, **Shell**, **ARAMCO**, Salman Field, Leman Offshore Gas Field, GEC, Harland & Wolff PLC Belfast in North Ireland, Howard Doris – Kishorn in Scotland, **Westinghouse** Electric in Brazil and South Korea and **Chevron** Oil in Scotland as the **Commissioning Project Engineer**, **Project & Safety Engineer**, **Estimating Engineer**, **Senior Instrument Engineer**, **Instrument Field Engineer**, **Lead Instrument Engineer**, **Instrument Engineer**, **Emergency Response Training Manager**, **HSE Advisor**, **HSE Instructor**, **HSE Supervisor**, **Instrumentation Specialist**, **Project Coordinator**, **Instrumentation Technician** and **Tank Farm Instrumentation Technician**.

Mr. Burnip has a Bachelor's degree in Business Studies from the Somerset University (UK). He is a Certified/Registered Tutor in NEBOSH Certificate in Environmental Management, NEBOSH International General Certificate, NEBOSH International Certificate in Fire Safety & Risk Management, NEBOSH Process Safety Management Certificate and NEBOSH International Oil & Gas Certificate; a Certified Safety Auditor (SAC); a Certified ISO 45001 Auditor; an Environmental Health and Safety Management Specialist on Fall Protection, Elevated Structures, Material Handling, Trenching & Excavations; a Welding Brazing Safety Technician; a Certified Safety Administrator (CSA) -General Industry; a Safety Manager/Trainer - General Industry; a Petroleum Safety Manager (PSM) -Drilling & Servicing; a Petroleum Safety Specialist (PSS) - Drilling & Servicing; a Safety Planning Specialist; a Safety Training Specialist; a Certified Instructor/Trainer; a Certified Internal Verifier/Assessor/Trainer by the Institute of Leadership & Management (ILM) and further holds a Certificate in Mechanical Engineering Craft Practice from the City & Guilds of London Institute; a NEBOSH Level 3 Construction Certificate (UK); and holds a Cambridge Teaching Certificate. He is a well-regarded member of the National Association of Safety Professionals, the Association of Cost Engineers (UK), Institution of Occupational Safety & Health (TechIOSH) and an Associate Member of World Safety Organization. Further, he has conducted innumerable trainings, workshops and conferences worldwide.

















## **Course Fee**

Doha	<b>US\$ 6,000</b> per Delegate. This rate includes H-STK® (Haward Smart Training Kit), buffet lunch, coffee/tea on arrival, morning & afternoon of each day.
Dubai	<b>US\$ 5,500</b> per Delegate + <b>VAT</b> . This rate includes H-STK® (Haward Smart Training Kit), buffet lunch, coffee/tea on arrival, morning & afternoon of each day.

## **Course Program**

The following program is planned for this course. However, the course instructor(s) may modify this program before or during the course for technical reasons with no prior notice to participants. Nevertheless, the course objectives will always be met:

Day 1

0730 - 0800         Registration & Coffee           0800 - 0815         Welcome & Introduction           0815 - 0830         PRE-TEST	
0815 _ 0830   <b>PRF-TFST</b>	
0013 - 0030   TKL-TL31	
0830 - 0930 PHA-HAZOP Leadership & Management Facilitation & Compet	tency
0930 – 0945   Break	-
Secrets of Successful HAZOP Facilitating & Scribing	
0945 - 1100 Be Prepared • Anticipate Issues • Manage Expectations • C	onsider Pre-
Populating • Stay Focused • Look Ahead • Clarify and Confirm	<ul> <li>Adapt to</li> </ul>
Different Styles • Conclusion	
Building Competency in Internal PHA/HAZOP Leaders	
1100 - 1230 Developing and Maintaining Organization • Developing, Med	asuring and
Maintaining Individual Competency • Content and Goal of Ea	ch Training
Module and Follow-on Coaching	_
1230 – 1245   Break	
Building Competency in Internal PHA/HAZOP Leaders (cont'd)	
1245 - 1420   Case Studies - Examples of Results Achieved on Building Pl	HA/HAZOP
Competency • Acronyms Used • Minimum PHA Leadership	Competency
Requirements within PII	, ,
Recap	
Using this Course Overview, the Instructor(s) will Brief Participan	ts about the
Topics that were Discussed Today and Advise Them of the Topics to b	be Discussed
Tomorrow	
1430 Lunch & End of Day One	

Day 2

_	PHA-HAZOP Leadership & Management, Leadership Principles &
0730 - 0930	Management
	HAZOP Leadership Principles
0930 - 0945	Break
	PHA-HAZOP Leadership & Management, Leadership Principles &
0945 – 1100	Management (cont'd)
	HAZOP Management
	PHA-HAZOP Study Preparations
1100 - 1230	What is Hazard • What is Risk? • Likelihood of Occurrence (Qualitative &
	Quantitative) • Severity Definitions (Qualitative) • Process Hazard Analysis •
	Hazard Reduction Techniques • Risk Assessment Options
1230 - 1245	Break





















1245 – 1315	PHA-HAZOP Study Preparations (cont'd)  8 Steps for Risk Management • Layers of Protection • Triggers for Early Management Risk Review • Information Required for Early Reviews • Prepare for the Review • More Detailed List of Desired Information • Detailed List
1315 – 1420	Fundamentals of Risk Assessment  Hazard Classification & Control ● PSM Summary ● Risk Management ●  What Do we mean by "Risk"? ● As Low as Reasonably Practicable (ALARP) ●  Risk Concepts ● Risk Significance ● 100% Safe?
1420 – 1430	Recap Using this Course Overview, the Instructor(s) will Brief Participants about the Topics that were Discussed Today and Advise Them of the Topics to be Discussed Tomorrow
1430	Lunch & End of Day Two

Dav 3

Day 3	
0730 – 0930	Risk Assessment Process Risk Assessment • When/Why do Risk Assessment? • The Basic Steps of a PRA • The Basic Steps of a QRA • Frequency Analysis • The Fault Tree, The Event, and the Event Tree • Fault Tree Analysis • Sample Event Tree • Sources of Data
0930 - 0945	Break
0945 – 1045	Risk Significance (Measure) Relative vs. Absolute • The Basic Steps of A QRA • Risk Measure • Fatal Accident Rate • Common FAR Figures (UK) • Safety Layer of Protection Analysis • Risk Acceptability Template • Safety Integrity Level • Risk Analysis • Risk Assessment • Fault and Event Trees • Examples of Risk Measures • A Multimedia, Multiple Pathway Exposure Model • HIRA Procedure • Risk Management Without or With Numbers • Risk Management Without Numbers • As Low as Reasonably Practicable • Meaning of ALARP • Definition of ALARP • Levels of Risk and ALARP • Risk Matrix • Risk Significance • Risk Calculator-Easy Program • Risk Acceptance Graph • Hazard Effects Management Process (HEMP) • Bow Tie • The Swiss Cheese Model of Accident Causation (Reason) • Safety Management Based on the Reason Model • Safety Management Cycle • The Basic Steps of a QRA • Acceptability of Risk • Risk Mitigation
1045 - 1115	HAZID (Hazard Identification) Introduction-HAZID (Hazard Identification) ● The Basic Steps of a PHA ● The Basic Steps of a QRA
1115 - 1230	Consequence Analysis  The Basic Steps of QRA • Consequence Analysis Process • Consequence  Analysis Involves Estimating • Computer Models • The Basic Steps of a PHA •  HAZID equirements • HAZID Approach • Consultation
1230 – 1245	Break
1245 – 1420	Conducting the HAZID  HAZID Team Selection • HAZID Study Team • HAZID Team Planning •  Conducting the HAZID - Consider the Past, Present and Future • Conducting the HAZID - HAZID Process • HAZID Techniques • Checklists
1420 - 1430	Recap Using this Course Overview, the Instructor(s) will Brief Participants about the Topics that were Discussed Today and Advise Them of the Topics to be Discussed Tomorrow  Level S. Field of Day Times
1430	Lunch & End of Day Three





















Day 4

Day 4	
	Conducting the HAZID (cont'd)
0730 – 0800	Brainstorm • What if • HAZOP • Task Analysis • Fault Tree Analysis •
	Review and Revision • Sources of Additional Information
0800 – 0945	The PHA-HAZOP Study Team
	The PHA Team ● Selection of the Team ● Guidance for PHA Leaders
0945 - 1000	Break
	The HAZOP Study
	Origins and Guidance of HAZOP • Purpose of HAZOP • HAZOP
	Methodology • Most Important Source for study: P & ID Diagram • Example of
1000 1100	Line by Line Study • Objectives of HAZOP Studies • Four Basic Steps for
1000 – 1100	HAZOP Studies • A HAZOP Study has 5 Steps • HAZOP Study Procedures
	• Principle of the HAZOP Examination Phase • Basic Guidewords • Derived
	Guide Word for Deviations • Examination Phase of HAZOP Study • Choosing
	the Parts/Nodes for Study • Choosing the "Parts" for Study
	The HAZOP Study (cont'd)
	Concept of Change Paths • Change Path Concepts • Choosing the Parts/Nodes:
	Guidelines • Deviations Applied to the Change Path • Change Path Example for
1100 1220	Assembly Task • Parts and Elements • Examples of Elements in a Part •
1100 – 1230	Getting Started: Choosing the Parts and the Elements • Creating Deviations •
	Line by Line Study • Creating Deviations: Guideword/Element Matrix Example
	• Elements First Examination Procedure • Guideword First Examination
	Procedure ● HAZOP Procedure
1230 - 1245	Break
1245 - 1300	Video: HAZOP
	Developing of Specific Guidewords & Deviations
1300 – 1330	Process Description • Logical Steps in the Processing of Each Deviations
	Identify Causes, Consequences & Actions for Deviations
	Process Description • Examples of Deviation Test • Complete the Following
	HAZOP Worksheet • Examples of Element First Examination Method •
	Worksheet Formats • Causes of Deviations • Evaluating EUC Risks • Example
1220 1120	of a Safeguard in Place: Boiler Drum Level • Example of a Safeguard in Place:
1330 – 1420	Definitions • Worksheet Example for Drum Level Hazard •
	Recommendation/Actions • Documenting the HAZOP • Conclusions • Points
	to Note for the Examination Work • What is HAZOP? • When to Perform a
	HAZOP? • HAZOP Background • Standards and Guidelines • Types of
	HAZOP
1420 - 1430	Recap
	Using this Course Overview, the Instructor(s) will Brief Participants about the
	Topics that were Discussed Today and Advise Them of the Topics to be Discussed
	Tomorrow
1430	Lunch & End of Day Four
-	

Day 5

Day 5	
	HAZOP Team & Meetings
0730 - 0800	Team Members and Responsibilities • Team Members • How to Be a Good
	HAZOP Participant • HAZOP Meeting • HAZOP Recording
	Process HAZOP
0800 - 0930	Prerequisites • HAZOP Procedure • Modes of Operation • Process HAZOP
	Worksheet • Worksheet Entries















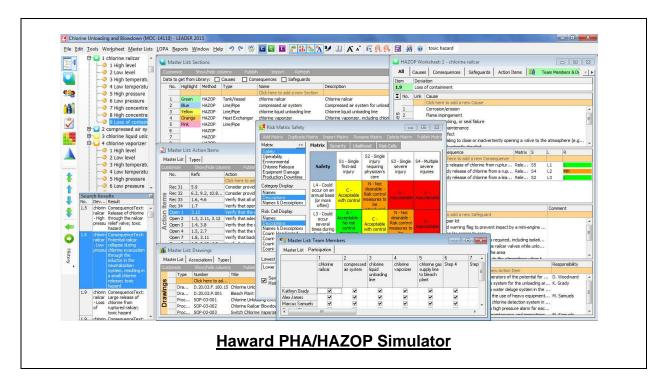




0930 - 0945	Break
0945 – 1100	Process Parameters
	Examples of Process Parameters • Guidewords • Additional Guidewords •
	Guideword + Parameter
	Procedure HAZOP
1100 - 1200	What is a Procedure HAZOP? • Procedure • Guidewords • Alternative
	Guidewords
1200 - 1230	Reporting & Review
1200 - 1230	Report Contents • Review Meetings
1230 – 1245	Break
1245 - 1300	Conclusions
1243 - 1300	HAZOP Results • Advantages • Success Factors • Pitfalls and Objections
	Course Conclusion
1300 – 1315	Using this Course Overview, the Instructor(s) will Brief Participants about the
	Course Topics that were Covered During the Course
1315 – 1415	COMPETENCY EXAM
1415 - 1430	Presentation of Course Certificates
1430	Lunch & End of Course

# Simulator (Hands-on Practical Sessions)

Practical sessions will be organized during the course for delegates to practice the theory learnt. Delegates will be provided with an opportunity to carryout various exercises using our state-of-the-art Haward "PHA/HAZOP" Simulator.



## **Course Coordinator**

Kamel Ghanem, Tel: +971 2 30 91 714, Email: kamel@haward.org







