

<u>COURSE OVERVIEW PE0020</u> <u>Process Equipment Design, Sizing,</u> <u>Selection, Applications & Troubleshooting</u>

Course Title

Process Equipment Design, Sizing, Selection, Applications & Troubleshooting

Course Date/Venue

Session 1: February 18-22, 2024/Oryx Meeting Room, Doubletree By Hilton Doha-Al Sadd, Doha, Qatar Session 2: March 03-07, 2024/Kizkulesi, Crown Plaza Istanbul Asia Hotels & Convention Center, Istanbul, Turkey


(30 PDHs)



Course Reference PE0020

Course Duration/Credits Five days/3.0 CEUs/30 PDHs

Course Description



This practical and highly-interactive course includes various practical sessions and exercises. Theory learnt will be applied using our state-of-the-art simulators.

This state-of-the-art course is designed to provide a comprehensive understanding of process equipment design concepts and techniques. Process design methods and criteria are presented and discussed to familiarize engineers with practical techniques for selection, sizing and design of process equipment for refineries, petrochemical and related oil and gas processing plants.

During the course period, participants will be trained on rules-of-thumb short-cut methods. and example problems on the course topics, which include process categories constraints: hydrocarbon design, & properties, parameters and definitions; development of process design data & methods; engineering flow diagrams & specifications; sizing, selection & design of major process equipment; mechanical & safety aspects; cost estimating; and process design specification packages.



PE0020 - Page 1 of 9 PE0020-02-24|Rev.577|14 January 2024





In addition to basic calculation procedures for design and rating of process equipment, design approaches in revamp of existing plant facilities are also discussed and guidelines provided. Each session will be conducted in a lecture/discussion format designed to provide intensive instruction and guidance.

Course Objectives

Upon the successful completion of this course, each participant will be able to:

- Apply proper principles, procedures and techniques in the design, sizing, selection, application and troubleshooting of process equipments
- Calculate, evaluate and compile basic process data essential for design of process equipment and plant
- Perform evaluations of existing equipment designs and revamp methods
- Prepare comprehensive process design specification document package
- Prepare scoping cost estimates and conduct evaluations of equipment and contractors' design proposals
- Maintain and troubleshoot process equipment and solve their related problems

Exclusive Smart Training Kit - H-STK[®]



Participants of this course will receive the exclusive "Haward Smart Training Kit" (H-STK[®]). The H-STK[®] consists of a comprehensive set of technical content which includes **electronic version** of the course materials conveniently saved in a **Tablet PC**.

Who Should Attend

This course is intended for process engineers engaged in the design of new process equipment and revamp of existing plants and who also in-charge of troubleshooting and maintaining of such equipment. The course is also recommended for mechanical, equipment and project engineers who wish to learn basic principles of process design and process equipment and who are willing to troubleshoot and maintain such equipment.

Training Methodology

All our Courses are including **Hands-on Practical Sessions** using equipment, Stateof-the-Art Simulators, Drawings, Case Studies, Videos and Exercises. The courses include the following training methodologies as a percentage of the total tuition hours:-

30% Lectures

- 20% Practical Workshops & Work Presentations
- 30% Hands-on Practical Exercises & Case Studies
- 20% Simulators (Hardware & Software) & Videos

In an unlikely event, the course instructor may modify the above training methodology before or during the course for technical reasons.



PE0020 - Page 2 of 9





Course Certificate(s)

Internationally recognized certificates will be issued to all participants of the course who completed a minimum of 80% of the total tuition hours.

Certificate Accreditations

Certificates are accredited by the following international accreditation organizations:-

The International Accreditors for Continuing Education and Training
 (IACET - USA)

Haward Technology is an Authorized Training Provider by the International Accreditors for Continuing Education and Training (IACET), 2201 Cooperative Way, Suite 600, Herndon, VA 20171, USA. In obtaining this authority, Haward Technology has demonstrated that it complies with the **ANSI/IACET 2018-1 Standard** which is widely recognized as the standard of good practice internationally. As a result of our Authorized Provider membership status, Haward Technology is authorized to offer IACET CEUs for its programs that qualify under the **ANSI/IACET 2018-1 Standard**.

Haward Technology's courses meet the professional certification and continuing education requirements for participants seeking **Continuing Education Units** (CEUs) in accordance with the rules & regulations of the International Accreditors for Continuing Education & Training (IACET). IACET is an international authority that evaluates programs according to strict, research-based criteria and guidelines. The CEU is an internationally accepted uniform unit of measurement in qualified courses of continuing education.

Haward Technology Middle East will award **3.0 CEUs** (Continuing Education Units) or **30 PDHs** (Professional Development Hours) for participants who completed the total tuition hours of this program. One CEU is equivalent to ten Professional Development Hours (PDHs) or ten contact hours of the participation in and completion of Haward Technology programs. A permanent record of a participant's involvement and awarding of CEU will be maintained by Haward Technology. Haward Technology will provide a copy of the participant's CEU and PDH Transcript of Records upon request.



British Accreditation Council (BAC)

Haward Technology is accredited by the **British Accreditation Council** for **Independent Further and Higher Education** as an **International Centre**. BAC is the British accrediting body responsible for setting standards within independent further and higher education sector in the UK and overseas. As a BAC-accredited international centre, Haward Technology meets all of the international higher education criteria and standards set by BAC.

Accommodation

Accommodation is not included in the course fees. However, any accommodation required can be arranged at the time of booking.



PE0020 - Page 3 of 9





Course Instructor(s)

This course will be conducted by the following instructor(s). However, we have the right to change the course instructor(s) prior to the course date and inform participants accordingly:



Mr. Mike Poulos, MSc, BSc, is a Senior Process Engineer with over 35 years of industrial experience within the Utilities, Refinery, Petrochemical and Oil & Gas industries. His expertise lies extensively in the areas of Process Equipment Design & Troubleshooting, Petroleum Processing, Process Design Specifications, Process Calculation Methods, Equipment Sizing & Selection, Piping, Pumps, Compressors, Heat Exchangers, Air Coolers, Direct-Fired Heaters, Process Vessels, Fractionator Columns, Reactors,

Ancillary Equipment, Mechanical & Safety Aspects. Cost Estimation, Commissioning & Start-Up, Production & Cost Reduction, Reactor Building Ventilation System, PVC Initiators Storage Bunkers, PVC Modernization & Expansion, PVC Reactor, PVC Plant Reactors Pre-Heating, PVC Plant Start-Up & Commissioning, PVC Plant Shutdown, PVC Driers Automation, VCM Recovery, VCM Sphere Flooding System, VCM Storage Tanks, Steam Tripping Facilities, Solvents Plant Automation Commissioning & Start-Up and Inferential Properties System. Further, he is also wellversed in Advanced Process Control Technology, Designing Process Plant Fail-Safe Systems, Quantitative Risk Assessment, On-Line Statistical Process Control, Principles and Techniques of Contemporary Management, Rosemount RS3, Polymer Additives, Polymer Reaction Engineering, Polymer Rheology and Processing, GRID Management and Batch Process Engineering.

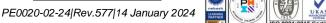
During his career life, Mr. Poulos held significant positions as the **Chemical Plants Technology Engineer**, **PVC Plant Production Engineer**, **PVC Plant Shutdown Coordinator**, **PVC Plant/CC Solvents Plants Acting Section Head** and **Chemical Distribution Section Head** from Hellenic Petroleum, wherein he was responsible for the development of integrated system.

Mr. Poulos has Master and Bachelor degrees in Chemical Engineering from the University of Massachusetts and Thessaloniki Polytechnic respectively. Further, he is a Certified Instructor/Trainer, a and a member of the Greek Society of Chemical Engineers and Greek Society of Engineers.

Course Fee

Doha	US\$ 6,000 per Delegate. This rate includes H-STK [®] (Haward Smart Training Kit), buffet lunch, coffee/tea on arrival, morning & afternoon of each day.
Istanbul	US\$ 6,000 per Delegate + VAT . This rate includes Participants Pack (Folder, Manual, Hand-outs, etc.), buffet lunch, coffee/tea on arrival, morning & afternoon of each day.









Course Program

The following program is planned for this course. However, the course instructor(s) may modify this program before or during the course for technical reasons with no prior notice to participants. Nevertheless, the course objectives will always be met:

Day 1

Registration & Coffee
Welcome & Introduction
PRE-TEST
Introduction
Nature of Design • Design Constraints • Design Categories
Break
Petroleum Properties & Definitions
Composition of Petroleum • Petroleum Processing: An Overview •
Hydrocarbon Properties: (Pure Hydrocarbons, Defined Mixtures, Undefined
<i>Mixtures)</i> • <i>Characterization Parameters & Definitions</i>
Development of Process Data
Process Design Tasks & Sequence • Process Calculations Methods: (Empirical
Procedure, Rigorous Procedure)
Break
Development of Process Data (cont'd)
Process Design Simulation Techniques: (Commercial Packages, Equipment
Software, Process Data Packages) • Data Compilation and Presentation:
(Process Flow Diagram, Equipment Data Sheets, Accuracy and Significance)
Recap
Lunch & End of Day One

Day 2

	Equipment Sizing, Selection & Design
0730 - 0930	Process Equipment Categories • Required vs. Calculated Data
0930 - 0945	Break
0000 - 0040	
0945 - 1045	PipingFluid Flow EquationsPressure Loss CategoriesPipe PropertiesSizingCriteriaTwo-Phase FlowSizing MethodsMaintenance &Troubleshooting
	Pumps
	Categories & Types • Performance Characteristics • Key Design Parameters
1045 – 1230	• Calculation Method/Typical Format and Examples • Pump Selection
	Guidelines • Maintenance & Troubleshooting
1230 - 1245	Break
	Compressors
	Categories and Types Compression Process
1245 - 1420	Terminologies • Key Design Parameters • Compressor Control Methods •
	Calculation Method/Typical Format & Examples • Selection Guidelines •
	Maintenance & Troubleshooting
1420 - 1430	Recap
1430	Lunch & End of Day Two



PE0020 - Page 5 of 9





Day 3

0730 - 0930	Heat Exchangers
	<i>Types</i> • <i>Shell-and-Tube Construction – TEMA</i> • <i>Heat Transfer Relation</i> •
	Key Design Considerations, Fouling Factors, Process Applications
0930 - 0945	Break
0945 - 1045	Heat Exchangers (cont'd)
	Reboilers • Calculation Methods – Short-cut with Example • Rating Existing
	Exchangers with Example • Selection Guidelines • Maintenance &
	Troubleshooting
1045 - 1230	Air Coolers
	Types – Forced and Induced Air • Key Design Considerations • Air vs Water
	Cooling • Calculation Procedure – Approximate Method • Maintenance &
	Troubleshooting
1230 - 1245	Break
	Direct-Fired Heaters
1245 - 1330	Types – Size and Configuration • Design Considerations – Process &
	Combustion Control Systems Maintenance & Troubleshooting
1330 - 1420	Process Vessels
	Types & Functions, Design Considerations \bullet Calculation Method & Examples \bullet
	Maintenance & Troubleshooting
1420 – 1430	Recap
1430	Lunch & End of Day Three

Day 4

	Fractionator Columns
0730 - 0930	Fractionator Types: Simple * Complex Columns • Design Methods -
	Process/Hardware • Process Design Procedure/Examples: Simple Column-
	Stabilizer; Complex Column-Crude Column
0930 - 0945	Break
0550 - 0545	Fractionator Columns (cont'd)
0945 - 1045	
	Internals: Trays, Packing/Grids, etc • Hydraulic Criteria • Performance
	Comparison • Process Specification Data Sheets • Maintenance &
	Troubleshooting
1045 - 1130	Reactors
	<i>Fixed-Bed Reactors Types</i> • <i>Design Considerations</i> • <i>Sizing Methods – Press</i>
	Drop Calc Internals Maintenance & Troubleshooting
	Control Valves
1130 - 1230	Types • Design Considerations • Value Sizing • Value Selection •
	Actuator Types • Actuator Selection • Calculation Methods & Examples
1230 - 1245	Break
	Ancillary Equipment
1245 - 1420	Steam Jet Ejectors • Pressure Relief Devices • Maintenance &
	Troubleshooting
1420 - 1430	Recap
1430	Lunch & End of Day Four



PE0020 - Page 6 of 9



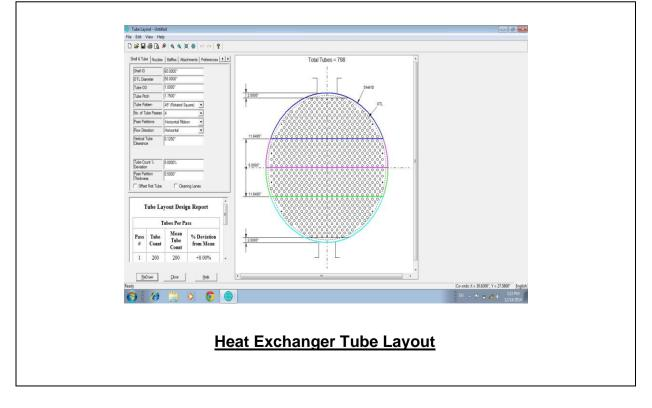


Day 5

w ●
7/1)
w •
ment
•

Simulator (Hands-on Practical Sessions)

Practical sessions will be organized during the course for delegates to practice the theory learnt. Delegates will be provided with an opportunity to carryout various exercises using our state-of-the-art simulators "Heat Exchanger Tube Layout", "Centrifugal Pumps and Troubleshooting Guide 3.0", "SIM 3300 Centrifugal Compressor", "CBT on Compressors", "Valve Sizing Simulator", "Valve Simulator 3.0", "Valvestar 7.2 Simulator", "PRV²SIZE Simulator" and "ASPEN HYSYS" simulator.

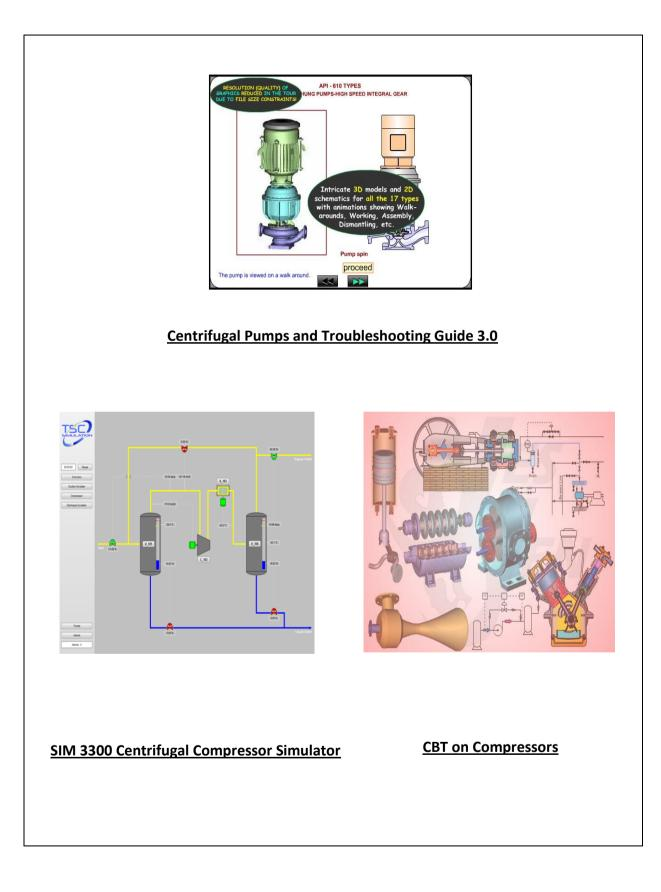




PE0020 - Page 7 of 9 PE0020-02-24|Rev.577|14 January 2024








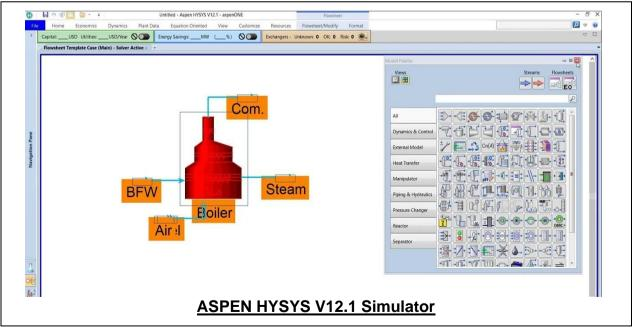


PE0020 - Page 8 of 9 PE0020-02-24|Rev.577|14 January 2024









Course Coordinator

Jaryl Castillo, Tel: +974 4423 1327, Email: jaryl@haward.org



PE0020 - Page 9 of 9

