

COURSE OVERVIEW EE0776-4D

Electrical Equipment: TRANSFORMERS, MOTORS, VARIABLE SPEED DRIVES, GENERATORS, CIRCUIT BREAKERS, SWITCHGEARS & PROTECTIVE SYSTEMS: Selection, Installation, Operation, Testing, Troubleshooting & Maintenance

Course Title

Electrical Equipment: TRANSFORMERS, MOTORS, VARIABLE SPEED DRIVES, GENERATORS, CIRCUIT BREAKERS, SWITCHGEARS & PROTECTIVE SYSTEMS: Selection, Installation, Operation, Testing, Troubleshooting & Maintenance

CEUS

24 PDHs)

Course Reference

EE0776-4D

Course Duration/Credits

Four days/2.4 CEUs/24 PDHs

Course Date/Venue



Session(s)	Date	Venue
1	January 22-25, 2024	Jubail Hall, Signature Al Khobar Hotel, Al Khobar, KSA
2	March 04-07, 2024	Business Center, Concorde Hotel Doha, Doha Qatar
3	June 03-06, 2024	Boardroom 1, Elite Byblos Hotel Al Barsha, Sheikh Zayed Road, Dubai, UAE
4	September 02-05, 2024	Ajman Meeting Room, Grand Millennium Al Wahda Hotel, Abu Dhabi, UAE

Course Description







ilm

BA

iosh

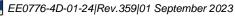
This practical and highly-interactive course includes various practical sessions and exercises. Theory learnt will be applied using our state-of-the-art simulators.

Maximum efficiency, reliability, and longevity of electrical equipment such as the various types of motors, variable-speed drives, transformers, generators, rectifiers, inverters, uninterruptible power systems, circuit breakers, fuses, power station electrical and protective systems are of great concern to many industries. These objectives can only be achieved by understanding the characteristics, selection criteria, common problems and repair techniques, preventive and predictive maintenance.

This course is a MUST for anyone who is involved in the selection, applications, or maintenance of electrical equipment. It provides the latest in technology. The course covers how these equipments operate and provide guidelines and rules that must be followed for a successful operation. Their basic design, operating characteristics, specification, selection criteria, advanced fault detection techniques, critical components as well as all maintenance issues are covered in detail.

EE0776-4D - Page 1 of 10







This course is designed to provide a comprehensive understanding of the various types of motors, variable-speed drives, transformers, generators, rectifiers and inverters, uninterruptable power systems (UPS), circuit breakers, and fuses. Upon the successful completion of this course, participants will be able to specify, select, commission and maintain these equipments for their applications. Further, participants will have enough knowledge to achieve reduced capital, operating and maintenance costs along with increase in efficiency.

Course Objectives

Upon the successful completion of this course, each participant will be able to:-

- Specify, select, install, operate, test, troubleshoot and maintain various types of electrical equipment such as transformers, motors, variable speed drives, generators, circuit breakers, switchgears and protective systems
- Carryout diagnostic testing and inspection, advanced fault detection techniques, critical components, and common failure modes for electrical equipment
- Apply selection criteria, commissioning requirements, predictive and preventive maintenance, reliability, testing and cost estimation for electrical equipment
- Implement the maintenance techniques required to minimize the operating cost and maximize the efficiency, reliability and longevity of electrical equipment

Exclusive Smart Training Kit - H-STK®



Participants of this course will receive the exclusive "Haward Smart Training Kit" (**H-STK**[®]). The **H-STK**[®] consists of a comprehensive set of technical content which includes **electronic version** of the course materials conveniently saved in a **Tablet PC**.

Who Should Attend

This course provides an overview of all significant aspects and considerations of electrical equipment including transformers, motors, variable speed drives, generators, circuit breakers, switchgears and protective systems for engineers and other technical staff who are involved in the selection, installation, operation, testing, troubleshooting or maintenance of such electrical equipment.

Training Methodology

This interactive training course includes the following training methodologies as a percentage of the total tuition hours:-

30% Lectures

- 20% Workshops & Work Presentations
- 30% Case Studies & Practical Exercises
- 20% Software, Simulators & Videos

In an unlikely event, the course instructor may modify the above training methodology before or during the course for technical reasons.



EE0776-4D - Page 2 of 10





Course Certificate(s)

Internationally recognized certificates will be issued to all participants of the course who completed a minimum of 80% of the total tuition hours.

Certificate Accreditations

Certificates are accredited by the following international accreditation organizations: -

The International Accreditors for Continuing Education and Training (IACET - USA)

Haward Technology is an Authorized Training Provider by the International Accreditors for Continuing Education and Training (IACET), 2201 Cooperative Way, Suite 600, Herndon, VA 20171, USA. In obtaining this authority, Haward Technology has demonstrated that it complies with the **ANSI/IACET 2018-1 Standard** which is widely recognized as the standard of good practice internationally. As a result of our Authorized Provider membership status, Haward Technology is authorized to offer IACET CEUs for its programs that qualify under the **ANSI/IACET 2018-1 Standard**.

Haward Technology's courses meet the professional certification and continuing education requirements for participants seeking **Continuing Education Units** (CEUs) in accordance with the rules & regulations of the International Accreditors for Continuing Education & Training (IACET). IACET is an international authority that evaluates programs according to strict, research-based criteria and guidelines. The CEU is an internationally accepted uniform unit of measurement in qualified courses of continuing education.

Haward Technology Middle East will award **2.4 CEUs** (Continuing Education Units) or **24 PDHs** (Professional Development Hours) for participants who completed the total tuition hours of this program. One CEU is equivalent to ten Professional Development Hours (PDHs) or ten contact hours of the participation in and completion of Haward Technology programs. A permanent record of a participant's involvement and awarding of CEU will be maintained by Haward Technology. Haward Technology will provide a copy of the participant's CEU and PDH Transcript of Records upon request.

• *** * BAC

British Accreditation Council (BAC)

Haward Technology is accredited by the **British Accreditation Council** for **Independent Further and Higher Education** as an **International Centre**. BAC is the British accrediting body responsible for setting standards within independent further and higher education sector in the UK and overseas. As a BAC-accredited international centre, Haward Technology meets all of the international higher education criteria and standards set by BAC.

Accommodation

Accommodation is not included in the course fees. However, any accommodation required can be arranged at the time of booking.



EE0776-4D - Page 3 of 10



EE0776-4D-01-24|Rev.359|01 September 2023



Course Instructor(s)

This course will be conducted by the following instructor(s). However, we have the right to change the course instructor(s) prior to the course date and inform participants accordingly:



Mr. Saed Aljundi is a Senior Electrical & Instrumentation Engineer with over 35 years of extensive experience within the Oil & Gas, Power & Water Utilities and other Energy sectors. His expertise widely covers in the areas of **Operational Technology** Cyber Security, System Analysis, Power System Faults, Protection Scheme Components, Current & Voltage Transformers. **Power System** Neutral Grounding, Feeder **Overcurrent** Protection, Starting & Control, Transformer Protection, Generator Protection, Capacitor Protection,

Numerical Relays, SCADA Security, ESD System Analysis & Control, Electrical & Instrumentation, Installation & Inspection, Custody Measurement, Loss Control for Petroleum Products, Process Control & Instrumentation, Fiber Optics Access Network Planning, Electric Power System, Basics of Power System Equipment, Condition Monitoring of Power System Equipment, Power System Control & Stability, Power System Harmonics, Transmission Networks Maintenance Management, Intensive Overhead Transmission Line (OHTL), Transmission Line Networks, Transmission Line Protection, HVDC Transmission & Control, Distribution Networks & Load Forecasting, T&D Load Forecasting Methods, Electrical Load Forecasting & Planning, Electrical Forecasting Techniques, Electrical Drawings & Schematics, Interpretation of Electrical Drawings, Electrical Drawing and Wiring, Electrical Drawings & Control Systems, Electrical Distribution Network, Inspection & Testing in Distribution Networks, Electrical Equipment in Distribution Networks, Electrical Control & Monitoring System, Electrical Transmission & Distribution Network Automation, Substation Maintenance Techniques, Electrical Power Substation, GIS Substation Maintenance, Electrical Substation and Design Testing, Substation Automation Systems & Application, HV Substation Inspection & Reporting, High & Low Voltage Electrical Safety, Electrical Inspection & Testing, Power Cable Testing, Cable Testing & Fault Location, Cable Jointing, Cable & Overhead Line Inspection, Power Generation, Overhead Power Line Construction & Patrolling, Electronic Circuits, Fault Analysis in Electrical Networks, Fault Detection Devices for Emergency Technician, Electrical Fault Analysis, Fault Analysis in Transformers, Electrical Faults & Relay Protection, LV/MV Electrical Safety, Variable Frequency Drives (VFD), Motors & Variable Speed Drives, UPS System & Battery Charger, Circuit Breakers & Switchgears, HV/LV Switching and Isolation, Uninterruptible Power Supply (UPS), AC/DC Troubleshooting, Maintenance Batteries. Generator & Diesel Generator ጼ Troubleshooting, Transformers Troubleshooting & Maintenance, Motors & Variable Speed Drives, Electrical Safety, Heat Loads Calculations, Ducted Spilt & Rooftop Package Air Conditioners and ISO 9001:2008 Quality Management System.

Mr. Saed gained his expertise and experience through several positions as an **Senior Electrical Engineer**, **Project Manager**, **Electrical Project Engineer**, **Electrical Site Engineer**, **Installations Supervisor**, **MEP Estimator**, **Senior Instructor/Lecturer** and **Electrical Engineering Laboratory Instructor** for various companies such as Samara & Yousef Contracting Co., Tanweer Electrical Contracting Co., Sayyar Al-Husseini & Partner for Electromechanical Contracting, Electromechanical Contracting Company (EMCC), Al-Balad Electromechanical Contracting Est., Faculty of Medicine, Damad Hospital, Advanced Modular Power Systems (AMPS), King Saud University and the University of Jordan.

Mr. Saed has a **Bachelor's** degree and **Higher Diploma** in **Electrical & Power Engineering**. Further, he is a **Certified Instructor/Trainer** and has delivered various trainings, seminars, conferences, workshops and courses internationally.



EE0776-4D - Page 4 of 10







Course Fee

Al Khobar	US\$ 4,500 per Delegate + VAT . This rate includes H-STK [®] (Haward Smart Training Kit), buffet lunch, coffee/tea on arrival, morning & afternoon of each day.
Doha	US\$ 4,500 per Delegate. This rate includes H-STK [®] (Haward Smart Training Kit), buffet lunch, coffee/tea on arrival, morning & afternoon of each day.
Dubai	US\$ 4,500 per Delegate + VAT . This rate includes H-STK [®] (Haward Smart Training Kit), buffet lunch, coffee/tea on arrival, morning & afternoon of each day.
Abu Dhabi	US\$ 4,500 per Delegate + VAT . This rate includes H-STK [®] (Haward Smart Training Kit), buffet lunch, coffee/tea on arrival, morning & afternoon of each day

Course Program

The following program is planned for this course. However, the course instructor(s) may modify this program before or during the course for technical reasons with no prior notice to participants. Nevertheless, the course objectives will always be met:

Day 1		
0730 - 0800	Registration & Coffee	
0800 - 0815	Welcome & Introduction	
0815 - 0830	PRE-TEST	
0830 - 0930	<i>Fundamentals of Electric Systems</i> <i>Capacitors</i> • <i>Current & Resistance</i> • <i>The Magnetic Field</i> • <i>Faraday's Law of</i> <i>Induction</i> • <i>Lenz's Law</i> • <i>Inductance</i> • <i>Alternating Currents</i> • <i>Three-</i> <i>Phase System</i>	
0930 - 0945	Break	
0945 – 1030	Introduction to Machinery PrinciplesElectric Machines & Transformers • Common Terms & Principles • TheMagnetic Field • Magnetic Behavior of Ferromagnetic Materials • Faraday'sLaw - Induced Voltage From a Magnetic Field Changing with Time • Core LossValues • Permanent Magnets • Production of Induced Force on a Wire •Induced Voltage on a Conductor Moving in a Magnetic Field	
1030 – 1130	TransformersImportance of TransformersTypes & Construction of TransformersTheIdeal TransformerImpedance Transformation Through a Transformer•Analysis of Circuits Containing Ideal Transformers• Theory of Operation ofReal Single-Phase Transformers• The Voltage Ratio Across a Transformer•• The Nagnetizing Current in a Real Transformer• The Dot Convention• The Equivalent Circuit of a Transformer• The Transformer Voltage Regulation &Efficiency• The Autotransformer• Three-Phase Transformers• Transformer Ratings	
1130 – 1230	Transformer Components & MaintenanceIntroduction, Classification of TransformersMain Components of a PowerTransformerTypesFeatures of InsulationForcesCause ofTransformer FailuresTransformer OilGas RelayRelief DevicesInterconnection with the Grid	
1230 - 1245	Break	



EE0776-4D - Page 5 of 10





1245 - 1330	AC Machine Fundamentals The Rotating Magnetic Field • The Induced Voltage in AC Machines • The Induced Torque in a Three-Phase Machine • Winding Insulation in AC Machines • AC Machine Power Flow & Losses
1330 – 1420	Induction MotorsInduction Motor Construction • Basic Induction Motor Concepts • TheEquivalent Circuit of an Induction Motor • Losses & The Power-Flow Diagram• Induction Motor Torque-Speed Characteristics • Control of MotorCharacteristics By Squirrel-Cage Rotor Design • Starting Induction Motors
1420 - 1430	Recap
1430	Lunch & End of Day One

Day 2

0730 - 0830	Speed Control of Induction Motors
	Speed Control by Changing the Line Frequency • Speed Control by Changing
	the Line Voltage • Speed Control by Changing the Rotor Resistance • Solid-
	State Induction Motor Drives • Motor Protection • The Induction Generator
	Induction Motor Ratings
	Maintenance of Motors
	Characteristics of Motors • Enclosures & Cooling Methods • Application Data
0830-0900	• Design Characteristics • Insulation of AC Motors • Failures in Three-Phase
	Stator Windings • Predictive Maintenance • Motor Troubleshooting • Diagnostic Testing for Motors • Repair & Refurbishment of AC Induction
	Motors • Failures in Three-Phase Stator Windings
	Power Electronics, Rectifiers & Pulse-Width Modulation Inverters
	Introduction to Power Electronics • Power Electronics Components • Power &
	Speed Comparison of Power Electronic Components • Basic Rectifier Circuits •
0900 - 0930	Filtering Rectifier Output • Pulse Circuits • A Relaxation Oscillator Using a
	PNPN Diode • Pulse Synchronization • Voltage Variation By AC Phase
	Control • The Effect of Inductive Loads on Phase Angle Control • Inverters
0930 - 0945	Break
	Variable Speed Drives
	Basic Principles of AC Variable Speed Drivers (VSD'S) • Inverters • Input
	Power Converter (Rectifier) • DC Link Energy • Output IGBT Inverter,
	Input Sources for Regeneration or Dynamic • Regeneration • PWM-2
0945 – 1030	Considerations • Transients • Harmonics Power Factor & Failures •
0945 - 1050	Thyristor Failures & Testing • AC Drive Application Issues • AC Power
	Factor • IGBT Switching Transients • Cabling Details For AC Drives •
	Cable • Motor Bearing Currents • Summary of Application Rules For AC
	Drives • Selection Criteria of VSD's • Maintenance • Common Failure
	Modes Motor Application Guidelines
	Synchronous Machines
1030 - 1130	Physical Description • Pole Pitch: Electrical Degrees • Airgap & Magnetic
	Circuit of a Synchronous Machine • Synchronous Machine Windings • Field
	Excitation • No-Load & Short-Circuit Values • Torque Tests • Excitation of
	a Synchronous Machine • Machine Losses
1130 - 1145	Break



EE0776-4D - Page 6 of 10





	Synchronous Generators
1145 – 1330	Synchronous Generator Construction • The Speed of Rotation of a Synchronous
	Generator • The Internal Generated Voltage of a Synchronous Generator • The
	Equivalent Circuit of a Synchronous Generator • The Phasor Diagram of a
	Synchronous Generator • Power & Torque in Synchronous Generators • The
	Synchronous Generator Operating Alone • Parallel Operation of AC Generators
	Operation of Generators in Parallel with Large Power Systems Synchronous
	Generator Ratings • Synchronous Generator Capability Curves • Short-Time
	Operation & Service Factor
	Generator Components, Auxiliaries & Excitation
	Introduction, The Rotor, Turbine-Generator Components, Cooling Systems, Shaft
1330 - 1420	Seals & Seal Oil Systems, Stator Winding Water Cooling Systems, Other
	Cooling Systems, Excitation, The Voltage Regulator, The Power System
	Stabilizer, Characteristics of Generator Exciter Power Systems (GEP), Generator
	Operation
1420 - 1430	Recap
1430	Lunch & End of Day Two

Day 3

Day 3		
0720 0020	Generator Main Connections	
0730 – 0830	Introduction • Isolated Phase Bus Bar Circulatory Currents • System	
	Description	
0830- 0900	Performance & Operation of Generators	
	Generator Systems • Condition Monitoring • Operational Limitations • Faul	
	Conditions	
0900 - 0930	Break	
	Generator Surveillance & Testing	
	Generator Operational Checks (Surveillance & Monitoring) • Generato	
	Diagnostic Testing • Insulation Resistance & Polarization Index • DC Hipo	
0930 - 0945	Test • AC Tests for Stator Windings • Synchronous Machine Rotor Winding	
0550 - 0545	• Partial Discharge Tests • Low Core Flux Test (EL-CID) • Mechanical Test	
	0	
	• Groundwall Insulation • Rotor Winding • Turn Insulation • Slow Wedge	
	& Bracing • Stator & Rotor Cores	
	Generator Inspection & Maintenance	
0945 - 1030	On-Load Maintenance & Monitoring • Off-Load Maintenance • Generato	
	Testing	
	Generator Operational Problems, & Refurbishment Options	
	Typical Generator Operational Problems • Generator Rotor Reliability & Lif	
1030 – 1130	Expectancy • Generator Rotor Refurbishment • Types of Insulation	
	Generator Rotor Modifications • Upgrades & Uprates • High Speed Balancing	
	• Flux Probe Test	
1130 - 1145	Break	
	Circuit Breakers	
	Theory of Circuit Interruption • Physics of Arc Phenomena • Circuit Breake	
1145 - 1330	Rating • Conventional Circuit Breakers • Methods for Increasing Ar	
1145 - 1550	Resistance • Plain Break Type • Magnetic Blow-out Type • Arc Splitter Typ	
	• Application • Oil Circuit Breakers • Recent Developments in Circuit	
	Breakers	
1330 - 1420	Fuses	
	Types of Fuses • Features of Current Limiting Fuses • Advantages of Fuse	
	Over Circuit Breakers	
1420 – 1430	Recap	
1430	Lunch & End of Day Three	
	EE0776-4D - Page 7 of 10	
	n 💿 🚺 🚺 🕹 🖾 🕹 🖓 💏 🕺 🖉 💦	



EE0776-4D-01-24|Rev.359|01 September 2023







Day 4	
0730 - 0830	BearingsTypes of BearingsStatistical Nature of Bearing LifeMaterials & FinishSizes of BearingsTypes of Roller BearingsThrust BearingsLubrication
0830 - 0930	Used Oil Analysis Proper Lube Oil Sampling Technique • Test Description & Significance • Visual & Sensory Inspection • Chemical & Physical tests • Summary
0930 - 0945	Break
0945 - 1100	Vibration AnalysisThe Application of Sine Waves to Vibration • Multimass Systems • Resonance• Logarithms & Decibels (db) • The Use of Filtering • VibrationInstrumentation • Time Domain • Frequency Domain • Machinery Example• Vibration Analysis • Resonant Frequency • Vibration Severity
1100 – 1230	Power Station Electrical Systems & Design RequirementsIntroductionSystem RequirementsElectrical System DescriptionSystem PerformancePower Plant Outages & FaultsUninterruptiblePower Supply (UPS) SystemsDC Systems
1230 - 1245	Break
1245 - 1315	Power Station Protective SystemsIntroduction • Design Criteria • Generator Protection • DC TrippingSystems
1315 - 1345	Frequently Asked Questions Fundamentals of Electric Systems • Introduction to Machinery Principles • Transformers • Transformer Components & Maintenance • Interconnection With the Grid • AC Machine Fundamentals • Induction Motors • Speed Control of Induction Motors • Maintenance of Motors • Variable Speed Drives • Synchronous Generators • Generator Components • Auxiliaries, & Excitation
1345 - 1400	Course Conclusion
1400 - 1415	POST-TEST
1415 - 1430	Presentation of Course Certificates
1430	Lunch & End of Course



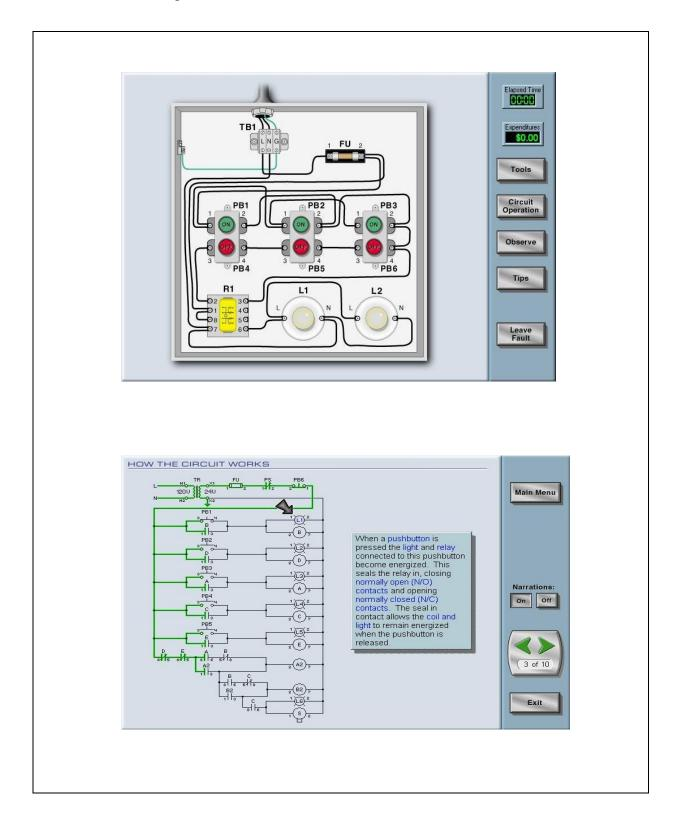
EE0776-4D - Page 8 of 10





Simulators (Hands-on Practical Sessions)

Practical sessions will be organized during the course for delegates to practice the theory learnt. Delegates will be provided with an opportunity to carryout various exercises using our state-of-the-art "Troubleshooting Electrical Circuits V4.1 Simulator" and "Lab Volt Testing Device".

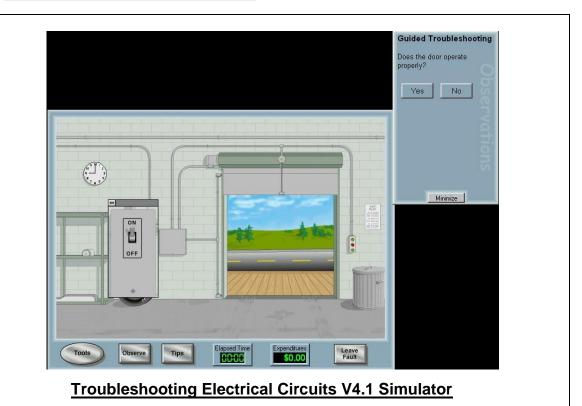




EE0776-4D - Page 9 of 10









<u>Course Coordinator</u> Kamel Ghanem, Tel: +971 2 30 91 714, Email: <u>kamel@haward.org</u>



EE0776-4D - Page 10 of 10

