

COURSE OVERVIEW PE0010 Oil & Gas Movement, Storage & Marine Terminal Operation

Course Title

Oil & Gas Movement, Storage & Marine Terminal Operation

Course Date/Venue

Session 1: March 03-07, 2024/Veranda Meeting Room, Arjaan by Rotana Hotel, Dubai Media City, Al Sufouh 2, Dubai, UAE Session 2: April 21-25, 2024/Küçükyalı Meeting Room, Crowne Plaza Istanbul - Harbiye, an IHG Hotel, Istanbul, Turkey

Course Reference

Course Duration/Credits

Five days/3.0 CEUs/30 PDHs

Course Description









This practical and highly-interactive course includes various practical sessions and exercises. Theory learnt will be applied using our state-of-the-art simulators.

This course is designed to provide participants with a complete and up-to-date overview of the oil movement, storage and troubleshooting in modern refineries, process plants, oil/gas fields and marine terminals. It covers oil and gas transportation from the production fields to the refinery, process plant or the exporting facilities through land or sea.

Participants of the course will be able to identify the different types of tank; review and improve the operation of a tank farm; illustrate the process of gas freeing of tanks and vessels; determine the various methods of gauging tanks; and employ crude oil processing in modern refineries, marine terminals and oil plants.

The course will also cover LPG refrigeration; handling and bulk storage; terminal custody transfer, tank calibration and strapping, tank gauging technique, pulse radar and continuous wave radar and temperature compensation; leak detection system, the correct system, reliability, sensitivity, leak localization, pipeline observer and leakage classifier; production losses and the types of leaks; fatigue crack, stress corrosion cracking, surged induced vibration and meter performance; marine terminal and SPM operations; various product specifications; blending; tank mixing; meters and meter proving; crude oil and leaded gasoline tanks cleaning; and static electricity including its importance in oil movement, storage and troubleshooting.







Finally, the course will identify the oil spill emergencies; review the operation and cathodic protection of gas transmission lines; explain the pigging of crude and gas pipelines; demonstrate the process of ship loading; recognize the role and the importance of quality assurance, control and work permit system; discuss the ship shore interface; and apply the supervision, control and communication as well as the discussion prior to cargo transfer, ship shore check list and firefighting.

Course Objectives

Upon the successful completion of this course, each participant will be able to:-

- Apply a comprehensive overview of the oil movement and storage operations in refineries, process plants, oil/gas fields and marine terminals
- Acquire knowledge on oil production, recovery, dehydration and desalting and understand the description and installation of a tank farm
- Identify the different types of tank and review and improve the operation of a tank farm
- Illustrate the process of gas freeing of tanks and vessels and determine the various methods of gauging tanks
- Employ crude oil processing in modern refineries, marine terminals and oil plants and discuss LPG refrigeration, handling and bulk storage
- Implement terminal custody transfer and carryout tank calibration and strapping, tank gauging technique, pulse radar and continuous wave radar and temperature compensation
- Carryout leak detection system, find the correct system and recognize reliability, sensitivity, leak localisation, pipeline observer and leakage classifier
- Monitor and control production losses and identify the types of leaks
- Define fatigue crack, stress corrosion cracking, surged induced vibration and meter performance
- Describe marine terminal and SPM operations and explain the various product specifications
- Perform blending, tank mixing, meters and meter proving and cleaning of crude oil and leaded gasoline tanks
- Discuss static electricity and recognize its importance in oil movement, storage and troubleshooting
- Identify oil spill emergencies and review the operation and cathodic protection of gas transmission lines
- Increase knowledge on pigging of crude and gas pipelines and demonstrate the process of ship loading
- Recognize the role and importance of quality assurance, control and work permit system
- Discuss ship shore interface and apply supervision, control and communication as well as discussion prior to cargo transfer, ship shore check list and firefighting







Exclusive Smart Training Kit - H-STK[®]



Participants of this course will receive the exclusive "Haward Smart Training Kit" (H-STK[®]). The H-STK[®] consists of a comprehensive set of technical content which includes electronic version of the course materials, sample video clips of the instructor's actual lectures & practical sessions during the course conveniently saved in a Tablet PC.

Who Should Attend

This course provides an overview of all significant aspects and considerations of oil movement, storage and troubleshooting for process, production, operation, oil movement and storage engineers, managers, supervisors and other technical staff dealing with oil movement and storage in refineries, process plants, oil/gas fields, marine terminals and other exporting facilities.

Training Methodology

All our Courses are including **Hands-on Practical Sessions** using equipment, State-of-the-Art Simulators, Drawings, Case Studies, Videos and Exercises. The courses include the following training methodologies as a percentage of the total tuition hours:-

- 30% Lectures
- 20% Practical Workshops & Work Presentations
- 30% Hands-on Practical Exercises & Case Studies
- 20% Simulators (Hardware & Software) & Videos

In an unlikely event, the course instructor may modify the above training methodology before or during the course for technical reasons.

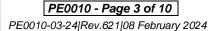
Course Fee

Dubai	US\$ 7,500 per Delegate + VAT . This rate includes H-STK [®] (Haward Smart Training Kit), buffet lunch, coffee/tea on arrival, morning & afternoon of each day.
Istanbul	US\$ 8,000 per Delegate + VAT . This rate includes Participants Pack (Folder, Manual, Hand-outs, etc.), buffet lunch, coffee/tea on arrival, morning & afternoon of each day.

Accommodation

Accommodation is not included in the course fees. However, any accommodation required can be arranged at the time of booking.









Course Certificate(s)

Internationally recognized certificates will be issued to all participants of the course who completed a minimum of 80% of the total tuition hours.

Certificate Accreditations

Certificates are accredited by the following international accreditation organizations: -

The International Accreditors for Continuing Education and Training (IACET - USA)

Haward Technology is an Authorized Training Provider by the International Accreditors for Continuing Education and Training (IACET), 2201 Cooperative Way, Suite 600, Herndon, VA 20171, USA. In obtaining this authority, Haward Technology has demonstrated that it complies with the **ANSI/IACET 2018-1 Standard** which is widely recognized as the standard of good practice internationally. As a result of our Authorized Provider membership status, Haward Technology is authorized to offer IACET CEUs for its programs that qualify under the **ANSI/IACET 2018-1 Standard**.

Haward Technology's courses meet the professional certification and continuing education requirements for participants seeking **Continuing Education Units** (CEUs) in accordance with the rules & regulations of the International Accreditors for Continuing Education & Training (IACET). IACET is an international authority that evaluates programs according to strict, research-based criteria and guidelines. The CEU is an internationally accepted uniform unit of measurement in qualified courses of continuing education.

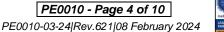
Haward Technology Middle East will award **3.0 CEUs** (Continuing Education Units) or **30 PDHs** (Professional Development Hours) for participants who completed the total tuition hours of this program. One CEU is equivalent to ten Professional Development Hours (PDHs) or ten contact hours of the participation in and completion of Haward Technology programs. A permanent record of a participant's involvement and awarding of CEU will be maintained by Haward Technology. Haward Technology will provide a copy of the participant's CEU and PDH Transcript of Records upon request.

• **BAC**

British Accreditation Council (BAC)

Haward Technology is accredited by the **British Accreditation Council** for **Independent Further and Higher Education** as an **International Centre**. BAC is the British accrediting body responsible for setting standards within independent further and higher education sector in the UK and overseas. As a BAC-accredited international centre, Haward Technology meets all of the international higher education criteria and standards set by BAC.









Course Instructor(s)

This course will be conducted by the following instructor(s). However, we have the right to change the course instructor(s) prior to the course date and inform participants accordingly:

(1) Mr. Mike Poulos: March 03-07, 2024



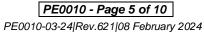
Mr. Mike Poulos, MSc, BSc, is a Senior Process Engineer with over 35 years of industrial experience within the Utilities, Refinery, Petrochemical and Oil & Gas industries. His expertise lies extensively in the areas of Process Plant Performance & Efficiency, Process Plant Troubleshooting & Engineering Problem Solving, Process Plant Monitoring, Catalyst Selection & Production Optimization, Operations Abnormalities & Plant Upset, Process Plant Start-up &

Commissioning, Process Equipment Design & Troubleshooting, Petroleum Processing, Process Design Specifications, Process Calculation Methods, Equipment Sizing & Selection, Piping, Pumps, Compressors, Heat Exchangers, Air Coolers, Direct-Fired Heaters, Process Vessels, Fractionator Columns, Reactors, Ancillary Equipment, Mechanical & Safety Aspects, Cost Estimation, Commissioning & Start-Up, Production & Cost Reduction, Reactor Building Ventilation System, PVC Initiators Storage Bunkers, PVC Modernization & Expansion, PVC Reactor, PVC Plant Reactors Pre-Heating, PVC Plant Start-Up & Commissioning, PVC Plant Shutdown, PVC Driers Automation, VCM Recovery, VCM Sphere Flooding System, VCM Storage Tanks, Steam Tripping Facilities, Solvents Plant Automation Commissioning & Start-Up and Inferential Properties System. Further, he is also well-versed in Advanced Process Control Technology, Designing Process Plant Fail-Safe Systems, Quantitative Risk Assessment, On-Line Statistical Process Control, Principles and Techniques of Contemporary Management, Rosemount RS3, Polymer Additives, Polymer Reaction Engineering, Polymer Rheology and Processing, GRID Management and Batch Process Engineering.

During his career life, Mr. Poulos held significant positions as the **Chemical Plants Technology Engineer**, **PVC Plant Production Engineer**, **PVC Plant Shutdown Coordinator**, **PVC Plant/CC Solvents Plants Acting Section Head** and **Chemical Distribution Section Head** from Hellenic Petroleum, wherein he was responsible for the development of integrated system.

Mr. Poulos has Master and Bachelor degrees in Chemical Engineering from the University of Massachusetts and Thessaloniki Polytechnic respectively. Further, he is a Certified Instructor/Trainer, a and a member of the Greek Society of Chemical Engineers and Greek Society of Engineers.









OR,

(2) Mr. Mervyn Frampton: April 21-25, 2024



Mr. Mervyn Frampton is a Senior Process Engineer with over 30 years of industrial experience within the Oil & Gas, Refinery, Petrochemical and Utilities industries. His expertise lies extensively in the areas of Process Troubleshooting, Distillation Towers, Fundamentals of Distillation for Engineers, Distillation Operation and Troubleshooting, Advanced Distillation Troubleshooting, Distillation Technology, Vacuum Distillation, Distillation Column Operation &

Control, Oil Movement Storage & Troubleshooting, Process Equipment Design, Applied Process Engineering Elements, Process Plant Optimization, Revamping & Debottlenecking, Process Plant Troubleshooting & Engineering Problem Solving, Process Plant Monitoring, Catalyst Selection & Production Optimization, Operations Abnormalities & Plant Upset, Process Plant Start-up & Commissioning, Clean Fuel Technology & Standards, Flare, Blowdown & Pressure Relief Systems, Oil & Gas Field Commissioning Techniques, Pressure Vessel Operation, Gas Processing, Chemical Engineering, Process Reactors Start-Up & Shutdown, Gasoline Blending for Refineries, Urea Manufacturing Process Technology, Continuous Catalytic **De-Sulfurization** Reformer (CCR),Technology, Advanced Operational & Troubleshooting Skills, Principles of Operations Planning, Rotating Equipment Maintenance & Troubleshooting, Hazardous Waste Management & Pollution Prevention, Heat Exchangers & Fired Heaters Operation & Troubleshooting, Energy Conservation Skills, Catalyst Technology, Refinery & Process Industry, Chemical Analysis, Process Plant, Commissioning & Start-Up, Alkylation, Hydrogenation, Dehydrogenation, Isomerization, Hydrocracking & De-Alkylation, Fluidized Catalytic Cracking, Catalytic Hydrodesulphuriser, Kerosene Hydrotreater, Thermal Cracker, Catalytic Reforming, Polymerization, Polyethylene, Polypropylene, Pilot Water Treatment Plant, Gas Cooling, Cooling Water Systems, Effluent Systems, Material Handling Systems, Gasifier. Gasification, Coal Feeder System, Sulphur Extraction Plant, Crude Distillation Unit, Acid Plant Revamp and Crude Pumping. Further, he is also well-versed in HSE Leadership, Project and Programme Management, Project Coordination, Project Cost & Schedule Monitoring, Control & Analysis, Team Building, Relationship Management, Quality Management, Performance Reporting, Project Change Control, Commercial Awareness and Risk Management.

During his career life, Mr. Frampton held significant positions as the **Site Engineering Manager**, **Senior Project Manager**, **Process Engineering Manager**, **Project Engineering Manager**, **Construction Manager**, **Site Manager**, **Area Manager**, **Procurement Manager**, **Factory Manager**, **Technical Services Manager**, **Senior Project Engineer**, **Process Engineer**, **Project Engineer**, **Assistant Project Manager**, **Handover Coordinator** and **Engineering Coordinator** from various international companies such as the **Fluor Daniel**, **KBR** South Africa, **ESKOM**, MEGAWATT PARK, CHEMEPIC, PDPS, CAKASA, **Worley Parsons**, Lurgi South Africa, **Sasol**, **Foster Wheeler**, **Bosch & Associates**, **BCG** Engineering Contractors, Fina Refinery, Sapref Refinery, Secunda Engine Refinery just to name a few.

Mr. Frampton has a **Bachelor's degree** in **Industrial Chemistry** from **The City University** in **London**. Further, he is a **Certified Instructor/Trainer**, a **Certified Internal Verifier/Trainer/Assessor** by the **Institute of Leadership & Management** (**ILM**) and has delivered numerous trainings, courses, workshops, conferences and seminars internationally.







Course Program

The following program is planned for this course. However, the course instructor(s) may modify this program before or during the course for technical reasons with no prior notice to participants. Nevertheless, the course objectives will always be met:

Day 1

Duyi	
0730 – 0800	Registration & Coffee
0800 - 0815	Welcome & Introduction
0815 - 0830	PRE-TEST
0830 - 0930	Oil Production, Recovery, Dehydration & Desalting
0930 - 0945	Break
0945 - 1130	General Description & Installation of a Tank Farm
1130 – 1300	Types of Tank
1300 - 1315	Break
1315 – 1420	General Operation of a Tank Farm
1420 - 1430	Recap
1430	Lunch & End of Day One

Day 2

Day Z	
0730 - 0930	Gas Freeing of Tanks & Vessels
0930 - 0945	Break
0945 - 1045	Methods of Gauging Tanks
1045 - 1300	Crude Oil Processing
1300 - 1315	Break
1315 – 1345	LPG Refrigeration, Handling & Bulk Storage
	Terminal Custody Transfer
1345 - 1420	Tank Calibration & Strapping • Tank Gauging Technique • Pulse Radar
	& Continuous Wave Radar • Temperature Compensation
1420 - 1430	Recap
1430	Lunch & End of Day Two

Day 3

Bayo	
	Leak Detection System
0730 - 0900	Finding the Correct System • Reliability • Sensitivity • Leak
	Localisation • Pipeline Observer • Leakage Classifier
0900 - 0915	Break
	Monitoring & Controlling Production Losses
0915 - 1100	Types of Leakes • Fatigue Crack • Stress Corrosion Cracking • Surged
	Induced Vibration • Meter Performance
1100 – 1230	Marine Terminal & SPM Operations
1230 - 1245	Break
1245 - 1345	Product Specifications
1345 – 1420	Blending
1420 - 1430	Recap
1430	Lunch & End of Day Three







Day 4

Duyt	
0730 - 0815	Tank Mixing
0815 - 0900	Meters & Meter Proving
0900 - 0915	Break
0915 – 1100	Cleaning of Crude Oil & Leaded Gasoline Tanks
1100 – 1230	Static Electricity
1230 - 1245	Break
1245 – 1420	Oil Spill Emergencies
1420 - 1430	Recap
1430	Lunch & End of Day Four
1430	Lunch & End of Day Four

Day 5

Day 5	
0730 - 0900	Gas Transmission Lines: Operation & Cathodic Protection
0900 - 0915	Break
0915 – 1100	Pigging of Crude & Gas Pipelines
1100 – 1230	Ship Loading
1230 – 1245	Break
1245 - 1315	Quality Assurance, Control & Work Permit System
1315 - 1345	The Ship Shore InterfaceSupervision & Control • Communications • Discussion Prior to CargoTransfer • Ship-Shore Check List • Fire Fighting
1345 - 1400	Course Conclusion
1400 – 1415	POST-TEST
1415 – 1430	Presentation of Course Certificates
1430	Lunch & End of Course







Γ

Simulators (Hands-on Practical Sessions)

Practical sessions will be organized during the course for delegates to practice the theory learnt. Delegates will be provided with an opportunity to carryout various exercises using our state-of-the-art simulators "Gas Ultrasonic Meter Sizing Tool", "Liquid Turbine Meter and Control Valve Sizing Tool", "Liquid Ultrasonic Meter Sizing Tool", "Orifice Flow Calculator" and "ASPEN HYSYS" simulator.

le Product Literature Help	File Product Literature Print Help	
Process Spacifications Propert Minimum Maximum Froject Minimum Maximum	Turbine Meter Selection	Valve Selection
Title/Tag. Unit System US Customary Minimum Maximum Gas Flow Velocity (ft/s) 3 80	Process Conditions Fluid	Specific Gravity / Density Viscosity
Composition Gas Composition Amarillo	Project Title / Tag Fluid List Gasoline	0.72 Specific Gravity 1.1 Centistoke
Base Conditions Pressure O psi	,	
Temperature 60 DegF C Absolute 14.73 psi V	Minimum Operating Maxim	
Process Flow Conditions	Flow Rate 200 400	600 Gallons Per Minute
If Max Flowrate has not been provided, set Max rate same as Operating flowrate and use Operating P and T. If Min Flowrate has not been provided, default to 10% of Max/Operating flowrate and use Max/Operating P and T.	Temperature 20 60	100 F F C C
Minimum Operating Maximum Units Flowrate 75.000.000 150.000.000 SCF per day	Pressure 60	100 PSI 💌
Temperature 50 120 120 DegF 💌		
Pressure 500 1100 1100 psi 💌	Meter Selection	
Max/Min Flow Conditions	Turbine C Series 1200	
Maximum Noko occurs at Min Pressue Maximum Noko occurs at Mini Pressue Minimum Noko occurs at Mini Pressue Minimum Flow occurs at Maximum Provide contains Minimum Flow occurs at Maximum Provide Contains Minimum Flow occurs at Maximum Provide Contains Minimum Provide Con	Meter C Series 1500	
Minimum Flow occurs at Max Pressure Vinn Temperature And temperature values at the highest and lowest flows. Please select temperature and pressure at flows. Please select temperature and pressure at flows.		
Flowrate SCFD Pressure (psi) Temperature (DegF)		
Max Flow Condition 150,000,000 500 120 Operating Flow Condition 150,000,000 1100 120		
Min Flow Condition 75,000,000 1100 50	Select a Series 1200 or Series 1500 Turbine Meter.	
Book Next Exit	L	
<u>Tool Software</u>	<u>Control Val</u> Sof	tware
Daniel Liquid Ultrasonic Sizing Tool (4-Path)		
Daniel Liquid Ultrasonic Sizing Tool (4-Path)	Daniel Orifice Flow Calculator File About	tware
Damiel Liquid Ultrasonic Sizing Tool (4-Path)	Daniel Orifice Flow Calculator File About Measu	tware
Daniel Liquid Ultrasonic Sizing Tool (4-Path)	Sof Daniel Orifice Flow Calculator File About Specific Gravity	tware ement Onfice
Damiel Liquid Ultrasonic Sizing Tool (4-Path) X Product Uterature Report Help Process Candions Process Candions Flad Project Tile / Tag Plad List Project Tile / Tag Plad List Minimum Operating Maximum Units	Sof	tware ement Orifice
Daniel Liquid Ultrasonic Sizing Tool (4-Path) Prodest Carditors Process Conditors Plade Specific Gravity / Density Project Tale / Tag Plad Lia Genotore 11 Certificke •	Sof	ement Orifice ed ((from density)
Damiel Liquid Ultrasonic Sizing Tool (4-Path) Prodext Literature Report Help Process Conditions Process Conditions Project Title / Tag Project Title / Tag Project Title / Tag Operating Maximum Units	Sof	ement Diffice ed (from densty) 8 User Entered
Damiel Liquid Ultrasonic Sizing Tool (4-Path) Product Literature Report Help Procest Conditiona Project Tile / Tag Piuld Lite Bestone Proget Tile / Tag Piuld Lite Piuld Lite Bestone Proget Tile / Tag Piuld Lite Piuld Lite Bestone Proget Tile / Tag Piuld Lite Piuld Li	Sof	ement Diffice ed (tron denaty) Base Super Entered
Daniel Liquid Ultrasonic Stizing Tool (4-Path) Image: Conditions Product Literature : Report Help Product Table / Tag Fluid Literature : Specific Gravity / Density Viscosity Project Table / Tag Fluid Literature : Specific Gravity / Density Viscosity Flow Rate 200 Operating Maximum Flow Rate 200 600 1000 Flow Rev: Image: Per Hour Pressure 60 1000 IsPa Image: Per Hour	Sof Daniel Orifice Flow Calculator File About Specific Gravity Specific Gravity Constant Density Constant Density Constant Density Constant Density Constant Density Constant Density Constant Density Constant Density Constant Density Constant Density Constant Density Constant Density Constant Density Constant Density Constant Density Constant Constant Density Constant Constan	ement Orifice ed (trom denaty) Base (trom denaty) Base Specific Gravity © Horn ASME Table b/cubic foot
Daniel Liquid Ultrasonic Sizing Tool (4-Path) Image: Conditions Product Denature Report Help Product Table / Tag Fluid Specific Gravity / Denity Viscosity Product Table / Tag Fluid Specific Gravity / Denity Viscosity Flow Rate 200 Operating Maximum Units Flow Rate 200 600 100 1/Pa Pressure 60 100 1/Pa Image: Specific Gravity / Denity	Sof Daniel Orifice Flow Calculator File About Specific Gravity Density Density Density Pipe Pipe Nonimal 2 1 Inches Pipe D 2057	ement Orifice ed ((from density) Specific Gravity © From ASME Table Ib/cubic foot
Paniel Liquid Ultrasonic Sizing Tool (4-Path) X Product Ubrathure Report Heb Process Conditions Fluid Specific Girweby / Density Vaccesty Project Tale / Tag Fluid Lini Genotic Birweby Specific Girweby / Density Vaccesty Project Tale / Tag Fluid Lini Genotic Birweby Specific Girweby / Density Vaccesty Prov Rale 200 Genotic Birweby Units Per Hour Temperature Prov Rale 200 600 100 Fire Per Hour Pressure 60 100 IPa Image: Specific Director Birweby	Sof Deniel Orifice Flow Calculator File About Specific Gravity Denisty Denisty Denisty Pipe Nominal 2 Inches Pipe Pipe Nominal 2 Inches Pipe Denisty Deni	ement Orifice ed (from density) © Liver Extored © From ASME Table Sch 40, STD, Sch 405
Aniel Liquid Ultrasonic Sizing Tool (4-Path)	Sof Daniel Orifice Flow Calculator File About Specific Gravity Density Density Density Pipe Pipe Nonimal 2 1 Inches Pipe D 2057	ement Orifice ed (from densty) © User Entered © From ASME Table Sets 40 STD Sets 406
Daniel Liquid Ultrasonic Sizing Tool (4-Path) Image: Condition of the path of the pa	Soft	emert Orifice ed (from density) @ User Entered @ From ASME Table & Locabic foot @ From ASME Table & From ASME Table @ From ASME Table @ From ASME Table @ Steam
Daniel Liquid Ultrasonic Sizing Tool (4-Path) Image: Construct Construction of the part of t	Soft	ement Orifice ed ((from density) © User Entered © From ASME Table Eb/cubic foot © From ASME Table
Namiel Liquid Ultrasonic Szizing Tool (4-Parth) Image: Conditional Special Condi	Soft	ement Orifice ed (from density) © User Entered © From ASME Table Sch 40, STD, Sch 405 Per Minute Per Minute Air - Gas
Namiel Liquid Ultrasonic Sizing Tool (4-Parth) Image: Conditions Product Ulerature Report Help Project Tifle / Tag Fluid Specific Gravity / Density Viscosity Project Tifle / Tag Fluid Specific Gravity / Density Viscosity Project Tifle / Tag Fluid Specific Gravity / Density Viscosity Flow Rale 200 400 500 [Galoxitic meters] 1.1 Flow Rale 200 400 500 [Galoxitic meters] Per Hour Image: Temperature (Construction) Flow Rale 201 60 1000 1* C* *********************************	Soft	ement Orifice ed (from density) User Entered From ASME Table Locubic foot Form ASME Table Form
Namiel Liquid Ultrasonic Szizing Tool (4-Parth) Image: Conditional Special Condi	Soft	tware ement Orifice ed (from densty) © User Entered © From ASME Table © From ASME Table
Daniel Liquid Ultrasonic Sizing Tool (4-Parth) Image: Conditional Specific Banky / Density Image: Conditional Specific Banky / Density Viscosity Project Title / Tag Flaid Specific Banky / Density Viscosity Project Title / Tag Flaid Specific Banky / Density Viscosity Flow Rate 200 Gandard Gandard Intersection Flow Rate 200 400 Good Cubic Meters Per Hour Flow Rate 200 60 100 'F or 'C' Per Hour Image: Cubic Meters Image: Cubic Meters Per Hour Image: Cubic Meters Image: Cubic Meters <td>Soft</td> <td>tware ement Orifice ed (from densty) © User Entered © From ASME Table © From ASME Table</td>	Soft	tware ement Orifice ed (from densty) © User Entered © From ASME Table © From ASME Table
Daniel Liquid Ultrasonic Sizing Tool (4-Path) Image: Conditions Product Devalue Report Help Procest Conditions Plad Section Specific Gravity / Density Viscosity Protect Title / Tag Plad Life Specific Gravity / Density Viscosity Provert Title / Tag Plad Life Specific Gravity / Density Viscosity Provert Title / Tag Plad Life Specific Gravity / Density Viscosity Provert Title / Tag Plad Life Specific Gravity / Density Viscosity Provert Title / Tag Plad Life Specific Gravity / Density Viscosity Provert Title / Tag Plad Life Moximum Urals Provert Title / Tag Plad Life Operating Notice Provert Title / Tag Operating Moximum Urals Provert Title / Tag Operating Operating Plad Life Provert Title / Tag Operating Operating Plad Life Provert Title / Tag Operating Operating Total Provert Title / Tag Operating Operating Total Persure Gol Operating Total transdocer <t< td=""><td>Soft</td><td>tware ement Orifice ed (from densty) © User Entered © From ASME Table © From ASME Table</td></t<>	Soft	tware ement Orifice ed (from densty) © User Entered © From ASME Table © From ASME Table
Paniel Liquid Ultrasonic Sizing Tool (4-Path) Image: Conditions Product Mersature Report Help Process Conditions Plad Project Title / Tag Plad (1) Prover Title / Tag Plad (1) Plad (1) Plad (1) <	Soft	tware ement Orifice ed (from densty) © User Entered © From ASME Table © From ASME Table

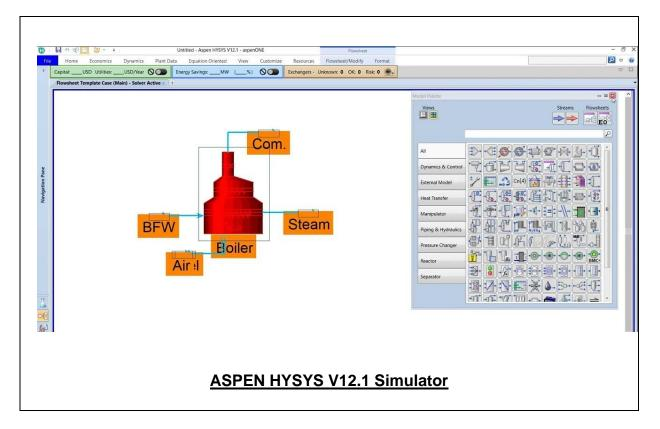


PE0010 - Page 9 of 10 PE0010-03-24|Rev.621|08 February 2024



٦





Course Coordinator

Kamel Ghanem, Tel: +971 2 30 91 714, Email: kamel@haward.org



