

COURSE OVERVIEW EE0313 Electrical Isolation Procedure Certification

Course Title

Electrical Isolation Procedure Certification

Course Reference

EE0313

Course Duration/Credits

Five days/3.0 CEUs/30 PDHs

Course Date/Venue

Oddisc Date/ Vellac		
Session(s)	Date	Venue
1	January 07-11, 2024	Club B Meeting Room, Ramada Plaza by Wyndham Istanbul City Center, Istanbul, Turkey
2	March 03-07, 2024	Boardroom 1, Elite Byblos Hotel Al Barsha, Sheikh Zayed Road, Dubai, UAE
3	June 10-14, 2024	Ajman Meeting Room, Grand Millennium Al Wahda Hotel, Abu Dhabi, UAE
4	September 08-12, 2024	Al Aziziya Hall, The Proud Hotel Al Khobar, Al Khobar, KSA

Course Description



This practical and highly-interactive course includes real-life case studies and exercises where participants will be engaged in a series of interactive small groups and class workshops.



Every year, people working on maintenance activities and construction sites suffer electric shock and burn injuries some of which, tragically, are fatal. Many of these accidents are a direct consequence of electricians not implementing safe isolation procedures. Experience shows that electricians are particularly at risk of death or serious injury from electric shock or burns if they fail to follow safe working procedures.



This course explains what needs to be done to make sure workers on site are not exposed to danger when working on or near live electrical systems and equipment. Its purpose is to provide practical guidance on the management of electrical safety, with particular emphasis on safe isolation procedures to be followed during construction and refurbishment projects, and during maintenance activities.





















This course is designed to provide participants with a detailed and an up-to-date overview electrical isolation procedure. It covers the basic concepts and definitions related to electrical safety; the electrical risk and mechanical risk related to disconnected electrical plant; the risk related to live electrical work not isolated; and the site health and safety management including health and safety interaction, personal protective equipment, disaster and fire management.

By the end of the course, participants will be able to carryout electrical isolation management that includes procedure for proving electrically dead and lockout methods; recognize the electrical effect on the human body; identify the isolation of specialised electrical installations; and energising after electrical isolation that includes safety checks, completion of installation, testing, inspection, earthing and removal of lock out mechanisms.

Course Objectives

Upon the successful completion of this course, each participant will be able to:-

- Apply and gain a comprehensive knowledge in electrical isolation procedure
- Discuss the concepts related to electrical safety and recognize risk related to disconnected electrical plant including electrical and mechanical risk
- Identify risk related to live electrical work not isolated
- Recognize site health and safety management including health and safety interaction, personal protective equipment, disaster and fire management
- Determine electrical isolation management including procedure for proving electrically dead and physical means of isolation
- Explain the electrical effect on the human body
- Describe isolation of specialised electrical installations and discuss energise after electrical isolation including safety checks before energising and certifications

Who Should Attend

This course provides an overview of all significant aspects and considerations of electrical isolation procedure for electrical engineers and other technical staff who are involved in maintenance and installation of electrical equipment and systems.

Training Methodology

All our Courses are including Hands-on Practical Sessions using equipment, State-of-the-Art Simulators, Drawings, Case Studies, Videos and Exercises. The courses include the following training methodologies as a percentage of the total tuition hours:-

30% Lectures

20% Practical Workshops & Work Presentations

30% Hands-on Practical Exercises & Case Studies

Simulators (Hardware & Software) & Videos 20%

In an unlikely event, the course instructor may modify the above training methodology before or during the course for technical reasons.




















Course Certificate(s)

Internationally recognized Wall Competency Certificates and Plastic Wallet Card Certificates will be issued to participants who completed a minimum of 80% of the total tuition hours and successfully passed the exam at the end of the course. Certificates are valid for 5 years.

Sample of Certificates

The following are samples of the certificates that will be awarded to course participants:-






























(2) Official Transcript of Records will be provided to the successful delegates with the equivalent number of ANSI/IACET accredited Continuing Education Units (CEUs) earned during the course.



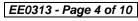






















Certificate Accreditations

Certificates are accredited by the following international accreditation organizations:-



The International Accreditors for Continuing Education and Training (IACET - USA)

Haward Technology is an Authorized Training Provider by the International Accreditors for Continuing Education and Training (IACET), 2201 Cooperative Way, Suite 600, Herndon, VA 20171, USA. In obtaining this authority, Haward Technology has demonstrated that it complies with the ANSI/IACET 2018-1 Standard which is widely recognized as the standard of good practice internationally. As a result of our Authorized Provider membership status, Haward Technology is authorized to offer IACET CEUs for its programs that qualify under the ANSI/IACET 2018-1 Standard.

Haward Technology's courses meet the professional certification and continuing education requirements for participants seeking Continuing Education Units (CEUs) in accordance with the rules & regulations of the International Accreditors for Continuing Education & Training (IACET). IACET is an international authority that evaluates programs according to strict, research-based criteria and guidelines. The CEU is an internationally accepted uniform unit of measurement in qualified courses of continuing education.

Haward Technology Middle East will award 3.0 CEUs (Continuing Education Units) or 30 PDHs (Professional Development Hours) for participants who completed the total tuition hours of this program. One CEU is equivalent to ten Professional Development Hours (PDHs) or ten contact hours of the participation in and completion of Haward Technology programs. A permanent record of a participant's involvement and awarding of CEU will be maintained by Haward Technology. Haward Technology will provide a copy of the participant's CEU and PDH Transcript of Records upon request.



British Accreditation Council (BAC)

Haward Technology is accredited by the British Accreditation Council for Independent Further and Higher Education as an International Centre. BAC is the British accrediting body responsible for setting standards within independent further and higher education sector in the UK and overseas. As a BAC-accredited international centre, Haward Technology meets all of the international higher education criteria and standards set by BAC.

Accommodation

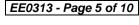
Accommodation is not included in the course fees. However, any accommodation required can be arranged at the time of booking.

















Course Instructor(s)

This course will be conducted by the following instructor(s). However, we have the right to change the course instructor(s) prior to the course date and inform participants accordingly:



Dr. Alaa Abdel Kerim, PhD, MSc, BSc, is a Senior Electrical & Instrumentation Engineer with over 35 years of extensive experience in the Power & Water Utilities and Other Energy Sectors. He specializes in Electrical Safety, HV Cable Design, Cable Splicing & Termination, Cable Jointing Techniques, High Voltage Electrical Safety, Electrical Drawing & Schematics, Electrical Power, Electrical Wiring, Machines, Transformers, Motors, Power Stations, Substation Site Inspection, HV/MV Cable Splicing, High

Voltage Circuit Breaker Inspection & Repair, LV/MV/HV Circuit Breakers & Switchgear, Cable & Over Head Power Line, High Voltage Power System Safe Operation, High Voltage Safety, High Voltage Transformers, HV Switch Gear Maintenance, Power System Blackouts, High Voltage Electrical Safety, Protection Process Control & Instrumentation, Industrial UPS Systems, Safe Operation of High Voltage & Low Voltage Power Systems, Fundamentals of Electricity, Electrical Standards, Practical High Voltage Safety Operating Procedures, Modern Power System Protective Relaying, Electrical & Control System Testing, Design, Commissioning, Operation and Maintenance of Switchgears, Transformers, Substations, Medium & High Voltage Equipment and Circuit Breakers, Electrical Motors & Variable Speed Drives, Power System Equipment, Distribution Network System, Electric Distribution System Equipment, Practical Troubleshooting of Electrical Equipment & Control Circuits, Electrical & Control System Testing & Commissioning, LV/MV/HV Circuit Breakers Inspection & Electrical Power **Substation** Maintenance, Power Stations. Maintenance. Uninterruptible Power Systems (UPS), Battery Chargers and AC & DC Transmission, DCS, PLC, SCADA, Siemens SIMATIC S7 Maintenance & Configuration, Siemens Simatic S7 PLC, Siemens WINCC, Siemens SIMATIC & WinCC, Siemens, PLC Simatic S7-400/S7-300/S7-200, HMI, Automation System, Process Control & Instrumentation, Hydrocarbon, Level & Flow Measurements. Analytical Instrumentation, Find Control Elements, Control Loop Operation, Data Acquisition & Transmission, Electronics Technology, Power Systems Control, Power Systems Security, Power Transmissions, Power Generation, Electrical Substations and MV/LV Electrical System.

During his career life, Dr. Alaa has been practically and academically involved in different Power System and Instrumentation international companies and Universities as a Senior Professor & Consultant, Instrumentation Engineer and Electrical Engineer. His recent practical applications experience includes the design, supply, installation, operation of full DCS, SCADA, PLC, HMI Automation System for Sumid Line Petroleum, Siemens USA, AREVA USA to name a few. His experience also includes electrical coordination, protection level adjustments and electrical testing.

Dr. Alaa has a **PhD** degree in **Electrical Engineering** from the **Technical University of Gdansk**, **Poland** and has **Master's** and **Bachelor's** degrees in **Electrical Machine & Power Engineering** from **Cairo University** and **Helwan University**, respectively. Further, he is a **Certified Instructor/Trainer** and delivered numerous trainings and workshops worldwide.



















Course Fee

Istanbul	US\$ 6,000 per Delegate + VAT . This rate includes Participants Pack (Folder, Manual, Hand-outs, etc.), buffet lunch, coffee/tea on arrival, morning & afternoon of each day.
Dubai	US\$ 5,500 per Delegate + VAT . This rate includes H-STK [®] (Haward Smart Training Kit), buffet lunch, coffee/tea on arrival, morning & afternoon of each day.
Abu Dhabi	US\$ 5,500 per Delegate + VAT . This rate includes H-STK® (Haward Smart Training Kit), buffet lunch, coffee/tea on arrival, morning & afternoon of each day
Al Khobar	US\$ 5,500 per Delegate + VAT . This rate includes H-STK® (Haward Smart Training Kit), buffet lunch, coffee/tea on arrival, morning & afternoon of each day.

Course Program

The following program is planned for this course. However, the course instructor(s) may modify this program before or during the course for technical reasons with no prior notice to participants. Nevertheless, the course objectives will always be met:

Day 1

Day 1	
0730 - 0800	Registration & Coffee
0800 - 0815	Welcome & Introduction
0815 - 0830	PRE-TEST
	Introduction
0830 - 0930	The Need for Isolation Procedures • Risk Involved in Incorrect Isolation •
	Interaction of Isolation Procedures on Other Related Operations
0930 - 0945	Break
	Basic Concepts & Definitions Related to Electrical Safety
	Electrical Current • Electrical Protection Against Shock • Earthing •
0945 - 1100	Equipotential Bonding • Earth Leakage Devices • Isolating Supply •
	Insulating Monitors • Induction • Capacitors • Switchgear for Isolation •
	Neutral Conductors
	Risk Related to Disconnected Electrical Plant
	Electrical Risk (Static Electricity • Induction from Network Reticulation •
1100 - 1230	Capacitances Build Up and Discharge of Equipment and Reticulation • Impact
	on Operational Activities due to Plant Isolation • Shared Circuits that Cannot
	be Isolated)
1230 – 1245	Break
	Risk Related to Disconnected Electrical Plant (cont'd)
1245 1420	Mechanical Risk (Pressurised Systems ● Instrumentation Reliability ● Pressure
1245 – 1420	Relieving • Safety Valves • Mechanical Engineering Assistance • Permit to
	Work-declare Safe by Others)
1420 – 1430	Recap
	Using this Course Overview, the Instructor(s) will Brief Participants about the
	Topics that were Discussed Today and Advise Them of the Topics to be
	Discussed Tomorrow
1430	Lunch & End of Day One





















Dav 2

Day Z	
0730 - 0930	Risk Related to Live Electrical Work Not Isolated Unable to Isolated Plant-live Work ● Electrical Live Permit-to-Work ● Health and Safety Procedures ● Equipotential Electrical Work ● Automatic Start Up Plant-generators and other Source Of Energy
0930 - 0945	Break
0945 – 1100	Risk Related to Live Electrical Work Not Isolated (cont'd) Equipotential Electrical Work ● Automatic Start Up Plant-generators and Other Source of Energy
1100 – 1230	Site Health and Safety Management Health and Safety Interaction: Safe Systems of Work ● Methods Stamen on Procedures ● Risk Assessment ● Planning Procedures ● Written Authorisation ● Induction Training
1230 - 1245	Break
1245 – 1420	Site Health & Safety Management (cont'd) Personal Protective Equipment: Equipment for Protection Against Thermal Burns • Protection Against Electrocution • Protection Against Arch Flash Burns
1420 – 1430	Recap Using this Course Overview, the Instructor(s) will Brief Participants about the Topics that were Discussed Today and Advise Them of the Topics to be Discussed Tomorrow
1430	Lunch & End of Day Two
1420 – 1430	Personal Protective Equipment: Equipment for Protection Against Them Burns • Protection Against Electrocution • Protection Against Arch Flaturns Recap Using this Course Overview, the Instructor(s) will Brief Participants about a Topics that were Discussed Today and Advise Them of the Topics to Discussed Tomorrow

Day 3

Day 3	
	Site Health & Safety Management (cont'd)
0730 - 0930	Disaster and Fire Management: Availability of Fire Fighting Equipment •
	Interaction and Authority with Plant Disaster Management • First Aid •
	Evacuation during Isolation of Plant • Interference of Isolated Circuits on Fire
	Evacuation and Control
0930 - 0945	Break
	Site Health & Safety Management (cont'd)
0945 - 1100	Disaster and Fire Management (cont'd): First Aid • Evacuation during
0943 - 1100	Isolation of Plant • Interference of Isolated Circuits on Fire Evacuation and
	Control)
	Electrical Isolation Management
1100 - 1230	Procedure for Proving Electrically Dead: Electrical Schematic and other
	Diagrams-Reliability
1230 – 1245	Break
	Electrical Isolation Management (cont'd)
1245 - 1420	Procedure for Proving Electrically Dead (cont'd): Testing Equipment •
	Isolating Capability ● Training ● Competency of Staff
1420 – 1430	Recap
	<i>Using this Course Overview, the Instructor(s) will Brief Participants about the</i>
	Topics that were Discussed Today and Advise Them of the Topics to be
	Discussed Tomorrow
1430	Lunch & End of Day Three



















Day 4

Day 4	
0730 – 0930	Electrical Isolation Management (cont'd)
	Physical Means of Isolation: Main Switch-disconnector • Single and Multiphase Risks • Individual Circuits Isolation Protected by Circuit Breakers
	● Individual Circuits Isolation Protected by Fuses ● Lock Out Methods
0930 - 0945	Break
	Electrical Isolation Management (cont'd)
0945 – 1100	Physical Means of Isolation (cont'd): Administrative Procedures • Signs and
0943 - 1100	Notices • Pictograms • Correct Point of Isolation • Electrical TT System
	Phases Safety
	Electrical Effect on the Human Body
	The Human Body Neurological System • Cardiac Interaction • Cardiac Arrest
1100 - 1230	• Heartatrial Fibrillation - Cardiac Arrhythmia • Human Skin and Internal
	Resistance • Electric Thermal Burns • Electrical Arch Flash Burns • Electrical
	Shock Effect • Energy and Time Exposure to Electrical Current
1230 - 1245	Break
	Electrical Effect on the Human Body (cont'd)
1245 - 1420	Electric Thermal Burns • Electrical Arch Flash Burns • Electrical Shock Effect
	• Energy and Time Exposure to Electrical Current
1420 – 1430	Recap
	Using this Course Overview, the Instructor(s) will Brief Participants about the
	Topics that were Discussed Today and Advise Them of the Topics to be
	Discussed Tomorrow
1430	Lunch & End of Day Four

Day 5


Day 3		
	Isolation of Specialised Electrical Installations	
0730 - 0930	Petrochemical Environments • Explosive Gas Build Up in Non-Electrical Parts	
	• Ventilation • Indirect Plant Effect on Work Environment • Isolation While	
	the Work Is in Progress • Effect on Intrinsically Safe Circuits	
0930 - 0945	Break	
	Energise After Electrical Isolation	
	Safety Checks Before Energising: Pre Checks • Completion of Installation •	
	Testing • Visual Inspections • Earthing • Downstream Effect on other Plant,	
0945 - 1100	Equipment and Operations • Removal of Lock Out Mechanisms •	
	Communication and Authorisation to Energise • Warning Signs • Security	
	and Access Control • Authorise Staff and Contractors on Site • Other Trade	
	Activities	
	Energise After Electrical Isolation (cont'd)	
1100 – 1230	Safety Checks Before Energising (cont'd): Removal of Lock Out Mechanisms	
	Communication and Authorisation to Energise • Warning Signs • Security	
	and Access Control • Authorise Staff and Contractors on Site • Other Trade	
	Activities	
1230 - 1245	Break	

















1245 – 1300	Energise After Electrical Isolation (cont'd) Certifications of Normal Circuits • Certification of Explosive Protective Circuits
1300 – 1315	Course Conclusion Using this Course Overview, the Instructor(s) will Brief Participants about the Course Topics that were Covered During the Course
1315 - 1415	COMPETENCY EXAM
1415 - 1430	Presentation of Course Certificates
1430	Lunch & End of Course

<u>Practical Sessions</u>
This practical and highly-interactive course includes real-life case studies and exercises:-



<u>Course Coordinator</u>
Kamel Ghanem, Tel: +971 2 30 91 714, Email: <u>kamel@haward.org</u>











