

COURSE OVERVIEW PE0274-4D Process Design & Engineering including Piping Control Loops and Heat Exchangers

Course Title

Process Design & Engineering including Piping Control Loops and Heat Exchangers

Course Date/Venue

February 12-15, 2024/The Al Noor Al Ain 2 Meeting room, The H Hotel, Dubai, UAE

Course Reference

PE0274-4D

Course Duration/Credits

Four days/2.4 CEUs/24 PDHs

Course Description



This practical and highly-interactive course includes various practical sessions and exercises. Theory learnt will be applied using our state-of-the-art simulators.

This course is designed to provide participants with a detailed and up-to-date overview of Process Design and Engineering including Piping Control Loops and Heat Exchangers. It covers the safety features in process design and piping and the basic instrumentation diagrams (P&ID); principles of process control and regulatory and safety standards; the role of piping in process plants and the criteria for selecting piping materials based on process requirements; the piping layout and design considerations and piping stress analysis; the piping standards and codes and the principles of control loop design; and the types of control loops in process engineering.





During this interactive course, participants will learn the selection and sizing of control valves; the instrumentation and control elements; the sensors, transmitters. controllers and actuators: techniques and best practices of control loop tuning; the types, thermodynamic principles and design considerations of heat exchangers; the heat exchanger performance and optimization; the standards and codes for heat exchanger design; monitoring planning, executing and desian environmental projects; and integrating considerations into process design.





















Course Objectives

Upon the successful completion of this course, each participant will be able to:-

- Apply and gain an in-depth knowledge on process design and engineering including piping control loops and heat exchangers
- Identify and integrate safety features in process design as well as read and interpret piping and instrumentation diagrams (P&ID)
- Discuss the basic principles of process control and regulatory and safety standards covering the OSHA, ANSI, etc.
- Discuss the role of piping in process plants and the criteria for selecting piping materials based on process requirements
- Illustrate piping layout and design considerations and piping stress analysis
- Discuss piping standards and codes and the principles of control loop design
- Identify the types of control loops in process engineering covering PID control, cascade control and others
- Recognize the key factors and considerations of selection and sizing of control valves and the instrumentation and control elements comprising of sensors, transmitters, controllers and actuators
- Implement techniques and best practices of control loop tuning and optimization and identify the types of heat exchangers covering of shell and tube, plate, finned tube, etc.
- Discuss the thermodynamic principles and design considerations of heat exchangers
- Maintain heat exchanger performance and optimization and discuss the standards and codes for heat exchanger design
- Explain the importance of normatives in process design and incorporate industry best practices for efficiency and safety
- Plan, execute and monitor design projects and integrate environmental considerations into process design

Exclusive Smart Training Kit - H-STK®



Participants of this course will receive the exclusive "Haward Smart Training Kit" (H-STK®). The H-STK® consists of a comprehensive set of technical content which includes electronic version of the course materials, sample video clips of the instructor's actual lectures & practical sessions during the course conveniently saved in a Tablet PC.

Who Should Attend

This course provides an overview of all significant aspects and considerations of process design and engineering including piping control loops and heat exchangers for project managers, chemical engineers, process engineers, mechanical engineers, instrumentation and control engineers, consulting engineers, professionals in the oil and gas industry, plant operators and technicians.

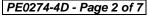






















Course Certificate(s)

Internationally recognized certificates will be issued to all participants of the course who completed a minimum of 80% of the total tuition hours.

Certificate Accreditations

Certificates are accredited by the following international accreditation organizations:-

ACCREDITED THE (IAC)

PROVIDER

The International Accreditors for Continuing Education and Training (IACET - USA)

Haward Technology is an Authorized Training Provider by the International Accreditors for Continuing Education and Training (IACET), 2201 Cooperative Way, Suite 600, Herndon, VA 20171, USA. In obtaining this authority, Haward Technology has demonstrated that it complies with the **ANSI/IACET 2018-1 Standard** which is widely recognized as the standard of good practice internationally. As a result of our Authorized Provider membership status, Haward Technology is authorized to offer IACET CEUs for its programs that qualify under the **ANSI/IACET 2018-1 Standard**.

Haward Technology's courses meet the professional certification and continuing education requirements for participants seeking **Continuing Education Units** (CEUs) in accordance with the rules & regulations of the International Accreditors for Continuing Education & Training (IACET). IACET is an international authority that evaluates programs according to strict, research-based criteria and guidelines. The CEU is an internationally accepted uniform unit of measurement in qualified courses of continuing education.

Haward Technology Middle East will award **2.4 CEUs** (Continuing Education Units) or **24 PDHs** (Professional Development Hours) for participants who completed the total tuition hours of this program. One CEU is equivalent to ten Professional Development Hours (PDHs) or ten contact hours of the participation in and completion of Haward Technology programs. A permanent record of a participant's involvement and awarding of CEU will be maintained by Haward Technology. Haward Technology will provide a copy of the participant's CEU and PDH Transcript of Records upon request.



British Accreditation Council (BAC)

Haward Technology is accredited by the **British Accreditation Council** for **Independent Further and Higher Education** as an **International Centre**. BAC is the British accrediting body responsible for setting standards within independent further and higher education sector in the UK and overseas. As a BAC-accredited international centre, Haward Technology meets all of the international higher education criteria and standards set by BAC.

Course Fee

US\$ 4,500 per Delegate + **VAT**. This rate includes H-STK® (Haward Smart Training Kit), buffet lunch, coffee/tea on arrival, morning & afternoon of each day























Course Instructor(s)

This course will be conducted by the following instructor(s). However, we have the right to change the course instructor(s) prior to the course date and inform participants accordingly:



Mr. Kyle Bester is a Senior Mechanical & Process Engineer with extensive years of practical experience within the Oil & Gas, Power & Water Utilities and other Energy sectors. His expertise includes Bearing & Bearing Failure Analysis, Centrifugal, Reciprocating & Screw Compressor, Gas Turbine Repair, Pump Installation & Operation, Compressors & Turbines Troubleshooting, Coupling, Gear Boxes, Bearings & Lubrication, Mechanical Seals, Bearings & Seals, Pressure Vessel Design & Analysis, Steam & Gas Turbine, High Pressure Boiler Operation, Compressors Operation &

Maintenance, Pipe Maintenance & Repair, Centrifugal & Positive Displacement Pump, Rotating Machinery, PD Compressor & Gas Engine Operation & Troubleshooting, Hydraulic Tools & Fitting, Mass & Material Balance, Water Distribution & Pump Station, Tank Farm & Tank Terminal, Process Piping Design, Stack & Noise Monitoring, HVAC & Refrigeration Systems, Condition Monitoring System, Maintenance Planning & Scheduling, Maintenance Shutdown & Turnaround, Maintenance Audit Best Practices, Maintenance & Reliability Management, Reliability, Availability & Maintainability (RAM), Root Cause Analysis, Reliability-Centered Maintenance (RCM), Reliability Engineering Analysis (RE), Root Cause Analysis (RCA), Asset Integrity Management (AIM), Reactive & Proactive Maintenance, Mechanical & Rotating Equipment Troubleshooting & Maintenance, Maintenance Management & Cost Control, Operation of the Hydrocarbon Process Equipment, Fired Heaters, Air Coolers, Heat Exchangers, Crude Desalter, Pressure Vessels & Valves, Flare, Blowdown & Pressure Relief Systems Operation, Separation Techniques, Bulk Liquid Storage Management & Tanks Cleaning, Ammonia Manufacturing & Process Troubleshooting, Process Equipment Design, Process Reactors and Chemical Engineering. Further, he is also well-versed in Water Reservoir, Water Tanks, Water Pumping Station, Water Distribution System, Water Network System, Water Pipes & Fittings, Water Hydraulic Modelling, Water Storage Reservoir, Reservoirs & Pumping Stations Design & Operation, Pumping Systems, Interconnecting Pipelines, Water Network Hydraulic Simulation Modelling, Water Supply Design, Water Balance Modelling, Water Distribution Network, Water Network System Analysis, Water Forecasts Demand, Water Pipelines Materials & Fittings, Water Network System Design, Pump Houses & Booster Pumping Stations, Potable Water Transmission, Water Distribution Network, Districts Meters Areas (DMAs), Water Supply & Desalination Plants Rehabilitation, Water Reservoirs & Pumping Stations, Water Network System Extension, Water Network System Replacement & Upgrade, Water Networks Optimization, Water Supply & Distribution Systems Efficiency & Effectiveness, Pipe Materials & Fittings, Service Reservoir Design & Operation, Pipes & Fittings, Water Network System Design & Operation, Supply Water Network Rehabilitation, Water Loss Reduction, Main Water System Construction, Main Water Line Construction, Transmission & Distribution Pipelines, Water Distribution Design & Modelling, Water Supply System, Oilfield Water Treatment, Best Practice in Sewage & Industrial Wastewater Treatment & Environmental Protection, Water Distribution Design & Modelling, Desilting, Treating & Handling Oily Water, Water Chemistry for Power Plant, Water Sector Orientation, Environmental Impact Assessment (EIA). He is currently the Part Owner & Manager of Extreme Water SA wherein he manages, redesigned and commissioned a water and wastewater treatment plants.

During his career life, Mr. Bester has gained his practical and field experience through his various significant positions and dedication as the **Project Manager**, **Asset Manager**, **Water Engineer**, **Maintenance Engineer**, **Mechanical Engineer**, **Process Engineer**, **Supervisor**, **Team Leader**, **Analyst**, **Process Technician**, **Landscape Designer** and **Senior Instructor/Trainer** for various international companies, infrastructures, water and wastewater treatment plants from New Zealand, UK, Samoa, Zimbabwe and South Africa, just to name a few.

Mr. Bester holds a **Diploma** in **Wastewater Treatment** and a **National Certificate** in **Wastewater** & **Water Treatment**. Further, he is a **Certified Instructor/Trainer**, an **Approved Chemical Handler** and has delivered numerous courses, trainings, conferences, seminars and workshops internationally.



















Training Methodology

All our Courses are including Hands-on Practical Sessions using equipment, State-of-the-Art Simulators, Drawings, Case Studies, Videos and Exercises. The courses include the following training methodologies as a percentage of the total tuition hours:-

30% Lectures

20% Practical Workshops & Work Presentations

30% Hands-on Practical Exercises & Case Studies

20% Simulators (Hardware & Software) & Videos

In an unlikely event, the course instructor may modify the above training methodology before or during the course for technical reasons.

Accommodation

Accommodation is not included in the course fees. However, any accommodation required can be arranged at the time of booking.

Course Program

The following program is planned for this course. However, the course instructor(s) may modify this program before or during the workshop for technical reasons with no prior notice to participants. Nevertheless, the course objectives will always be met:

Dav 1: Monday, 12th of February 2024

- u,	
0730 - 0800	Registration & Coffee
0800 - 0815	Welcome & Introduction
0815 - 0830	PRE-TEST
0830 - 0900	Fundamentals of Process Design : The Basics of Process Engineering & Design
0900 - 0930	Safety Elements in Process Design: Identifying & Integrating Safety Features in Process Design
0930 - 0945	Break
0945 - 1030	Piping & Instrumentation Diagrams (P&ID) : Reading & Interpreting P & IDs
1030 - 1130	Basic Principles of Process Control : Overview of Control Systems in Process Engineering
1130 – 1215	Regulatory & Safety Standards : Understanding OSHA, ANSI & other Relevant Standards
1215 – 1230	Break
1230 – 1300	Case Studies of Safety & Control Failures: Lessons Learned from Past Industrial Accidents
1300 - 1330	Piping Design Fundamentals : Understanding the Role of Piping in Process Plants
1330 - 1420	Materials of Construction for Piping: Criteria for Selecting Piping Materials Based on Process Requirements
1420 - 1430	Recap
1430	Lunch & End of Day One

Tuesday, 13th of February 2024 Dav 2:

0730 - 0830	Piping Layout & Design Considerations: Planning for Efficiency & Safety
0830 - 0930	Piping Stress Analysis: Basics & Importance in Design
0930 - 0945	Break
0945 - 1100	Piping Standards & Codes: ASME, API & others



















1100 - 1215	Principles of Control Loop Design : Understanding Feedback & Feedforward
	Control Loops
1215 - 1230	Break
1230 – 1330	Types of Control Loops in Process Engineering: PID Control, Cascade
	Control & others
1330 - 1420	Selection & Sizing of Control Valves: Key Factors & Considerations
1420 - 1430	Recap
1430	Lunch & End of Day Two

Dav 3: Wednesday, 14th of February 2024

Day 3.	Wednesday, 14 Offebruary 2024
0730 - 0830	Instrumentation & Control Elements : Sensors, Transmitters, Controllers &
	Actuators
0830 - 0930	Control Loop Tuning & Optimization: Techniques & Best Practices
0930 - 0945	Break
0945 - 1100	Hands-On Simulation: Design & Implementation of a Basic Control Loop
1100 - 1130	Types of Heat Exchangers : Shell & Tube, Plate, Finned Tube, etc.
1130 - 1215	Thermodynamic Principles of Heat Exchangers: Understanding Heat
	Transfer Mechanisms
1215 - 1230	Break
1230 - 1330	Design Considerations for Heat Exchangers : Material Selection, Sizing &
	Configuration
1330 – 1420	Heat Exchanger Performance & Optimization : Efficiency, Fouling &
	Maintenance
1420 - 1430	Recap
1430	Lunch & End of Day Three

Day 4. Thursday 15th of February 2024

Day 4:	Inursday, 15" of February 2024
0730 - 0830	Standards & Codes for Heat Exchanger Design: TEMA, ASME, etc.
0830 - 0930	Case Study Analysis: Reviewing Real-World Examples of Heat Exchanger
	Design & Challenges
0930 - 0945	Break
0945 - 1100	Overview of Design Normatives: Understanding the Importance of
	Normatives in Process Design
1100 - 1130	Best Practices in Process Design & Engineering: Incorporating Industry
	Best Practices for Efficiency & Safety
1130 - 1230	Project Management in Process Design: Planning, Execution &
	Monitoring of Design Projects
1230 – 1245	Break
1245 1215	Sustainability & Eco-Friendly Design: Integrating Environmental
1245 – 1315	Considerations into Process Design
1315 – 1330	Advanced Simulation & Modeling Tools : Utilizing Software for Design &
	Analysis
1330 - 1345	Final Project & Presentation: Participants Develop & Present a Process
	Design Incorporating Learned Concepts
1345 – 1400	Course Conclusion
	Using this Course Overview, the Instructor(s) will Brief Participants about
	Topics that were Covered During the Course
1400 – 1415	POST-TEST
1415 – 1430	Presentation of Course Certificates
1430	Lunch & End of Course













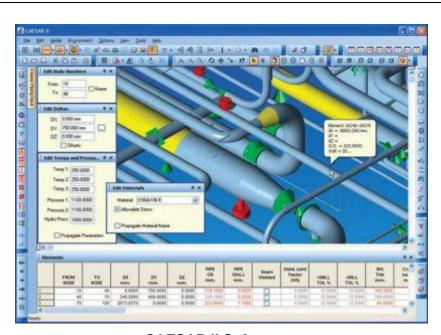




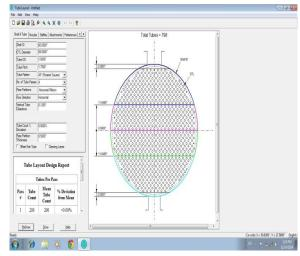


Simulator (Hands-on Practical Sessions)

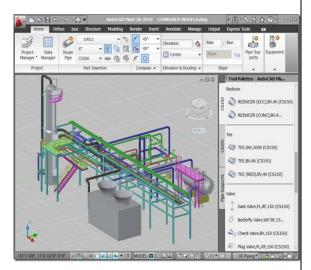
Practical sessions will be organized during the course for delegates to practice the theory learnt. Delegates will be provided with an opportunity to carryout various exercises using our state-of-the-art simulators "CAESAR II Software", "Heat Exchanger Tube Layout Simulator" and "Autocad Piping Software"



CAESAR II Software



Heat Exchanger Tube Layout Simulator



Autocad Piping Software

Course Coordinator

Kamel Ghanem, Tel: +971 2 30 91 714, Email: kamel@haward.org



















